


# **ACCENT** 2016



### NEW THINKING. NEW POSSIBILITIES.

Status quo is nothing more than a starting point for our research and development. Through new thinking we continue to uncover new territories in innovation, engineering and design. A vehicle is no longer simply a means of transportation; it is an extension of you. By questioning and not simply accepting convention, we continue to push the boundaries to provide new possibilities and experiences that go beyond your expectations.

This is the H-Factor.




### OUTSTANDING STYLE, SPACE AND FUEL EFFICIENCY

The Accent delivers space, style and safety, while still achieving exceptional fuel efficiency. Everything from the available 16-inch alloy wheels and vibrant colours like Vitamin C provide a modern look while still staying true to the Accent's fun-loving spirit. At Hyundai, we believe that purchasing a small car is no longer about compromise – this is what separates the 2016 Accent from the rest.



## AN ELEMENT

The dynamic lines and deep grooves of the 2016 Accent represent the very best of our Fluidic Sculpture design principles. Strong wheel arches and a distinctive hexagonal front grille create a sporty, sleek profile. Adding to the stylish design are available projection headlights with LED Daytime Running Lights and available 16-inch alloy wheels. Plus, its small exterior and maneuverability help make parking a breeze.





AVAILABLE FOG LIGHTS





# SMALL EXTERIOR:

Step into the 2016 Accent and you might never want to leave. Considering its exterior proportions, the interior may seem a little like magic. With so much space inside, it leaves you free to fill with all your necessities. Enjoy the available sunroof, tune into your favourite music with the standard iPod<sup>®</sup>/USB/auxiliary input jacks, and stay connected with friends and family through the available Bluetooth<sup>®</sup> hands-free phone system.








## ACTIVE AND PASSIVE

There are two types of safety: active and passive. The former works to prevent accidents, while the latter helps to protect the driver and passengers in the event of an accident. The 2016 Accent comes equipped with both types. Every Accent arrives standard with six airbags<sup>1</sup>, Vehicle Stability Management (VSM), Electronic Stability Control (ESC), Traction Control System (TCS)<sup>2</sup> and front active head restraints. For better accident avoidance, the 2016 Accent is equipped with standard 4-wheel disc brakes and an Anti-lock Braking System (ABS) with Electronic Brake-force Distribution (EBD) and Brake Assist (BA). When it comes to safety, the 2016 Accent is well prepared.



## EVERY LAST

One of the primary measures of a small car is its fuel consumption. With Gasoline Direct Injection (GDI) engine technology, the 2016 Accent is able to precisely control the injection of fuel and deliver an impressive 137 horsepower, 123 lb-ft of torque and 6.3L/100 km highway fuel economy^. We've also incorporated an offset crankshaft design, an electronic throttle control and an available 6-speed automatic transmission. It all adds up to great fuel efficiency.

## 2016 ACCENT FEATURES



#### **HEATED SEATS**

The 2016 Accent features heated front seats (standard on the GL, GLS and SE models) to help keep you warm on even the coldest Canadian winter day.



#### PROJECTION HEADLIGHTS WITH LED DAYTIME RUNNING LIGHTS

Available projection headlights with LED Daytime Running Lights provide added style to the 2016 Accent.



**POWER SUNROOF** Connect with the sun, sky and fresh air with an available power tilt-and-slide, one-touch glass sunroof.



#### **BLUETOOTH® HANDS-FREE PHONE SYSTEM**

Staying in touch means being able to talk to friends and family whenever you want to. With the available Bluetooth® hands-free functionality, you can make and receive phone calls hands-free through the stereo system, keeping calls safe and convenient.



#### **4-WHEEL DISC BRAKES**

Standard 4-wheel disc brakes provide an extra level of confidence with a larger friction surface and better cooling capabilities than regular drum-style brakes.

### (((SiriusXM)))

### USB/MP3/AUXILIARY

#### USB/MP3/AUXILIARY CONNECTIVITY AND AVAILABLE SIRIUSXM™ RADIO

An available 6-speaker, 172-watt audio system provides great sound. Standard USB auxiliary input jacks let you listen to your favourite music from your personal device, or tune into the available SiriusXM™ Satellite Radio with a 90-day complimentary subscription.



#### **SMART STORAGE**

Traveling with lots of stuff? Chances are the 2016 Accent has a spot for it. Take a seat inside and you'll find available features such as overhead sunglass storage, front map pockets with bottle holders, a storage tray, dual front cup holders, a sliding armrest storage console, and a front glove compartment – all to help keep you organized. For larger and longer items you need to store, the 2016 Accent also offers available 60/40 split-fold down rear seatback.



#### ACTIVE ECO SYSTEM

It's as simple as pushing a button. Standard on all models equipped with an automatic transmission, the Active ECO System modifies engine and transmission control for smarter accelerations to help improve fuel economy.



### AUTOMATIC TEMPERATURE CONTROL

The available automatic temperature control system provides ultimate comfort and convenience by maintaining the temperature selected by the driver or passenger. By monitoring temperature levels and controlling airflow, the cabin temperature stays exactly the way you want it, no effort required.



#### LED SIDE REPEATERS

The sleek design of the available LED side repeaters on the 2016 Accent increase signal visibility for added safety. Side-mirrors are body colour, power-adjustable and heated to defrost quickly in cold weather.



You will see that a number of our vehicles have received multiple awards from the most reputable third party organizations, so you can take their word when it comes to the quality, design and safety of our vehicles. This quality is equally matched by the quality of our warranty. We stand confidently behind our products to give you the ultimate peace of mind with a 5-year/100,000 km comprehensive limited warranty, one of the best-backed warranties in Canada. We also provide a 5-year/unlimited km Roadside Assistance Program<sup>††</sup> featuring flat tire changing, lockout service and more. Just one toll-free call away, 24 hours a day.

## THERE'S NO SUBSTITUTE FOR

#### EXTERIOR

#### WHEELS





#### **GREY CLOTH** 4-door L, GL and SE models.



**GREY PREMIUM CLOTH** 4-door GLS model.



**BLACK CLOTH** 5-door L, GL and SE models.



**BLACK PREMIUM CLOTH** 5-door GLS model.

Choice of interior colour depends upon exterior colour and/or model selection. Due to the print production process, the colours shown throughout this brochure may vary slightly from the actual hue. Textures may not be exactly as shown. Visit hyundaicanada.com or see your dealer for details.

#### **CARGO NET**

A custom-fit cargo net ensures everything you're transporting remains organized and in place by preventing items from sliding around.

#### MUD GUARD KIT

Custom-fit mud guards help keep the dirt and debris of everyday driving where it belongs.

#### **CARGO TRAY**

Add years to the interior of your Hyundai by protecting it from spills and messy loads with a durable, custom-fit cargo tray.

#### ACCESSORY FRAME

An accessory frame makes it quick and easy to attach hitch-mounted cargo equipment, such as bikes and ski racks. Frame not intended for towing.





#### SIDE VISORS

Complement your vehicle with a sleek and durable set of side visors that will help reduce glare while providing you with fresh air. Custom made for your vehicle using high quality reinforced tinted acrylic plastic, these visors will look good on your vehicle for years to come.



#### **ALL WEATHER FLOOR LINERS**

Protect the interior of your Hyundai with the most advanced floor protection available. These front floor liners feature raised edges to protect your carpet from dirt, rain, slush and snow. Designed to snap in using the factory carpet retention pins, these floor liners will protect your carpeting for years to come. Remove carpet mats prior to installation.



PLASTIC HOOD PROTECTOR

Help prevent dents and scratches caused by road and vehicle debris with an attractive plastic hood protector.



AIR CONDITIONING Stay cool all summer long with factory air conditioning.

ACCESSORIES

## SPECIFICATIONS

4-D00R / 5-D00R L	STANDARD EQUIPMENT INCLUDES:
1.6L GDI engine	Driver's seat armrest
6-speed manual transmission	Airbags <sup>1</sup> (6): Dual front, front seat-mounted side impact
14" steel wheels with full cover	and roof-mounted side curtain
4-wheel disc brakes	EcoShift® indicator (M/T only)
60/40 split rear seats (5-door model only	Electronic Stability Control (ESC) system with
AM/FM/CD/MP3 audio system	Traction Control System (TCS) <sup>2</sup> and Vehicle Stability Management (VSM)
iPod®/USB/Auxiliary input jacks	Front active head restraints
<b>o</b> , , ,	Boar shollor (b-door model only)
Anti-lock Braking System (ABS) with Electronic Brake-force Distribution (EBD) and Brake Assist (BA) Driver and front passenger vanity mirror Driver's seat height adjustment	Bear garnish (5-door model only)
	Sliding sun visor
Driver's seat neight aujustment	Trip computer
4-DOOR/5-DOOR GL	INCLUDES STANDARD L EQUIPMENT PLUS:
	ive ECO System Manual air conditioning
(4-door model only)	Power heated exterior mirrors
60/40 split rear seats	Power windows with driver's side auto up/down
AM/FM/SiriusXM <sup>™</sup> /CD/MP3 audio syste	m Steering wheel-mounted audio and cruise controls
Bluetooth® hands-free phone system with	voice recognition Sunglass holder
Cloth interior door trim	Telescopic steering wheel
Deluxe centre console with armrest	
Heated front seats	Optional: 6-speed automatic transmission with Active
Keyless entry with panic alarm	ECO System for 5-door model
4-DOOR / 5-DOOR SE	INCLUDES STANDARD GL EQUIPMENT PLUS:
16" alloy wheels	Power sliding sunroof
Fog lights	
4-DOOR / 5-DOOR GLS	INCLUDES STANDARD SE EQUIPMENT PLUS:
Automatic temperature control	Projection headlights with LED Daytime Running Lights
Auto light control	Side mirror-mounted turn signals
Matte chrome-coated interior door han parking brake button	Iles and Welcome and escort function headlight
Leather-wrapped steering wheel and g	ear shift knob Optional: 6-speed automatic transmission with Active ECO System for 5-door model

ENGINE DETAILSType1.6L (1,591cc) DOHC Inline 4-cylinder1.6L (1,591cc) DOHC Inline 4-cylinderEngine familyGammaGammaCam designD-CVVTD-CVVTValve train16-Valve16-ValveConfigurationTransverseTransverseBlock/head compositionAluminumAluminumHorsepower @ RPM137 @ 6,300137 @ 6,300Torque (lb-ft) @ RPM123 @ 4,850123 @ 4,850Bore and stroke (mm)77.0 x 85.4477.0 x 85.44Compression ratio (:1)11.0:111.0:1Fuel deliveryGasoline Direct Injection (GDI)Gasoline Direct Injection (GDI)Recommended fuelUnleadedUnleadedExhaustSingleSingleEmissions systemULEVULEVHood insulatorStandardELECTRICALELECTRICAL
Engine familyGammaGammaCam designD-CVVTD-CVVTValve train16-Valve16-ValveConfigurationTransverseTransverseBlock/head compositionAluminumAluminumHorsepower @ RPM137 @ 6,300137 @ 6,300Torque (lb-ft) @ RPM123 @ 4,850123 @ 4,850Bore and stroke (mm)77.0 x 85.4477.0 x 85.44Compression ratio (:1)11.0:111.0:1Fuel deliveryGasoline Direct Injection (GDI)Gasoline Direct Injection (GDI)Recommended fuelUnleadedUnleadedExhaustSingleSingleEmissions systemULEVULEVHood insulatorStandardStandard
Can designD-CVVTD-CVVTValve train16-Valve16-ValveConfigurationTransverseTransverseBlock/head compositionAluminumAluminumHorsepower @ RPM137 @ 6,300137 @ 6,300Torque (lb-ft) @ RPM123 @ 4,850123 @ 4,850Bore and stroke (mm)77.0 x 85.4477.0 x 85.44Compression ratio (:1)11.0:111.0:1Fuel deliveryGasoline Direct Injection (GDI)Gasoline Direct Injection (GDI)Recommended fuelUnleadedUnleadedExhaustSingleSingleEmissions systemULEVULEVHood insulatorStandardStandard
Valve train16-Valve16-ValveConfigurationTransverseTransverseBlock/head compositionAluminumAluminumHorsepower @ RPM137 @ 6,300137 @ 6,300Torque (lb-ft) @ RPM123 @ 4,850123 @ 4,850Bore and stroke (mm)77.0 x 85.4477.0 x 85.44Compression ratio (:1)11.0:111.0:1Fuel deliveryGasoline Direct Injection (GDI)Gasoline Direct Injection (GDI)Recommended fuelUnleadedUnleadedExhaustSingleSingleEmissions systemULEVULEVHood insulatorStandardStandard
ConfigurationTransverseTransverseBlock/head compositionAluminumAluminumHorsepower @ RPM137 @ 6,300137 @ 6,300Torque (lb-ft) @ RPM123 @ 4,850123 @ 4,850Bore and stroke (mm)77.0 x 85.4477.0 x 85.44Compression ratio (:1)11.0:111.0:1Fuel deliveryGasoline Direct Injection (GDI)Gasoline Direct Injection (GDI)Recommended fuelUnleadedUnleadedExhaustSingleSingleEmissions systemULEVULEVHood insulatorStandardStandard
Block/head compositionAluminumAluminumHorsepower @ RPM137 @ 6,300137 @ 6,300Torque (lb-ft) @ RPM123 @ 4,850123 @ 4,850Bore and stroke (mm)77.0 x 85.4477.0 x 85.44Compression ratio (:1)11.0:111.0:1Fuel deliveryGasoline Direct Injection (GDI)Gasoline Direct Injection (GDI)Recommended fuelUnleadedUnleadedExhaustSingleSingleEmissions systemULEVULEVHood insulatorStandardStandard
Horsepower @ RPM137 @ 6,300137 @ 6,300Torque (lb-ft) @ RPM123 @ 4,850123 @ 4,850Bore and stroke (mm)77.0 x 85.4477.0 x 85.44Compression ratio (:1)11.0:111.0:1Fuel deliveryGasoline Direct Injection (GDI)Gasoline Direct Injection (GDI)Recommended fuelUnleadedUnleadedExhaustSingleSingleEmissions systemULEVULEVHood insulatorStandardStandard
Torque (lb-ft) @ RPM123 @ 4,850123 @ 4,850Bore and stroke (mm)77.0 x 85.4477.0 x 85.44Compression ratio (:1)11.0:111.0:1Fuel deliveryGasoline Direct Injection (GDI)Gasoline Direct Injection (GDI)Recommended fuelUnleadedUnleadedExhaustSingleSingleEmissions systemULEVULEVHood insulatorStandardStandard
Bore and stroke (mm)77.0 x 85.4477.0 x 85.44Compression ratio (:1)11.0:111.0:1Fuel deliveryGasoline Direct Injection (GDI)Gasoline Direct Injection (GDI)Recommended fuelUnleadedUnleadedExhaustSingleSingleEmissions systemULEVULEVHood insulatorStandardStandard
Compression ratio (:1)11.0:111.0:1Fuel deliveryGasoline Direct Injection (GDI)Gasoline Direct Injection (GDI)Recommended fuelUnleadedUnleadedExhaustSingleSingleEmissions systemULEVULEVHood insulatorStandardStandard
Fuel deliveryGasoline Direct Injection (GDI)Gasoline Direct Injection (GDI)Recommended fuelUnleadedUnleadedExhaustSingleSingleEmissions systemULEVULEVHood insulatorStandardStandard
Recommended fuelUnleadedUnleadedExhaustSingleSingleEmissions systemULEVULEVHood insulatorStandardStandard
ExhaustSingleSingleEmissions systemULEVULEVHood insulatorStandardStandard
Emissions system     ULEV     ULEV       Hood insulator     Standard     Standard
Hood insulator Standard Standard
ELECTRICAL
Ignition system type Distributorless
Starter rating 0.9 kW
Battery rating 36 AH
Alternator rating 13.5 V 90 A
BRAKING
Type Anti-lock Braking System (ABS) with Electronic Brake-force Distribution (EBD)
Front 10.1" / disc
Parking brake Mechanical
STEERING
Type Rack and Pinion Motor Driven Power Steering (R-MDPS)
Overall ratio (:1) 14.9
Turns (lock to lock) 2.9
Turning diameter (m) 10.4
SUSPENSION
Front MacPherson strut with coil spring
BODY / CHASSIS
Type Unibody
Primary materials High tensile steel
Drag coefficient (cd) 0.28
WEIGHT
Curb weight MT / AT (kg) 1,125 / 1,155 – 1,180 1,129 – 1,155 / 1,159 – 1,195
Gross weight MT / AT (kg)         1,23 / 1,133 - 1,160         1,23 / 1,133 - 1,160           Gross weight MT / AT (kg)         1,600 / 1,600         1,610 / 1,610
VOLUME (L)
Passenger compartment 2,539 2,552
rassenger compartment2,5552,552Cargo-trunk389600
oargo a unix 505 000
Total 2 028 2 152
Total 2,928 3,152
CAPACITIES
CAPACITIES       Fuel tank (L)       43
CAPACITIES       Fuel tank (L)       43       FUEL ECONOMY (L/100KM)^ - 5 CYCLE TESTING METHOD
CAPACITIES           Fuel tank (L)         43           FUEL ECONOMY (L/100KM)^ – 5 CYCLE TESTING METHOD         City (MT / AT)           8.7 L/100 km / 8.9 L/100 km
CAPACITIES       Fuel tank (L)       43       FUEL ECONOMY (L/100KM)^ - 5 CYCLE TESTING METHOD

For more detailed specifications and information, please visit hyundaicanada.com, or visit your dealer today.

		_	GL	SE	GLS
PERFORMANCE					
Engine	1.6L (1,591cc) GDI DOHC Inline 4-cylinder	•	•	•	•
5	Hood insulator	•	٠	•	•
	Exhaust, single	•	•	•	•
Transmission	6-speed manual (4-door / 5-door)	•	-/•	-	-/•
	6-speed automatic with OD lockup torque converter, gate type,				
	electronic shift lock system (4-door / 5-door)	-	•/•	•	•/ a
EXTERIOR					
Wheels and tires	14" x 5.0J steel	•	•	-	-
	16" x 6.0J aluminum alloy	-	-	٠	٠
	P175/70TR14	٠	•	-	-
	P195/50HR16	-	-	• • • • •	٠
	Spare tire	•	٠	•	•
Exterior lighting	Headlights with escort function	-	-	-	٠
	Automatic headlights	-	-	-	٠
	Fog lights	-	-	٠	٠
	Projection headlights with LED Daytime Running Lights	-	-	-	•
	Centre High Mount Stop Lamp (CHMSL)	•	•	•	•
Outside mirrors	Power adjustable, heated	-	•	•	•
	Body colour	•	•	•	•
	Integrated turn signal indicators	-	-	-	•
Moldings and trim	Bumpers (front and rear), body colour	•	•	•	•
inolanigo ana ann	Grille, chrome accents	•	•	•	•
	Door handles, body colour	•	•	•	•
	Rear garnish, chrome (5-door only)	•	•	•	•
	Window belt moulding, black	•	•	•	•
	Rear spoiler, integrated (5-door only)	• • •	•		
Glass	Tinted glass	•	•	•	•
Wipers	Front windshield, variable intermittent	•	•	•	•
TT POID	Rear wiper with washer, 1-speed (5-door only)	•	•	•	•
Other	Sunroof, power glass tilt-and-slide, safety one-touch	-	-	•	•
INTERIOR					
Seating	Seating surfaces, cloth				
Sealing	Seating surfaces, premium cloth		•		•
	Front seats, 6-way adjustable driver seat with adjustable head restraint		-		•
	Front seats, 4-way adjustable front passenger seat with adjustable head restraint		•		
			•		•
	Front seats, driver's seat height adjuster (pump device)	•	•		•
	Front seats, passenger seatback pocket	•	•	•	•
	Front seats, heated seats	-	•	•	•
	Rear seats, 60/40 split-folding rear seatback with adjustable head restraints (3) (4-door / 5-door)	-/•	•	•	•
Multimedia	AM/FM/CD/MP3 audio system with four speakers	•	-	-	-
	172-watt AM/FM/SiriusXM™/CD/MP3 audio system with six speakers	-	•	•	•
	iPod®/USB and MP3 auxiliary input jacks	•	•	•	•
	Antenna, AM/FM micro antenna (roof-mounted)	•	-	-	-
	Antenna, integrated AM/FM/SiriusXM™ micro antenna (roof-mounted)	-	٠	•	٠
	Bluetooth® hands-free phone system with VR and steering-mounted audio controls	-	•	•	٠
Interior	Door trim, cloth inserts	-	•		٠
	Door handles, chrome	-	-	-	٠
	Sun visors with driver and passenger extensions	•	•	•	•

		_	GL	SE	S IS
INTERIOR (continu	led)				
HVAC	Air conditioning, A/C pre-wiring	•	-	-	_
	Air conditioning, manual climate control	-	•	•	
	Air conditioning, automatic temperature control	-	-	-	
Steering wheel Le	Leather-wrapped	-	-	-	
	Tilt	•	•	•	
	Telescopic	_	•	•	
	Audio controls	-	•	•	
	Cruise control	-	•	•	
	Bluetooth® controls with voice command	_	•	•	
Convenience	Trip computer (distance to empty, avg. fuel consumption, avg. vehicle speed, elapsed time)	•	•	•	•
	Cruise control (steering wheel-mounted)	-	•	•	
	Power windows, front	-	•	•	
	Power windows, rear	-	•	•	
	Power windows, driver's side auto up/down	_	•	•	
	Power door locks, 2-turn unlock, inside handle override	•	•	•	
	Remote keyless entry system with panic alert	_	•	•	,
	Front centre console (sliding armrest storage box)	-	•	•	,
	Sunglass holder	-	•	•	
	Cup holders, dual, front centre console	•	•	•	
	12-volt outlet, centre-stack mounted	•	•	•	,
	iPod®/USB/Auxiliary input jacks (below HVAC controls)	•	•	•	,
SAFETY					
Passenger	Airbags, driver and front passenger – advanced type	•	•	•	,
restraint system	Airbags, Occupant Classification System (OCS)	•	•	•	
,	Airbags, driver and front passenger side impact	•	•	•	
	Airbags, side air curtains (front and rear passengers)	•	•	•	
	Front seats, 3-point seatbelt	•	•	•	,
	Front seats, front adjustable shoulder belt height	•	•	•	,
	Front seats, front seatbelt pretensioners	•	•	•	
	Rear seats, 3-point seatbelt, all positions	•	•	•	,
	LATCH lower anchors and upper tether anchors for children	•	•	•	
	Child safety locks (rear)	•	•	•	
EXTERIOR DIMEN	SIONS (MM) ACCENT 4-DOOR ACCENT 5-DOO	R			
Wheelbase	2,570 2,570				
Overall length	4,370 4,115				
Overall width	1,700 1,700				
Overall height	1,450 1,450				
14" Tread width (fro					
16" Tread width (fro					
Vinimum ground cl					
INTERIOR DIMEN		R			
Head room (front/re					
Leg room (front/rea					
Hip room (front/rea					
Shoulder room (froi					

hyundaicanada.com/accent-sedan hyundaicanada.com/accent-5-door



<sup>Twe</sup>The Hyundai names, logos, product names, feature names, images and slogans are trademarks owned by Hyundai Auto Canada Corp. Specifications, features, illustrations, accessories, materials and equipment and all other information shown in this brochure are based on the latest information available at the time of publication. Although descriptions are believed to be correct, accuracy cannot be guaranteed. Hyundai Auto Canada Corp. reserves the right to make any changes or modifications at any time, without notice or obligation, including, without limitation, in colour, specifications, features, accuracy cannot be guaranteed. Hyundai Auto Canada Corp. reserves the optional equipment. All Hyundai warranties have no deductible. <sup>A</sup>Fuel economy figures are based on manufacturer testing and are used for comparison purposes only. Actual fuel efficiency may vary based on driving conditions and the addition of certain vehicle accessories. <sup>1</sup>Hyundai's Comprehensive Limited Warranty coverage covers most vehicle components against defects in workmanship under normal use and maintenance conditions. <sup>1</sup>Hyundai's 24-Hour Roadside Assistance Program is a limited service and does not cover certain costs or expenses. Roadside Assistance is not a warranty. <sup>1</sup>The Supplemental Restraint (Airbag) System (SRS) is designed to wort with the 3-point seatbelt system. The SRS deploys in certain frontal and/or side impact conditions where significant injury is likely. The SRS is not a substitute for seatbelts, which must still be worn at all times. Children under the age of 13 should be securely restrained in the rear seat. NEVER place a child seat in the front seat of a Hyundai vehicle. <sup>2</sup>Electronic Stability Control (ESC) and Traction Control System (TCS) are meant to enhance conscientious driving habits and are not a substitute for safe driving practices. ESC cannot control your vehicle's stability under all driving situations. No system, no matter how advanced, can overcome physics or correct poor driving. Speed, road conditions

