

GENESIS COUPE 2016



NEW THINKING. NEW POSSIBILITIES.

Status quo is nothing more than a starting point for our research and development. Through new thinking we continue to uncover new territories in innovation, engineering and design. A vehicle is no longer simply a means of transportation; it is an extension of you. By questioning and not simply accepting convention, we continue to push the boundaries to provide new possibilities and experiences that go beyond your expectations.

This is the H-Factor.




ENGINEERED TO PERFORM

The 2016 Genesis Coupe invigorates its class with aggressive, bold styling. But the real story is under the hood, where every Genesis Coupe comes equipped with a Gasoline Direct Injection V6 engine developing 348 horsepower and 295 lb-ft of torque*. With impressive rear-wheel drive dynamics and available features like high-performance Brembo® brakes, simply put, the Genesis Coupe is engineered to perform with confidence.



STYLE THAT MAKES A POWERFUL STATEMENT

Every line, every curve and every angle exudes a sense of power. Available HID headlights come together in a bold and striking fashion with an aggressive front fascia featuring defined hood lines and a blacked out front grille. The signature drop-beltline rear windows give the driver better over-the-shoulder visibility, while the strong character lines also act to emphasize the muscular wheel arches. Adding to the sporty style are cleanly-integrated dual exhaust outlets which produce a truly riveting sound.









OUTER BRAWN: INNER BEAUTY

The aggressive exterior styling of the 2016 Genesis Coupe is complemented by an upscale interior design featuring a variety of premium features and technologies. Vital information is available at a glance thanks to a full complement of readouts that include an electroluminescent instrument cluster and three centre stack-mounted gauge monitors with instant fuel consumption, oil temperature and torque readouts. The fully-adjustable front bucket seats are both supportive and comfortable on long drives. For even greater lateral support, the enthusiast-focused 3.8 R-Spec model features high-performance bucket seats with larger thigh and shoulder bolstering. A variety of comfort and convenience equipment includes everything from a thick leather-wrapped steering wheel with standard Bluetooth® controls, to an available 10-speaker 360-watt Infinity® audio system, rearview camera and rear parking assistance sensors.













POWER MEETS PERFORMANCE

Hyundai engineers have achieved a blood-pumping 348 horsepower* from the standard 3.8L Gasoline Direct Injection (GDI) V6 engine. For maximum driver involvement, the Genesis Coupe comes equipped with a standard 6-speed manual gearbox or an available 8-speed automatic transmission with a SHIFTRONIC® manual mode accessible at your fingertips through steering wheel-mounted shift paddles. A leather-wrapped gear shifter and available aluminum pedals put you in control of the exceptional rear wheel drive dynamics, delivering a 56:44 front-to-rear weight distribution for outstanding handling and balance.

EXHILARATING

Engineered to perform when you need it the most, the Genesis Coupe is equipped with an array of active and passive safety technologies. Standard features include an Anti-lock Braking System (ABS) with Electronic Brake-force Distribution (EBD) to maximize braking control and Electronic Stability Control (ESC) with Traction Control System (TCS)² to help keep you on your intended path in oversteer and understeer conditions. From the high-strength steel body and active front head restraints, to the six standard airbags¹ – front impact (2), front seat-mounted side impact (2), and front/rear side impact curtains (2) – the Genesis Coupe provides added peace of mind.



2016

GENESIS COUPE

FEATURES



STANDARD ALLOY WHEELS

The Genesis Coupe Premium arrives equipped with 18-inch aluminum alloys with a bold silver finish, while the Genesis Coupe R-Spec and GT models come standard with 19-inch aluminum alloys in a dark graphite finish (available 19-inch wheels shown).



10-SPEAKER INFINITY® PREMIUM AUDIO SYSTEM

If the standard 6-speaker audio system isn't powerful enough, we've got you covered. The available 360-watt Infinity® audio system with external amplifier and ten speakers, including a subwoofer, fills the Genesis Coupe with a clean, crisp sound.



8-SPEED AUTOMATIC TRANSMISSION WITH SHIFTRONIC®

Genesis Coupe Premium and GT models are available with an 8-speed automatic transmission featuring a paddle-shift SHIFTRONIC® manual mode and lock-up torque converter for improved highway fuel economy. A smooth shifting 6-speed manual gearbox is standard.



LIMITED SLIP DIFFERENTIAL

The available Torsen®-type Limited Slip Differential (LSD) is a performance and handling component designed to automatically shift torque, when required, to whichever drive wheel has the most traction.



348 HORSEPOWER V6 ENGINE

The 2016 Genesis Coupe is equipped with an all-aluminum 3.8L V6 engine using Gasoline Direct Injection (GDI) and Dual Continuously Variable Valve Timing (D-CVVT) to develop 348 horsepower and 295 lb-ft of torque*.



STANDARD 6-INCH TOUCH-SCREEN AND STEERING WHEEL-MOUNTED CONTROLS

A standard 6-inch colour touch-screen audio display lets you control music streaming from your smartphone, tune into SiriusXM™ radio with our 90-day complimentary subscription and talk to family and friends with the Bluetooth® hands-free phone system. Standard steering wheel-mounted audio and cruise controls provide even greater convenience.



AVAILABLE XENON HID HEADLIGHTS

Available Xenon HID headlights cast bright white light, enhancing contrast and visibility. With no physical filament to burn out, HID lights last longer than conventional lighting systems. Furthermore, a self-leveling ballast system maintains an optimal lighting position regardless of luggage and passenger weight distribution. LED Daytime Running Lights (DRL) are also available, giving you even more visual presence on the road.



R-SPEC PACKAGE

Performance enthusiasts will rejoice in the standard features and specs of the R-Spec model. Large Brembo® brakes provide confident stopping power, while 19-inch aluminum alloy wheels wear high-performance summer tires to deliver the full benefits of a Torsen®-type Limited Slip Differential. Sport bucket seats cradle with large side bolsters, and aluminum pedals add a race-inspired feel.



RACE-INSPIRED BRAKING

Both R-Spec and GT models come equipped with a Brembo® braking system for confidence-inspiring performance. Up front, monobloc 4-piston calipers grip 340 mm ventilated rotors. At the rear wheels, monobloc 2-piston calipers and 330 mm ventilated rotors provide extra stopping power. Found on some of the world's fastest performance cars, the available Brembo® braking system with red painted calipers proves to be the perfect match for the Genesis Coupe's powerful engine.



7-INCH TOUCH-SCREEN NAVIGATION SYSTEM

The available 7-inch touch-screen navigation system integrates a wide range of information into one easy-to-use interface. In addition to turn-by-turn navigation, use the touch-screen to adjust audio controls or to see caller and contact information displayed from your compatible cell phone via the standard Bluetooth® hands-free phone system. The system includes a rearview camera for added convenience when reversing.



5-YEAR/100,000 KM COMPREHENSIVE LIMITED WARRANTY[†]

5-YEAR/100,000 KM

POWERTRAIN WARRANTY

5-YEAR/100,000 KM

EMISSION WARRANTY


5-YEAR/UNLIMITED KM ROADSIDE ASSISTANCE

PROGRAM**

You will see that a number of our vehicles have received multiple awards from the most reputable third party organizations, so you can take their word when it comes to the quality, design and safety of our vehicles. This quality is equally matched by the quality of our warranty. We stand confidently behind our products to give you the ultimate peace of mind with a 5-year/100,000 km Comprehensive Limited Warranty†, one of the best-backed warranties in Canada. We also provide a 5-year/unlimited km Roadside Assistance Program†† featuring flat tire changing, lockout service and more. Just one toll-free call away, 24 hours a day.


PEACE OF MIND

EXTERIOR



CASABLANCA WHITE

COLOURS



CASPIAN BLACK



SANTIAGO SILVER







3.8 Premium 18-inch wheels

WHEELS

3.8 R-Spec and 3.8 GT 19-inch wheels



EMPIRE STATE GREY



IBIZA BLUE




TSUKUBA RED

INTERIOR



BLACK CLOTH BOLSTERS WITH LEATHER INSERTS AND RED STITCHING Standard on 3.8 R-Spec model.



BLACK LEATHER Standard on 3.8 Premium model. Available on 3.8 GT model (Santiago Silver, Empire State Grey and Ibiza Blue exterior colours only).



TAN LEATHER Available on 3.8 GT model (Casablanca White, Caspian Black and Tsukuba Red exterior colours only).

Choice of interior colour depends upon exterior colour and/or model selection. Due to the print production process, the colours shown throughout this brochure may vary slightly from the actual hue. Textures may not be exactly as shown. Visit hyundaicanada.com or see your dealer for details.

PLASTIC HOOD PROTECTOR

Help prevent dents and scratches caused by road and vehicle debris with an attractive plastic hood protector.



CARGO TRAY

Add years to the interior of your Hyundai by protecting it from spills and messy loads with a durable, custom-fit cargo tray.



BLOCK HEATER

Engineered for your Hyundai, a block heater will help ensure fast starts and reduce engine wear in extreme weather.



WHEEL LOCK NUTS

Help protect your valuable wheels and tires from theft with a set of Hyundai wheel lock nuts.





PREMIUM FITTED CAR COVER

Specifically designed for the Genesis Coupe, this premium fitted 4-layer Technalon car cover includes a soft bottom layer, two internal layers, and a strong top layer making it moisture resistant and breathable, while providing a dust and pollution barrier. Suitable for indoor and outdoor use and it includes the Genesis logo on the hood area.



CARGO NET

A custom-fit cargo net ensures everything you're transporting remains organized and in place by preventing items from sliding around.



PERFORMANCE AXLE-BACK EXHAUST (STAGGERED TIPS)

Tune the performance and sound of your Hyundai with this stainless steel high flow bolt on exhaust system.

Decreased back pressure and custom developmental tuning provides a deeper tone and increased performance. The system also features quad polished stainless steel staggered exhaust tips for that sleek look.



PREMIUM ALL WEATHER FLOOR LINERS

Premium all weather floor liners were designed to cover the interior carpet providing maximum protection against the elements that other mats cannot offer. Their unique and durable design features a non-slip surface for added comfort and a long lasting premium look. Remove carpet mats prior to installation.

ACCESSORIES

GENESIS COUPE SPECIFICATIONS

3.8 R-SPEC STANDARD EQUIPM	ENT INCLUDES:
3.8L DOHC 24-valve V6 with Gasoline Direct Injection (GDI) and Dual Continuously Variable Valve Timing (D-CVVT)	Satin-finish dual exhaust outlets
6-speed manual gearbox	Fog lamps
Automatic climate control	Leather-wrapped steering wheel and gear shift knob
Airbags¹(6) – front impact (2), front seat-mounted side impact (2), front/rear side curtains (2)	Power door locks with remote keyless entry and alarm
3-stage Electronic Stability Control (ESC) with Traction	Power-adjustable heated outside mirrors
Control System (TCS) ²	Power windows with auto up/down and pinch protection
Anti-lock Braking System (ABS) with Electronic	Projector beam halogen headlights
Brake-force Distribution (EBD) and Brake Assist (BA)	LED tail lights
AM/FM/SiriusXM TM /CD/MP3 audio system with 6 speakers	Folding rear bench seat
6.0" colour touch-screen audio display	Active front head restraints
iPod®/USB/auxiliary connectivity	Solar control tinted glass
Automatic headlights	Steering wheel-mounted audio and cruise controls
Bluetooth® hands-free phone system	Manual tilt-and-telescopic steering column adjustment
	Windshield wiper de-icer
19" aluminum alloy wheels with staggered-width	Sport calibrated suspension
high-performance summer tires	R-Spec sport bucket seats with leather inserts,
Brembo® braking system	larger cloth bolsters and red contrast stitching
Front strut tower brace	Aluminum pedals and footrest
Torsen®-type Limited Slip Differential (LSD)	Trunk lid spoiler with integrated LED CHMSL
$\Omega \textsc{Equipment}$ in this blue box is not available on the 3.8 Premiur	m model.
2.0 DDEMILIM INCLUDES 2.0 D SDE	C CTANDADD FOUIDMENTO DUUC:

INCLUDES 3.8 R-SPEC STANDARD EQUIPMENTΩ PLUS: 3.8 PREMIUM

18" aluminum alloy wheels with staggered-width high-performance all-season tires
360-watt Infinity® AM/FM/SiriusXM™/CD/MP3 audio system with 10-speakers and external amplifier
7.0" high-resolution touch-screen navigation system
Heated front seats
Rearview camera
High Intensity Discharge (HID) headlights with auto-leveling
LED Daytime Running Lights

LED integrated side mirror turn signal repeaters Sport bucket seats with leather seating surfaces 8-way-adjustable driver's seat with adjustable lumbar support Power tilt/slide sunroof with sunshade Proximity keyless entry with push-button ignition Steering wheel-mounted paddle shifters (automatic models only) Optional: 8-speed electronic automatic with overdrive

lock-up torque converter and SHIFTRONIC® manual mode

INCLUDES 3.8 R-SPEC AND 3.8 PREMIUM STANDARD EQUIPMENT® PLUS: 3.8 GT

Electrochromic auto-dimming rearview mirror with integrated HomeLink® transceiver and compass

Metal grain appearance interior trim

Deluxe illuminated door scuff plates (aluminum)

Acoustically-laminated glass Rear parking assistance sensors

Optional: 8-speed electronic automatic with overdrive lock-up torque converter and SHIFTRONIC® manual mode

♦The 3.8 GT model is not equipped with trunk lid spoiler and R-Spec sport bucket seats.

		2016 Genesis Coupe – Lambda 3.8L GD	I V6
ENGINE DETAILS			
Туре		3.8L DOHC 24-valve V6 with Gasoline Direct Inject and Dual Continuously Variable Valve Timing	
Displacement		3,778 cc	
Materials		Aluminum block and head	
Horsepower		348 @ 6,400 rpm (premium fuel)	
Torque		295 lb-ft @ 5,100 rpm (premium fuel)	
Bore and stroke		96.0 mm x 87.0 mm	
Compression ratio		11.5:1	
Motor mounts		Hydraulic and conventional rubber	
Induction system		2-stage variable induction system (VIS)
Fuel system		Gasoline Direct Injection (GDI)	
Recommended fuel		Premium / Unleaded	
Emissions level		ULEV II	
BRAKING			
Front brakes (Premium)		320 mm ventilated rotors, 1-piston calipe	rs
Front brakes (R-Spec an	d GT)	340 mm ventilated rotors, 4-piston Brembo® fixed	d calipers
Rear brakes (Premium)		314 mm solid rotors, 1-piston calipers	
Rear brakes (R-Spec and	d GT)	330 mm ventilated rotors, 2-piston Brembo® fixed	d calipers
STEERING			
Туре		Rack-and-pinion	
Assistance		Hydraulic power steering	
SUSPENSION			
	Dual-link MacPh	nerson strut with sport-tuned springs and monoti	ube gas-charged dampers
Rear		with sport-tuned springs and monotube gas-ch	
Front stabilizer bar		24 mm (Premium) / 25 mm (R-Spec, GT)	
Rear stabilizer bar		19 mm (Premium) / 20 mm (R-Spec, GT)	
R-Spec and GT		Front strut tower brace	
suspension package		Front spring rate: 2.8 kgf/mm (+0.2) Rear spring rate: 6.0 kgf/mm (+0.6)	
WHEELS / TIRES			
	Front:		Rear:
Wheels (Premium)	18" x 7.5J alun	ninum alloy	18" x 8.0J aluminum alloy
Wheels (R-Spec, GT)	19" x 8.0J alur	ninum alloy	19" x 8.5J aluminum alloy
Tires (Premium)	P225/45R18		P245/45R18
		Bridgestone Potenza RE92A (High-performance	
Tires (R-Spec, GT)	P225/40R19	Bridgestone Potenza RE050A (High-performance	P245/40R19 e summer)
VOLUME			
Passenger compartment	t	2,515 L	
Cargo (Trunk)		284 L	
Total		2,799 L	
WEIGHT			
Curb weight		1,628 kg — 1,646 kg	
Weight distribution (Fron	it / Rear)	56% / 44%	
FUEL ECONOMY [^] (L/10	OKM) – <u>5 CYCLE</u>		
	6-speed manu		8-speed automatic
City	14.1 L/100 km		14.4 L/100 km
Highway	9.6 L/100 km		9.5 L/100 km
Combined	12.1 L/100 km		12.2 L/100 km

For more detailed specifications and information, please visit hyundaicanada.com, or visit your dealer today.

PERFORMANCE Engine Transmission	3.8L DOHC 24-valve V6 with Gasoline Direct Injection (GDI) and Dual Continuously			
	3.8L DOHC 24-valve V6 with Gasoline Direct Injection (GDI) and Dual Continuously			
Transmission	Variable Valve Timing (D-CVVT)	•	•	•
	6-speed manual gearbox 8-speed electronic automatic with overdrive lock-up torque converter and SHIFTRONIC®		•	•
Drive configuration EXTERIOR	Rear-Wheel Drive (RWD)	٠	٠	٠
Wheels and tires	18" aluminum alloy wheels with staggered-width high-performance all-season tires (P225/45R18 front, P245/45R18 rear)	-	•	-
	Temporary spare (steel wheel) 19" aluminum alloy wheels with staggered-width high-performance summer tires (P225/40R19 front, P245/40R19 rear)	•	-	•
	Temporary spare (aluminum wheel)	•	-	•
Exterior lighting	Automatic headlights	•	•	•
	Fog lamps	•	•	•
	LED tail lights	•	•	•
	Projector beam halogen headlights	•	-	ŀ
	High Intensity Discharge (HID) headlights with auto-leveling	-	•	•
	LED Daytime Running Lights	-	•	•
	LED integrated side mirror turn signal repeaters	-	•	•
Outside mirrors	Power-adjustable, heated	•	•	•
Exterior trim	Satin-finish dual exhaust outlets (integrated into rear bumper)	•	•	•
	Trunk lid spoiler with integrated LED CHMSL	•	-	ľ
Glass	Solar control tinted glass	•	•	•
Winoro	Acoustic glass film	-	-	•
Wipers	Speed-sensitive front windshield wipers with 2 speeds and variable intermittent settings	•	•	•
	Windshield wiper de-icer	٠	٠	_
INTERIOR				
Seating	Height-adjustable head restraints	•	•	•
	Folding rear bench seat with integrated centre cupholders	•	•	•
	6-way manually-adjustable driver's seat including height adjustment	•	-	
	R-Spec sport bucket seats with leather inserts, larger cloth bolsters and red contrast stitching	•	-	
	8-way-adjustable driver's seat with adjustable lumbar support	-	•	•
	Sport bucket seats with leather seating surfaces	-	•	•
	Heated front seats	-	•	•
Multimedia	iPod®/USB/auxiliary connectivity (mounted in centre console)	•	•	•
	Bluetooth® hands-free phone system	•	•	•
	6.0" colour touch-screen audio display	•	-	
	AM/FM/SiriusXM™/CD/MP3 audio system with 6 speakers	•	-	
	360-watt Infinity® AM/FM/SiriusXM™/CD/MP3 audio system with 10-speakers and external amplifier	-	•	•
	7.0" high-resolution touch-screen navigation system	-	•	•
luku atu a kata	Rearview camera	-	•	•
Interior trim	Front sunvisors with driver's extension and illuminated vanity mirrors	•	•	•
	Front centre armrest with storage compartment	•	•	•
	Integrated padded door armrests	•	•	•
	Door map pockets	•	•	•
	Metal paint accented door handles Leather-wrapped steering wheel, gear shift knob, and parking brake lever	•	•	•

					PEC	MIN	
					3.8 R-SPEC	3.8 PREMIUM	70 CT
INTERIOR (continu	ed)						ı
	Artificial leather d	oor trim inserts			•	•	•
	Aluminum pedals	and foot rest			•	-	•
	Deluxe illuminated	l door scuff plates (alı	uminum)		-	-	•
	Metal grain centre	stack plastic			-	-	•
HVAC	Cabin air filter	Cabin air filter			•	•	•
	Automatic climate control			•	•	•	
		Rear window defroster			•	•	•
Steering wheel	Manual tilt-and-te	lescopic steering colu	umn adjustment		•	•	•
	Audio (Volume, M	ode, Seek) and Blueto	ooth® hands-free telephone contr	ols	•	•	•
	Leather-wrapped	Leather-wrapped steering wheel			•	•	•
	Steering wheel-m	ounted shift paddles (automatic models only)		-	0	•
Convenience	Power windows w	ith auto up/down and	I pinch protection		•	•	•
	Power door locks				•	•	•
	Cruise control				•	•	•
	Remote keyless er	ntry system with secu	rity alarm		•	-	
	Proximity keyless	entry with push-butto	n ignition		-	•	•
	Power tilt/slide su	nroof with sunshade			-	٠	•
	Electrochromic auto-dimming rearview mirror with integrated HomeLink® transceiver and compass			-	-		
	Rear parking assis	stance sensors			-	-	•
SAFETY							ı
Restraint systems	Airbags ¹ (6) – fron	t impact (2), front seat	t-mounted side impact (2),				
•	front/rear side curtains (2)				•	٠.	•
	Three-point seatbelts				•	٠	
	Front and rear seatbelt pre-tensioners and force limiters				•	•	•
	LATCH lower anchors and upper tether anchors (rear seats)					•	•
	Active (anti-whiplash) front head restraints				•	٠	•
ctive safety	3-stage Electronic	Stability Control (ESC	C) with Traction Control System (1	CS) ²	•	٠	•
systems	Anti-lock Braking System (ABS) with Electronic Brake-force Distribution (EBD) and Brake Assist (BA)			•	•		
Passive safety	Front and rear cru	mple zones			•	٠	
ystems	Energy-absorbing	steering column			•	•	•
	8 km/h bumpers				•	٠	•
	Body-side reinford	ements			•	٠	•
	Shift interlock sys	tem (automatic model	s only)		-	0	
EXTERIOR / INTERI	OR DIMENSIONS (N	MM)					ı
Vheelbase		2,820	Head room (Front / Rear)	996 / 880			
Overall length		4,630	Leg room (Front / Rear)	1,120 / 770)		
Overall width		1,865	Hip room (Front / Rear)		1,423 / 1,249		
Overall height		1,385	Shoulder room (Front / Re	ear) 1,440 / 1,34			
ront overhang		835		, ,,,,,,,,,,,,,,,,,,,,,,,,,,,,,,,,,,,,,	_		
Rear overhang		975					
Front track		el/tire package: 1,605 el/tire package: 1,601					
Rear track		el/tire package: 1,625					

hyundaicanada.com/genesis-coupe



TMM®The Hyundai names, logos, product names, feature names, images and slogans are trademarks owned by Hyundai Auto Canada Corp. Specifications, features, illustrations, accessories, materials and equipment and all other information shown in this brochure are based on the latest information available at the time of publication. Although descriptions are believed to be correct, accuracy cannot be guaranteed. Hyundai Auto Canada Corp. reserves the right to make any changes or modifications at any time, without notice or obligation, including, without limitation, in colour, specifications, features, accessories, materials, equipment and models. Some vehicles are shown with optional equipment. All Hyundai warranties have no deductible. "With premium fuel. A Fuel economy figures are based on manufacturer testing and are used for comparison purposes only. Actual fuel efficiency may vary based on driving conditions and the addition of certain vehicle accessories. Hyundai's Comprehensive Limited Warranty coverage covers most vehicle components against defects in workmanship under normal use and maintenance conditions. "Hyundai's 24-Hour Roadside Assistance Program is a limited service and does not cover certain costs or expenses. Roadside Assistance as usual for the substitute for seatbelts, which must still be worn at all times. Children under the 3-point seatbelt system. The SRS deploys in certain frontal and/or side impact conditions where significant injury is likely. The SRS is not a substitute for seatbelts, which must still be worn at all times. Children under the age of 13 should be securely restrained in the rear seat. NEVER place a child seat in the front seat of a Hyundai vehicle. Electronic Stability Control (ESC) and Traction Control System (TCS) are meant to enhance conscientious driving habits and are not a substitute for safe driving practices. ESC cannot control your vehicle's stability under all driving situations. No system, no matter how advanced, can overcome physics or correct poor driving. Speed,







