



1. See footnote 25 in Disclosures section.

Camry is one exciting ride and has always been about more than just getting you to a destination. It's been about the fun of sharing and doing things together. Whether it's a dash to the desert, or getting the whole family together, Camry is eager to get going. Camry isn't just a thrilling ride, it's also one of the most reliable cars in America. In fact, over 90% of all Camrys sold over the last 10 years are still on the road today. Some would call that legendary. Some would say it's time to take a break. We didn't; we kept going. The 2014.5 Toyota Camry continues to offer the high-end features, rewarding interior and impressive safety technology you have come to expect. We don't believe in sitting still, and we know our drivers feel the same way. Let's go places.










An interior that outperforms expectations.

Let's make the interior of your car a place you want to spend some time: a space that is rewarding and enhances the driving experience. This is the inspiration behind the interior of every Camry. High-quality upholstery materials matched with refined stitching. A dashboard crafted with an attention to detail normally found in high-priced sedans. And on the XLE there are rich wood-grain-style accents. Let's make every time you drive a little more exciting, and rewarding. It's this type of dedication that makes Camry America's best-selling car.'



1. Based on manufacturer estimates, CY 2013 sales. 2. See footnote 13 in Disclosures section. 3. See footnote 14 in Disclosures section.



1. See footnote 13 in Disclosures section. 2. See footnote 14 in Disclosures section.



We're driving the automobile to new places.

Open up a world of possibilities with available technologies that inform, entertain and connect, plus navigation systems that give turn-by-turn directions on a color touch-screen. Entune[™] is the complete audio display stack of your vehicle: It includes *Bluetooth*^{®1} wireless technology, advanced voice recognition; a USB port, an auxiliary audio jack and your display screen. With available Entune[™] Audio Plus and Entune[™] Premium Audio, get access to the App Suite, a rich set of apps and data services.

Entune™ Premium Audio

What you want, when you want it. On the available Premium Audio System, a "Low Fuel" station list appears on the 7-in. touch-screen and displays stations near you when you are low on fuel; HD predictive traffic⁵ makes getting to work and home easier than ever; and HD Doppler weather⁵ overlay gives you the latest weather. You can also customize or split your home screen to show various screens, while an available 90-day complimentary All Access trial of SiriusXM Radio⁶ lets you listen to all the stations you want and the latest podcasts. Prefer your own tunes? Enjoy music from your personal library via *Bluetooth*® streaming, CD or MP3.

JBL® GreenEdge™ Audio System

Camry takes advantage of efficiencies wherever it can — and that goes for the audio system too. Using eco-conscious technologies, the available JBL^{\otimes} GreenEdgeTM audio system delivers incredible sound with less power consumption.

Entune® App Suite

Make connecting to the important things in life easier than ever with available Entune® App Suite. It uses your compatible mobile phone and *Bluetooth®* wireless technology or a USB cable to access apps and services and deliver them through the vehicle's audio system. Once connected, you can access Pandora® and iHeartRadio for music, make restaurant reservations with OpenTable,® and buy movie tickets with MovieTickets.com. You can also check in at points of interest with Facebook Places and see reviews of local places with Yelp.® Plus, get sports scores, stocks, traffic and weather — even a guide to the cheapest fuel. Visit www.toyota.com/entune for availability of apps and services.











FIRST-CLASS SEATING

In Camry, rear-seat comfort is just as important as front-seat comfort, so the shape of the front seats is designed to allow for additional knee space for rear-seat passengers.





POSITIONED TO DRIVE

Adjustable a total of eight ways, Camry's available power-adjustable driver's seat gives you plush and fully customizable comfort.



A perfect blend of science and luxury.

Whether it's interior space or interior noise, volume has got a lot to do with driving comfort. So our engineers found a variety of clever ways to increase interior volume where it matters most. They also reduced noise, vibration and harshness throughout the vehicle for a quieter ride. When you pay attention to small details like these, the result is a car that does more than transport — it transcends.

Room to Spare

Camry's interior has a space for everything, including your personal space. Lower door panels allow more knee room up front, and the headliner is made to maximize head room. Sun visors are positioned to maximize forward visibility to make sure nothing blocks your view of the world outside. All of this adds up to a spacious-feeling interior.

Crafted Quiet

You hear that sound? We didn't think you could. That's because we've pinpointed areas where road and engine noise enter the cabin, and kept it out with sound-absorbing techniques that contribute to Camry's whisperquiet ride.

Ready Versatility

To help you transport longer items, such as skis or a new floor lamp, Camry's 60/40 split fold-down rear seat drops to create a handy pass-through into the trunk.

Rewarding Luxury

Camry offers seats made with premium materials, a refined center stack and elegant stitching throughout the cabin.



CUP HOLDERS

A place for everything, like your morning coffee. Camry's four cup holders and six bottle holders help keep spills to a minimum.




Nothing helps steady the ride like a few bumps.

No, not the bumps on the road — those are easily handled by Camry's independent suspension. The bumps we're talking about are small, specially shaped bumps called vortex generators. Positioned at key points on the body, they help enhance control by smoothing airflow and reducing drag.

HOW DO VORTEX GENERATORS WORK?

As air flows over the surface of a moving vehicle, it tumbles over and under itself, creating drag that slows you down. Vortex generators change the path of the air before it can become turbulent, reducing drag and improving vehicle stability.





Ready for whatever the future brings. Including corners.

Get behind the wheel of Camry SE, and there will be no doubt about its intentions. A leather-trimmed steering wheel with paddle shifters. Sport fabric SofTex®-trimmed seats and silver interior trim. This is clearly a driver's car — and while SE's focus is on performance, its technologically advanced engine choices won't make you pay extra at the pump. Add sport-tuned suspension to the mix, and you have an impressive blend of performance and efficiency.

SE V6 Power

An available 3.5-liter V6 produces a pulse-quickening 268 horsepower and 248 lb.-ft. of torque, while still offering an EPA-estimated rating of 31 highway mpg! Paired with a 6-speed automatic transmission with sequential shift and paddle shifters, this powerplant delivers a driving experience that's nothing short of exhilarating.

Paddle Shifters

Camry SE's race-inspired paddle shifters deliver real hands-on performance with a manual gear selection feature. Pull the right paddle to upshift and the left one to downshift — the system will even match revs during downshifting for smoother gear transitions and better control.

Sport Handling

Handling dynamics typically involve the suspension — but in Camry SE, that's only part of the story. With a quicker steering ratio and an optimized Electric Power Steering (EPS) system that offers greater sensitivity, Camry is ready for every corner.

18-In. Alloy Wheels

Standard on Camry SE V6, these boldly styled wheels not only look great, they're also wrapped in low-profile all-season tires for improved handling.







1. 2014 EPA-estimated mileage. Actual mileage will vary.



1. See footnote 13 in Disclosures section. 2. See footnote 14 in Disclosures section.

We took America's best-selling car' and went even farther.

How do you improve on America's best-selling car? We started by adding our proven Hybrid Synergy Drive® system that offers an EPA-estimated 43 city mpg, 39 highway mpg and 41 combined mpg rating. Toyota Camry Hybrid's 2.5-liter 4-cylinder Atkinson-cycle engine delivers 156 horsepower—but when combined with the electric motor of the Hybrid Synergy Drive® system, total net horsepower jumps to 200, more power than any hybrid in its class.



1. Based on manufacturer estimates, CY 2013 sales. 2. 2014 EPA-estimated mileage. Actual mileage will vary. 3. Based on manufacturers' data for hybrids in IIHS Midsized Moderately Priced Cars segment.

EFFICIENCY EXPERTS

For more than a decade, Toyota has led the way in the development of eco-sensitive technology with our advanced Hybrid Synergy Drive® system.

ECO DRIVE LEVEL DISPLAY

Camry Hybrid's gauges provide you with all the feedback you need to drive efficiently, which helps you tailor your driving habits accordingly.





ELECTRIC WATER PUMP

An electric water pump doesn't require an engine-driven belt. This design not only improves efficiency, but also shortens engine warm-up time for reduced emissions.

LIGHTWEIGHT

By engineering vehicle components and using stateof-the-art materials, mass was reduced as much as possible.

RELTI ESS ENGINE

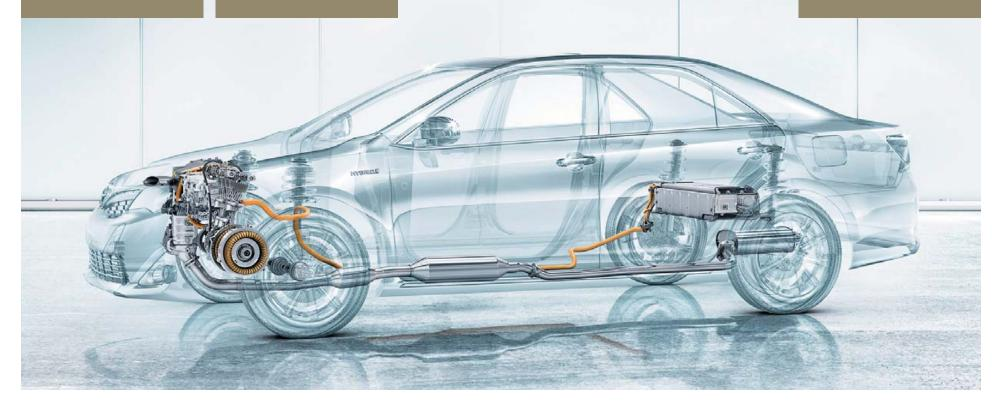
Camry's hybrid engine is completely free of engine drive belts. This design is not only more reliable, but also saves weight, reduces friction and helps improve fuel economy.

ADVANCED HYBRID ENGINE TECHNOLOGY

The engine in Camry Hybrid uses a variety of technologies that enhance performance and fuel economy. Like all Toyota engines, it uses four valves per cylinder and Variable Valve Timing with intelligence (VVT-i), a valve control system that optimizes engine efficiency throughout its operating range. But it also employs what is known as the Atkinson cycle, a method of controlling intake valve timing for reduced pumping losses. Add lightweight components and low-friction coatings, and the result is an eco-sensitive powerhouse that sacrifices nothing in the way of performance.

EFFICIENCY IN SPACE

You won't find the hybrid battery unless you're looking for it. That's because it's neatly packaged in an area ahead of the trunk but behind the seats, so it doesn't take up usable space.



Higher blue-sky thinking. (The power of efficiency.) High efficiency and low emissions aren't the only measures of how far our hybrids have come. Camry Hybrid's engine also produces 200 horsepower — that's good for a 0-60 time of just 7.6 seconds. This performance is accomplished by producing less noise, vibration and harshness, further enhancing the refined driving experience Camry is known for. **Energy Monitor** The use of specially designed The Multi-Information Display helps keep you continually tires allows the air pressure to be increased, which reduces informed of the Hybrid Synergy rolling resistance and helps Drive® energy flow and its improve efficiency. efficient management. Trip Information Past Record

1. Performance figures are for comparison only and were obtained with prototype vehicles by professional drivers using special safety equipment and procedures. Do not attempt.

We took a hard look at blind spots.

Being aware of what's around you not only helps increase confidence, but safety as well. The 2014.5 Camry offers technologies like the available Blind Spot Monitor (BSM)^{1,2} with Rear Cross-Traffic Alert (RCTA)³ and a standard backup camera.⁴



1. See footnote 26 in Disclosures section. 2. Available on SE (not SE Sport or Hybrid SE Limited Edition), XLE and Hybrid XLE. 3. See footnote 27 in Disclosures section. 4. See footnote 16 in Disclosures section.

AVAILABLE BLIND SPOT MONITOR (BSM)^{1, 2}

Camry is available with a Blind Spot Monitor (BSM) featuring Rear Cross-Traffic Alert (RCTA). If BSM detects a vehicle, it illuminates a warning indicator on the appropriate sideview mirror to help you know when it's safe to change lanes.





STANDARD BACKUP CAMERA4

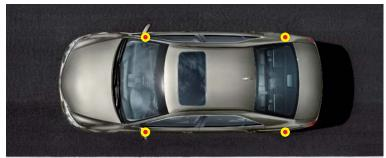
When backing up, the area behind Camry that's visible to the camera is displayed on the touch-screen of the audio system's display.



REAR CROSS-TRAFFIC ALERT (RCTA)³

RCTA works in a similar way to BSM, except that it alerts you to rear cross traffic with both visual and audible warnings. RCTA uses radar to detect vehicles that may be approaching from either direction as you back out of a parking space.





AVAILABLE SMART KEY SYSTEM⁵

Smart Key is a wonderful convenience. When you approach Camry with the Smart Key fob in your pocket or purse, the interior illuminates automatically; the doors unlock when you touch either front door handle; the trunk opens with the touch of its handle; and the engine starts with the push of a button.





With help from our 24/7 call center, available Safety Connect® offers subscribers helpful features such as Emergency Assistance, Stolen Vehicle Locator, Roadside Assistance and Automatic Collision Notification. Safety Connect® also offers the reliability of embedded cellular and GPS technology.



- 1. See footnote 26 in Disclosures section. 2. Available on SE (not SE Sport or Hybrid SE Limited Edition), XLE and Hybrid XLE. 3. See footnote 27 in Disclosures section. 4. See footnote 16 in Disclosures section.
 - 5. See footnote 17 in Disclosures section. 6. See footnote 25 in Disclosures section.

We equipped Camry with an array of active safety systems to help keep you out of harm's way and passive safety systems to help protect you should a collision occur.

SMART STOP TECHNOLOGY® (SST)1

At speeds greater than five miles per hour, when the accelerator is depressed first and the brakes are then applied firmly for longer than one-half second, SST is designed to help the driver bring the vehicle to a stop.

Prepared for any circumstance.

Camry comes standard with a comprehensive airbag system equipped with ten airbags? The system includes both driver and front passenger airbags, front and rear side curtain airbags, front and rear seat-mounted side airbags, and both driver and front passenger knee airbags.

Star Safety System™

Toyota's Star Safety System™ is an advanced suite of six safety features included as standard equipment on every Camry. The system includes Enhanced Vehicle Stability Control (VSC),³ Traction Control (TRAC), Anti-lock Brake System (ABS), Electronic Brake-force Distribution (EBD), Brake Assist (BA)⁴ and Smart Stop Technology® (SST).¹



1. See footnote 21 in Disclosures section. 2. See footnote 22 in Disclosures section. 3. See footnote 19 in Disclosures section. 4. See footnote 20 in Disclosures section.

CRUMPLE ZONES

An important element of occupant protection, crumple zones are structurally engineered to absorb and dissipate energy in the event of a collision by a process known as controlled deformation.

DRIVER AND FRONT PASSENGER WHIPLASH-INJURY-LESSENING (WIL)¹ SEATS

Camry's front seats are engineered to yield in a controlled fashion in certain rear-end collisions, helping to reduce the risk of neck injuries.

LATCH

LATCH (Lower Anchors and Tethers for CHildren) provides an added measure of safety for the smaller members of your family. LATCH includes lower anchors on the outboard rear seats and tether anchors on all rear seats.

TIRE PRESSURE MONITOR SYSTEM (TPMS)²

Proper tire pressure is always important for safe driving. TPMS evaluates the pressure of the tires and issues a warning if the pressure becomes critically low.

3-POINT SEATBELTS

Camry provides 3-point seatbelts for all seating positions. The front seats are also equipped with the added safety of pretensioners and force limiters.



Color/Trim/Wheels*

Color



Attitude Black Metallic



Parisian Night Pearl



Cypress Pearl



Barcelona Red Metallic



Créme Brulee Mica



Magnetic Gray Metallic



Cosmic Gray Mica



Classic Silver Metallic



Super White

Trim



L, LE and XLE fabric



shown in Ash



XLE leather trim shown in Ash



SE and SE Sport fabric



shown in Black/Black



Ivory



shown in Black



SE leather and Ultrasuede®

Wheels



L and LE 16-in. steel wheel with wheel cover



XLE 17-in. alloy wheel



SE 4-Cyl. 17-in. alloy wheel



SE V6 and SE Sport 18-in. alloy wheel

Hybrid Color/Trim/Wheels*

Color



Attitude Black Metallic



Parisian Night Pearl



Cypress Pearl



Barcelona Red Metallic



Créme Brulee Mica



Magnetic Gray Metallic



Cosmic Gray Mica



Classic Silver Metallic




Super White

Trim



Hybrid LE and Hybrid XLE fabric shown in Light Gray





Hybrid SE Limited Edition fabric shown in Black



Hybrid XLE leather and Ultrasuede® shown in Light Gray

Also available in

Black/Ash





Wheels



Hybrid LE 16-in. steel wheel with wheel cover



Hybrid SE Limited Edition 17-in. alloy wheel



Hybrid XLE 17-in. alloy wheel

EXTERIOR	L	LE	SE	SE SPORT	XLE		L	LE	SE	SE SPORT	XLE
Projector-beam halogen headlights	S	_	_	_	_	16-in. steel wheels with wheel covers and P205/65R16 tires	s	s	-	_	-
Projector-beam halogen headlights with auto on/off feature	-	S	_	_	S	17-in. alloy wheels with P215/55R17 tires	_	_	s	_	S
Projector-beam halogen headlights with black sport trim bezels and auto on/off feature	_	_	s	s	_	18-in. alloy wheels with P225/45R18 tires (V6 and SE Sport only)	-	-	s s	s s	_ S
Daytime Running Lights (DRL) with on/off feature	S	S	s	S	s	Washer-linked intermittent windshield wipers	S	S	S	S	S
Integrated fog lights	_	_	S	S	S	High Solar Energy-Absorbing (HSEA) glass Acoustic noise-reducing front windshield	_	_	S ³	_	S ³
Sport mesh front grille	_	_	S	S	_	Color-keyed rear spoiler			S	s	3-
Integrated front and rear underbody spoilers and sport side rocker panels	_	_	s	S	_	Chrome-tipped exhaust			S	S	s
Color-keyed power outside mirrors with manual folding feature	S	S	_	_	_	Dual chrome-tipped exhaust (V6 only)			S	3	S
Color-keyed heated power outside mirrors with manual folding feature	_	_	S	S	S	Dual chrome-upped exhaust (vo only)	_	_	5	_	5
Power tilt/slide moonroof with one-touch open/close with jam protection, driver and front-passenger illuminated vanity mirrors, and rear-seat reading lights	_	O ²	O ²	s	s	_					
INTERIOR											
Air conditioning with air filter	S	S	S	S	-	Smart Key System ¹⁷ on front doors and trunk with Push Button Start					
Dual zone automatic climate control with air filter and rear-seat vents	-	_	_	-	s	and remote illuminated entry	-	-	P2/S3	_	P2/S3
Entune™ Audio — includes the Entune™ Multimedia Bundle⁴ (6.1-in. touch-screen display, AW/FM CD player, six speakers, auxiliary audio jack	ζ,					Fabric-trimmed front seats with seatback pockets; 6-way adjustable driver's seat; 4-way adjustable front passenger seat	s	s	_	_	-
USB 2.0 port ⁵ with iPod ^{®6} connectivity and control, advanced voice recognition, ⁷ hands-free phone capability, phone book access and music streaming ⁸ via <i>Bluetooth</i> ^{®9} wireless technology)	s	s	S ¹⁰	s	_	Fabric-trimmed front seats with seatback pockets; 8-way power-adjustabl driver's seat with power lumbar support; 4-way adjustable front passenger seat	e _	O^2	_	_	S ¹⁰
Entune™ Audio Plus — includes the Entune™ Multimedia Bundle⁴ (6.1-in. high-resolution touch-screen display, AM/FM CD player, MP3/WMA playback capability, auxiliary audio jack, USB 2.0 port⁵ with iPod®6						Leather-trimmed multi-stage heated front seats with seatback pockets; 8-way power-adjustable driver's seat with power lumbar support; 4-way power-adjustable front passenger seat	_	_	_	_	P ² /S ³
connectivity and control, advanced voice recognition, hands-free phone capability, phone book access and music streaming via <i>Bluetooth</i> vireless technology), SiriusXM Radio that the stream of the s						Sport fabric SofTex®-trimmed front seats with seatback pockets; 6-way adjustable driver's seat; 4-way adjustable front passenger seat	_	_	S ¹⁰	_	_
HD Radio, M12 HD traffic and weather 12 in major metro areas, and Gracenote music features	-	O^2	_	_	S ¹⁰	Sport fabric SofTex®-trimmed front seats with seatback pockets; 8-way power-adjustable driver's seat with power lumbar support; 4-way adjustable front passenger seat	_	_	O ² /S ³	s	_
Entune TM Premium Audio with Navigation ¹³ and App Suite ¹⁴ — includes the Entune TM Multimedia Bundle ⁴ (7-in. high-resolution touch-screen with split-screen display, AM/FM CD player, six speakers, auxiliary audio jack, USB 2.0 port ⁵ with iPod ⁶⁶ connectivity and control, advanced voice						Sport leather-trimmed Ultrasuede® multi-stage heated front seats with seatback pockets; 8-way power-adjustable driver's seat with power lumbar support; 4-way power-adjustable front passenger seat	_	_	P ²	_	_
recognition, hands-free phone capability, phone book access and music						60/40 split fold-down rear seat with center armrest with cup holders	S	S	S	S	S
streaming ⁸ via <i>Bluetooth</i> ^{®9} wireless technology), HD Radio, ^{™12} HD predicti traffic and Doppler weather ¹² overlay, AM/FM cache radio, SiriusXM Radio ¹¹	ve					Cruise control	S	S	s	S	S
with 90-day All Access trial, and Gracenote® music features	-		O ² /S ³	0	O ² /S ³	Tilt/telescopic 4-spoke steering wheel with audio and Bluetooth® hands-free phone controls	s	s	_	_	_
Entune™ Premium JBL® Audio with Navigation¹³ and App Suite¹⁴ — include the Entune™ Multimedia Bundle⁴ (7-in. high-resolution touch-screen with split-screen display, AM/FM CD player with MP3/WMA playback capability						Leather-trimmed tilt/telescopic 4-spoke steering wheel with audio and Bluetooth® hands-free phone controls	_	_	_	_	s
ten JBL® GreenEdge™ speakers in eight locations including subwoofer an amplifier, auxiliary audio jack, USB 2.0 port⁵ with iPod® connectivity and						Leather-trimmed tilt/telescopic sport steering wheel with paddle shifters, and audio and <i>Bluetooth</i> ® hands-free phone controls	_	_	s	s	_
control, advanced voice recognition? hands-free phone capability, phone book access and music streaming® via <i>Bluetooth®</i> wireless technology), HD Radio,™12 HD predictive traffic and Doppler weather 12 overlay, AM/FM cache radio, SiriusXM Radio¹¹ with 90-day All Access trial, and Gracenote®	3					Analog instrumentation with speedometer, tachometer, fuel and average fuel economy gauges; LCD display with odometer, tripmeters, outside temperature and shift-position indicator	s	s	s	s	_
music features Entune® App Suite¹⁴ — includes Bing,™ Facebook Places, iHeartRadio,	-	_	O ²	_	O ²	Analog instrumentation with speedometer, tachometer, fuel and instant/average fuel economy gauges; LCD display with odometer, tripmeters, outside temperature, average fuel economy and					
MovieTickets.com, OpenTable, Pandora and Yelp; real-time info includin traffic, weather, fuel prices, sports and stocks. Access to Entune	ıg					shift-position indicator	_	_	_	_	S
App Suite ¹⁴ services is subscription-free. See toyota.com/entune for details.	. –	_	O ² /S ³	O^2	O ² /S ³	Silver interior trim with silver interior door handles	-	-	S	S	_
Backup camera ¹⁶	S	S	S	S	S	Wood-grain-style interior trim with chrome interior door handles	-	-	-	-	S
Multi-function in-key remote keyless entry system with lock, two-stage unlock, panic, trunk-release functions and remote illuminated entry	_	s	S ¹⁰	s	S ¹⁰	Power door locks with shift-linked automatic locking feature with anti-lockout feature	-	s	s	s	s

INTERIOR (continued)	L	LE	SE	SE SPORT	XLE		L	LE	SE	SE SPORT	XLE
Power windows with driver-side auto up/down, jam protection in driver						Covered center console with sliding cover, armrest and storage	s	s	S	s	s
position and retained-power features	S	S	S	S	S	Illuminated glove compartment		S	S	S	S
Rear window defogger with timer	S	S	S	S	S	One 12V auxiliary power outlet	S	_	_	_	_
Day/night rearview mirror	S	S	S	S	S ¹⁰	Two 12V auxiliary power outlets	_	S	S	S	S
Auto-dimming rearview mirror with compass	_	_	P^2	_	P ² /S ³	Dual sun visors with sliding extensions		s	S	S	S
Overhead console with maplights and sunglasses storage	S	S	S	S	S	Two front and two rear cup holders; two front door and four rear					
HomeLink®18 universal transceiver	_	-	P^2	-	P ² /S ³	bottle holders	S	S	S	S	S
SAFETY AND CONVENIENCE											
Star Safety System TM — includes Enhanced Vehicle						Energy-absorbing collapsible steering column	s	s	S	s	s
Stability Control (VSC); Traction Control (TRAC), 4-whe	el					Front and rear energy-absorbing crumple zones	S	S	S	S	S
Anti-lock Brake System (ABS), Electronic Brake-force Distribution (EBD), Brake Assist (BA) ²⁰ and Smart Stop Technology® (SST) ²¹	S	S	s	s	S	Side-impact door beams		S	S	S	S
Ten airbags ²² — includes driver and front passenger Advanced Airbag						Tire Pressure Monitor System (TPMS) ²⁴	S	S	S	S	S
System, driver and front passenger seat-mounted side airbags, driver and front passenger knee airbags, rear seat-mounted side airbags, and front and rear side curtain airbags	s	s	s	s	s	Safety Connect ^{®25} — includes Emergency Assistance, Stolen Vehicle Locator, Roadside Assistance and Automatic Collision Notification. Available by subscription. Complimentary one-year trial subscription.	_	_	_	_	O ²
Driver and front passenger Whiplash-Injury-Lessening (WIL) ²³ seats	s	s	s	S	S	Blind Spot Monitor (BSM) ²⁶ with Rear Cross-Traffic Alert (RCTA) ²⁷		_	O ²	_	O ²
3-point seatbelts for all seating positions; driver-side Emergency Locking	1					Battery-saver feature: deactivates interior lights after 20 minutes	S	S	S	S	S
Retractor (ELR) and Automatic/Emergency Locking Retractor (ALR/ELR) on all passenger seat belts	e	s	6	s	e	Engine immobilizer ²⁸	S	S	S	S	S
LATCH (Lower Anchors and Tethers for CHildren) includes lower anchors		3	3	3	3	Anti-theft system with alarm	_	_	P^2	_	P ² /S ³
on outboard rear seats and tether anchors on all rear seats	S	s	s	s	S						
Child-protector rear door locks and power window lockout control	s	s	S	S	S	S = Standard O = Optional - = Not Available P = Feature	is availa	ble as pa	art of an	option p	ackage.

i datai oo	HYBRID LE	HYBRID SE	HYBRID XLE		HYBRID LE	HYBRID SE	HYBRID XLE
EXTERIOR		HYBRID SE LIMITED EDITIO	N XLL			HYBRID SE LIMITED EDITION	ON
Projector-beam halogen headlights with auto on/off feature	S	_	S	16-in. steel wheels with wheel covers and P205/65R16 tires	S	_	_
Projector-beam halogen headlights with black sport trim bezels and auto				17-in. alloy wheels with P215/55R17 tires	-	S	S
on/off feature		S	_	Washer-linked intermittent windshield wipers	S	S	S
Daytime Running Lights (DRL) with on/off feature	S	S	S	High Solar Energy-Absorbing (HSEA) glass	S	S	S
Integrated fog lights	_	S	S	Acoustic noise-reducing front windshield	S	S	S
Sport mesh front grille	_	S	_	Color-keyed rear spoiler	_	S	_
Integrated front and rear underbody spoilers and sport side rocker panels	_	S	_	Chrome-tipped exhaust	_	S	S
Color-keyed power outside mirrors with manual folding feature	S	_	_	_			
Color-keyed heated power outside mirrors with manual folding feature	_	S	S				
Power tilt/slide moonroof with one-touch open/close with jam protection, driver and front-passenger illuminated vanity mirrors, and rear-seat reading lights	_	O^2	O^2				
INTERIOR							
Dual zone automatic climate control with air filter, electric compressor and humidity sensor	S	S	_	Fabric-trimmed front seats with seatback pockets; 8-way power-adjustable driver's seat with power lumbar support; 4-way adjustable front passenger seat	_	_	S
Dual zone automatic climate control with air filter, electric compressor, humidity sensor and rear-seat vents	_	_	s	Leather-trimmed Ultrasuede® multi-stage heated front seats with seatback pockets; 8-way power-adjustable driver's seat with power lumbar support; 4-way power-adjustable front passenger seat			D ²
Entune [™] Audio — includes the Entune [™] Multimedia Bundle ⁴ (6.1-in. touch-screen display, AM/FM CD player, six speakers, auxiliary audio jack, USB 2.0 port ⁵ with iPod ^{®6} connectivity and control, advanced voice recognition, hands-free phone capability, phone book access and music				Sport fabric SofTex®-trimmed front seats with seatback pockets; 8-way power-adjustable driver's seat with power lumbar support; 4-way adjustable front passenger seat	_	s	_
streaming ⁸ via <i>Bluetooth</i> ^{®9} wireless technology) Entune™ Audio Plus — includes the Entune™ Multimedia Bundle⁴ (6.1-in.	S	S	_	Fold-down rear seat with center armrest with cup holders and pass-through	s	s	s
nigh-resolution touch-screen display, AM/FM CD player, MP3/WMA				Cruise control	S	S	S
olayback capability, auxiliary audio jack, USB 2.0 port ⁵ with iPod ^{®6} connectivity and control, advanced voice recognition, hands-free phone capability, phone book access and music streaming ⁸ via <i>Bluetooth</i> ^{®9}				Tilt/telescopic 4-spoke steering wheel with audio and Bluetooth® hands-free phone controls	s	_	_
wireless technology), SiriusXM Radio ¹¹ with 90-day All Access trial, HD Radio ^{1M12} HD traffic and weather ¹² in major metro areas, and Gracenote [®]				Leather-trimmed tilt/telescopic 4-spoke steering wheel with audio and Bluetooth® hands-free phone controls	_	s	s
music features	_	-	S	Optitron instrumentation with speedometer, hybrid system power meter, fuel			
Entune [™] Premium Audio with Navigation ¹³ and App Suite ¹⁴ — includes the Entune [™] Multimedia Bundle ⁴ (7-in. high-resolution touch-screen with split-screen display, AM/FM CD player, six speakers, auxiliary audio jack, USB 2.0 port ⁵ with iPod ^{®6} connectivity and control, advanced voice recognition, hands-free phone capability, phone book access and music				and instant/average fuel economy gauges; Multi-Information Display with average fuel economy, distance to empty, average speed and warning messages; LCD displays with odometer, tripmeters, outside temperature and shift-position indicator; EV ²⁹ and ECO Mode indicators and ECO Driving Indicator	s	s	s
streaming ⁸ via <i>Bluetooth</i> ^{®9} wireless technology), HD Radio, ^{TM12} HD predictive				Silver interior trim with silver interior door handles	_	S	_
traffic and Doppler weather ¹² overlay, AM/FM cache radio, SiriusXM Radio ¹¹ with 90-day All Access trial, and Gracenote® music features		O ²	O ²	Metallic-tech-grain interior trim with chrome interior door handles	S	_	S
with 30-day Air Access trial, and Gracentre Triasic reactines Entune™ Premium JBL® Audio with Navigation¹3 and App Suite¹⁴— includes the Entune™ Multimedia Bundle⁴ (7-in. high-resolution touch-screen with				Power door locks with shift-linked automatic locking feature with anti-lockout feature	s	s	s
split-screen display, AM/FM CD player with MP3/WMA playback capability, ten JBL® GreenEdge [™] speakers in eight locations including subwoofer and				Power windows with driver-side auto up/down, jam protection in driver position and retained-power features	s	s	s
amplifier, auxiliary audio jack, USB 2.0 port ⁵ with iPod ^{®6} connectivity and				Rear window defogger with timer	S	S	S
control, advanced voice recognition, hands-free phone capability, phone book access and music streaming via <i>Bluetooth</i> wireless technology).				Day/night rearview mirror	S	S	_
HD Radio, ^{TM12} HD predictive traffic and Doppler weather ¹² overlay, AM/FM				Auto-dimming rearview mirror with compass	_	_	S
cache radio, SiriusXM Radio11 with 90-day All Access trial, and Gracenote®				Overhead console with maplights and sunglasses storage	S	S	S
nusic features	_	_	O ²	HomeLink®15 universal transceiver	_	_	P ²
Entune® App Suite¹⁴ — includes Bing,™ Facebook Places, iHeartRadio, MovieTickets.com, OpenTable,® Pandora®¹⁵ and Yelp®; real-time info including				Covered center console with sliding cover, armrest and storage	S	S	S
traffic, weather, fuel prices, sports and stocks. Access to Entune®				Illuminated glove compartment	S	S	S
App Suite ¹⁴ services is subscription-free. See toyota.com/entune for details.	_	O ²	O ²	One 12V auxiliary power outlet	S	_	_
Backup camera ¹⁶	S	S	S	Two 12V auxiliary power outlets	_	S	S
Smart Key System ¹⁷ on front doors and trunk with Push Button Start and remote illuminated entry	s	s	s	Dual sun visors with sliding extensions	S	S	S
Fabric-trimmed front seats with seatback pockets; 6-way adjustable driver's seat; 4-way adjustable front passenger seat	s	_	_	Two front and two rear cup holders; two front door and four rear bottle holders	S	S	S

SAFETY AND CONVENIENCE	HYBRID LE	HYBRID S LIMITED E	E HYBRID XLE DITION		HYBRID LE	HYBRID SE LIMITED EDITI	HYBRID XLE ON
STAR™ Star Safety System™— includes Enhanced Vehicle Stability Control (VSC)¹9 Traction Control (TRAC), 4-wheel Anti-lock				Energy-absorbing collapsible steering column	S	S	s
Control (VSC), ¹⁹ Traction Control (TRAC), 4-wheel Anti-lock SAFETY SYSTEM Brake System (ABS), Electronic Brake-force Distribution (EBD),				Front and rear energy-absorbing crumple zones	S	S	S
Brake Assist (BA) ²⁰ and Smart Stop Technology® (SST) ²¹	s	s	S	Side-impact door beams	S	S	S
Ten airbags ²² — includes driver and front passenger Advanced Airbag Systel driver and front passenger seat-mounted side airbags, driver and front		Tire Pressure Monitor System (TPMS) ²⁴ Collision sensors: deactivate high-voltage battery		S	S	S	
				S	S	S	
passenger knee airbags, rear seat-mounted side airbags, and front and rear side curtain airbags	S	s	S	Safety Connect ^{®25} — includes Emergency Assistance, Stolen Vehicle Locator, Roadside Assistance and Automatic Collision Notification. Available by			
Driver and front passenger Whiplash-Injury-Lessening (WIL) ²³ seats	S	S	S	subscription. Complimentary one-year trial subscription.		_	O^2
3-point seatbelts for all seating positions; driver-side Emergency Locking				Blind Spot Monitor (BSM) ²⁶ with Rear Cross-Traffic Alert (RCTA) ²⁷	_	_	O ²
Retractor (ELR) and Automatic/Emergency Locking Retractor (ALR/ELR) on			6	Battery-saver feature: deactivates interior lights after 20 minutes	S	S	S
all passenger seat belts	3	3	3	Engine immobilizer ²⁸	S	S	S
LATCH (Lower Anchors and Tethers for CHildren) includes lower anchors on outboard rear seats and tether anchors on all rear seats	s	S	S	Anti-theft system with alarm	_	-	P ²
Child-protector rear door locks and power window lockout control	S	S	S	S = Standard $O = Optional$ $- = Not Available$ $P = Feature is available$	ailable as pa	rt of an opti	on package.

Accessories

Genuine Toyota Accessories make driving your Camry even more fun. Now your Camry can reflect your personal style with items for the interior and the exterior. No matter your preference, there is something for everyone.

17-in. liquid-metal finish wheels Alloy wheel locks All-weather floor mats³⁰ Ashtray cup Body side moldings Cargo net – envelope³¹
Cargo tote³¹
Cargo tray
Carpet floor mats³⁰
Carpet trunk mat

Door edge guards Doorsill enhancements Emergency assistance kit First aid kit Glass Breakage Sensor (GBS)³² Illuminated doorsills Mudguards Paint protection film Rear bumper appliqué Rear spoiler Remote Engine Starter RS3200+ Vehicle Security System³³







Body side moldings



Illuminated doorsills



All-weather floor mats30



Remote Engine Starter



Rear spoiler

Packages and Options

No options

LE

- 8-way power-adjustable driver's seat
- Power tilt/slide moonroof (requires 8-way power-adjustable driver's seat and Entune™ Audio Plus)
- Entune™ Audio Plus (requires 8-way poweradjustable driver's seat)

SE 4-Cyl.

- 8-way power-adjustable driver's seat
- Power tilt/slide moonroof (requires 8-way power-adjustable driver's seat)
- EntuneTM Premium Audio with Navigation¹³ and App Suite¹⁴ (requires 8-way poweradjustable driver's seat)
- Convenience Package includes
 - Auto-dimming rearview mirror with compass
 - HomeLink®18 universal transceiver
 - Anti-theft system with alarm
 - Smart Key System¹⁷ with Push Button Start (requires power tilt/slide moonroof, and Entune[™] Premium Audio with Navigation¹³ and App Suite¹⁴)
- Leather Package (requires Convenience Package)
- Blind Spot Monitor²⁶ with Rear Cross-Traffic Alert²⁷ (requires Leather Package)

SE SPORT

 EntuneTM Premium Audio with Navigation¹³ and App Suite¹⁴

SE V6

- Power tilt/slide moonroof (requires Convenience Package)
- · Convenience Package includes
- Auto-dimming rearview mirror with compass
- HomeLink®18 universal transceiver
- Anti-theft system with alarm (requires power tilt/slide moonroof)
- Leather Package and
- Entune[™] Premium JBL® Audio with Navigation¹³ and App Suite¹⁴ and
- Blind Spot Monitor²⁶ with Rear Cross-Traffic Alert²⁷ (requires Convenience Package)

XLE 4-Cyl.

- Entune[™] Premium Audio with Navigation¹³ and App Suite¹⁴ (requires Convenience Package)
- Convenience Package includes
- Auto-dimming rearview mirror with compass
- HomeLink®18 universal transceiver
- Anti-theft system with alarm
- Smart Key System¹⁷ with Push Button Start (requires Entune[™] Premium Audio with Navigation¹³ and App Suite,¹⁴ or Leather Package)
- Leather Package (requires Convenience Package)
- Blind Spot Monitor²⁶ with Rear Cross-Traffic Alert²⁷ (requires Leather Package)
- Entune[™] Premium JBL® Audio with Navigation¹³ and App Suite,¹⁴ and Safety Connect^{®25} (requires Blind Spot Monitor²⁶ with Rear Cross-Traffic Alert²⁷)

XLE V6

- Blind Spot Monitor²⁶ with Rear Cross-Traffic Alert²⁷
- Entune[™] Premium JBL[®] with Navigation¹³ and App Suite;¹⁴ and Safety Connect^{®25} (requires Blind Spot Monitor²⁶ with Rear Cross-Traffic Alert²⁷)

Hybrid LE

No options

Hybrid SE Limited Edition

- Power tilt/slide moonroof (requires Entune™ Premium Audio with Navigation¹³ and App Suite¹⁴)
- Entune[™] Premium Audio with Navigation¹³ and App Suite¹⁴ (requires power tilt/slide moonroof)

Hybrid XLE

- Convenience Package includes
 - HomeLink®18 universal transceiver
 - Anti-theft system with alarm
- Entune[™] Premium Audio with Navigation¹³ and App Suite¹⁴ (requires Convenience Package and Leather Package or power tilt/slide moonroof)
- Power tilt/slide moonroof (requires Entune™ Premium Audio with Navigation¹³ and App Suite¹⁴)
- Leather Package (requires power tilt/slide moonroof)
- Blind Spot Monitor²⁶ with Rear Cross-Traffic Alert²⁷ (requires Leather Package)
- Entune[™] Premium JBL[®] with Navigation¹³ and App Suite,¹⁴ and Safety Connect^{®25} (requires Blind Spot Monitor²⁶ with Rear Cross-Traffic Alert²⁷)

See numbered footnotes in Disclosures section.

Specifications

MECHANICAL AND PERFORMANCE	L 4-CYLINDER	LE 4-CYLINDER	SE, SE SPORT 4-CYLINDER	SE V6	XLE 4-CYLINDER	XLE V6
ngine	2.5-Liter 4-Cylinder DOHC 16-Valve Dual VVT-i; 178 hp @ 6000 rpm; ³⁴	2.5-Liter 4-Cylinder DOHC 16-Valve Dual VVT-i; 178 hp @ 6000 rpm; ³⁴	2.5-Liter 4-Cylinder DOHC 16-Valve Dual VVT-i; 178 hp @ 6000 rpm; ³⁴	3.5-Liter V6 DOHC 24-Valve Dual VVT-i; 268 hp @ 6200 rpm	2.5-Liter 4-Cylinder DOHC 16-Valve Dual VVT-i; 178 hp @ 6000 rpm; ³⁴	3.5-Liter V6 DOHC 24-Valve Dual VVT-i; 268 hp @ 6200 rpm
	170 lbft. @ 4100 rpm	170 lbft. @ 4100 rpm	170 lbft. @ 4100 rpm	248 lbft. @ 4700 rpm	170 lbft. @ 4100 rpm	248 lbft. @ 4700 rpm
GNITION SYSTEM						
Electronic, with Toyota Direct Ignition (TDI)	Standard	Standard	Standard	Standard	Standard	Standard
Ultra Low Emission Vehicle II (ULEV-II) FRANSMISSION	Standard	Standard	Standard	Standard	Standard	Standard
S-speed Electronically Controlled automatic DRIVETRAIN	Transmission with intelligence	(ECT-i) and sequential shift mo	ode (SE model adds paddle shi	fters)		
Front-Wheel Drive BODY CONSTRUCTION	Standard	Standard	Standard	Standard	Standard	Standard
Jnitized body with front and rear inti-vibration sub-frames	Standard	Standard	Standard	Standard	Standard	Standard
MacPherson strut front suspension with gas SE model adds sport-tuned shock absorbe STEERING			ent MacPherson strut rear susp	pension with gas-filled shock	absorbers and stabilizer bar	
Electric Power Steering (EPS); power-assisted rack-and-pinion	Standard	Standard	Standard	Standard	Standard	Standard
urning circle diameter, curb to curb (ft.)	36.7	36.7	36.7	36.7	36.7	36.7
Power-assisted ventilated 11.65-in. front dis	c brakes; solid 11-in. rear disc	brakes with hydraulic brake b	ooster, Electronically Controllec	Braking (ECB) system and	Star Safety System™	
EXTERIOR DIMENSIONS (in.)						
	57.9	57.9	57.9	57.9	57.9	57.9
Overall height, unloaded	57.9 71.7	57.9 71.7	57.9 71.7	57.9 71.7	57.9 71.7	57.9 71.7
Overall height, unloaded Overall width						
Overall height, unloaded Overall width Overall length	71.7	71.7	71.7	71.7	71.7	71.7
Overall height, unloaded Overall width Overall length Wheelbase	71.7 189.2	71.7 189.2	71.7 189.2	71.7 189.2	71.7 189.2	71.7 189.2
Overall height, unloaded Overall width Overall length Wheelbase Ground clearance	71.7 189.2 109.3 6.1	71.7 189.2 109.3 6.1	71.7 189.2 109.3 6.1	71.7 189.2 109.3 6.1	71.7 189.2 109.3 6.1	71.7 189.2 109.3 6.1
Overall height, unloaded Overall width Overall length Wheelbase Ground clearance Track (front/rear)	71.7 189.2 109.3 6.1 62.4/62.0	71.7 189.2 109.3 6.1 62.4/62.0	71.7 189.2 109.3 6.1 62.0/61.6	71.7 189.2 109.3 6.1 62.0/61.6	71.7 189.2 109.3 6.1 62.0/61.6	71.7 189.2 109.3 6.1 62.0/61.6
Overall height, unloaded Overall width Overall length Wheelbase Ground clearance	71.7 189.2 109.3 6.1	71.7 189.2 109.3 6.1	71.7 189.2 109.3 6.1	71.7 189.2 109.3 6.1	71.7 189.2 109.3 6.1	71.7 189.2 109.3 6.1
Overall height, unloaded Overall width Overall length Wheelbase Ground clearance Track (front/rear) Coefficient of drag (Cd) NTERIOR DIMENSIONS (front/rear) (in.)	71.7 189.2 109.3 6.1 62.4/62.0	71.7 189.2 109.3 6.1 62.4/62.0	71.7 189.2 109.3 6.1 62.0/61.6	71.7 189.2 109.3 6.1 62.0/61.6	71.7 189.2 109.3 6.1 62.0/61.6	71.7 189.2 109.3 6.1 62.0/61.6
Overall height, unloaded Overall width Overall width Overall length Wheelbase Ground clearance Track (front/rear) Coefficient of drag (Cd) NTERIOR DIMENSIONS (front/rear) (in.) Head room without moonroof	71.7 189.2 109.3 6.1 62.4/62.0 0.28	71.7 189.2 109.3 6.1 62.4/62.0 0.28	71.7 189.2 109.3 6.1 62.0/61.6 0.28	71.7 189.2 109.3 6.1 62.0/61.6 0.28	71.7 189.2 109.3 6.1 62.0/61.6 0.28	71.7 189.2 109.3 6.1 62.0/61.6 0.28
Overall height, unloaded Overall width Overall length Wheelbase Ground clearance Frack (front/rear) Coefficient of drag (Cd) NTERIOR DIMENSIONS (front/rear) (in.) Head room Without moonroof with moonroof	71.7 189.2 109.3 6.1 62.4/62.0 0.28	71.7 189.2 109.3 6.1 62.4/62.0 0.28	71.7 189.2 109.3 6.1 62.0/61.6 0.28	71.7 189.2 109.3 6.1 62.0/61.6 0.28	71.7 189.2 109.3 6.1 62.0/61.6 0.28 NA 37.9/38.0	71.7 189.2 109.3 6.1 62.0/61.6 0.28
Overall height, unloaded Overall width Overall length Wheelbase Ground clearance Frack (front/rear) Coefficient of drag (Cd) NTERIOR DIMENSIONS (front/rear) (in.) Head room Without moonroof With moonroof Shoulder room	71.7 189.2 109.3 6.1 62.4/62.0 0.28 38.8/38.1 NA 58.0/56.6	71.7 189.2 109.3 6.1 62.4/62.0 0.28 38.8/38.1 37.9/38.0 58.0/56.6	71.7 189.2 109.3 6.1 62.0/61.6 0.28 38.8/38.1 37.9/38.0 58.0/56.6	71.7 189.2 109.3 6.1 62.0/61.6 0.28 38.8/38.1 37.9/38.0 58.0/56.6	71.7 189.2 109.3 6.1 62.0/61.6 0.28 NA 37.9/38.0 58.0/56.6	71.7 189.2 109.3 6.1 62.0/61.6 0.28 NA 37.9/38.0 58.0/56.6
Overall height, unloaded Overall width Overall length Wheelbase Ground clearance Frack (front/rear) Coefficient of drag (Cd) NTERIOR DIMENSIONS (front/rear) (in.) Head room Without moonroof With moonroof Shoulder room dip room	71.7 189.2 109.3 6.1 62.4/62.0 0.28 38.8/38.1 NA 58.0/56.6 54.5/54.5	71.7 189.2 109.3 6.1 62.4/62.0 0.28 38.8/38.1 37.9/38.0 58.0/56.6 54.5/54.5	71.7 189.2 109.3 6.1 62.0/61.6 0.28 38.8/38.1 37.9/38.0 58.0/56.6 54.5/54.5	71.7 189.2 109.3 6.1 62.0/61.6 0.28 38.8/38.1 37.9/38.0 58.0/56.6 54.5/54.5	71.7 189.2 109.3 6.1 62.0/61.6 0.28 NA 37.9/38.0 58.0/56.6 54.5/54.5	71.7 189.2 109.3 6.1 62.0/61.6 0.28 NA 37.9/38.0 58.0/56.6 54.5/54.5
overall height, unloaded overall width overall length wheelbase fround clearance rack (front/rear) coefficient of drag (Cd) NTERIOR DIMENSIONS (front/rear) (in.) lead room without moonroof whoulder room lip room eg room	71.7 189.2 109.3 6.1 62.4/62.0 0.28 38.8/38.1 NA 58.0/56.6	71.7 189.2 109.3 6.1 62.4/62.0 0.28 38.8/38.1 37.9/38.0 58.0/56.6	71.7 189.2 109.3 6.1 62.0/61.6 0.28 38.8/38.1 37.9/38.0 58.0/56.6	71.7 189.2 109.3 6.1 62.0/61.6 0.28 38.8/38.1 37.9/38.0 58.0/56.6	71.7 189.2 109.3 6.1 62.0/61.6 0.28 NA 37.9/38.0 58.0/56.6	71.7 189.2 109.3 6.1 62.0/61.6 0.28 NA 37.9/38.0 58.0/56.6
Overall height, unloaded Overall width Overall width Overall length Wheelbase Ground clearance Frack (front/rear) Coefficient of drag (Cd) NTERIOR DIMENSIONS (front/rear) (in.) Idead room Without moonroof With moonroof Choulder room Ilip room eg room	71.7 189.2 109.3 6.1 62.4/62.0 0.28 38.8/38.1 NA 58.0/56.6 54.5/54.5 41.6/38.9	71.7 189.2 109.3 6.1 62.4/62.0 0.28 38.8/38.1 37.9/38.0 58.0/56.6 54.5/54.5 41.6/38.9	71.7 189.2 109.3 6.1 62.0/61.6 0.28 38.8/38.1 37.9/38.0 58.0/56.6 54.5/54.5 41.6/38.9	71.7 189.2 109.3 6.1 62.0/61.6 0.28 38.8/38.1 37.9/38.0 58.0/56.6 54.5/54.5 41.6/38.9	71.7 189.2 109.3 6.1 62.0/61.6 0.28 NA 37.9/38.0 58.0/56.6 54.5/54.5 41.6/38.9	71.7 189.2 109.3 6.1 62.0/61.6 0.28 NA 37.9/38.0 58.0/56.6 54.5/54.5 41.6/38.9
Overall height, unloaded Overall width Overall length Vheelbase Ground clearance Frack (front/rear) Coefficient of drag (Cd) NTERIOR DIMENSIONS (front/rear) (in.) Head room without moonroof with moonroof Shoulder room dip room eg room VEIGHTS AND CAPACITIES Curb weight (lb.)	71.7 189.2 109.3 6.1 62.4/62.0 0.28 38.8/38.1 NA 58.0/56.6 54.5/54.5	71.7 189.2 109.3 6.1 62.4/62.0 0.28 38.8/38.1 37.9/38.0 58.0/56.6 54.5/54.5	71.7 189.2 109.3 6.1 62.0/61.6 0.28 38.8/38.1 37.9/38.0 58.0/56.6 54.5/54.5	71.7 189.2 109.3 6.1 62.0/61.6 0.28 38.8/38.1 37.9/38.0 58.0/56.6 54.5/54.5	71.7 189.2 109.3 6.1 62.0/61.6 0.28 NA 37.9/38.0 58.0/56.6 54.5/54.5	71.7 189.2 109.3 6.1 62.0/61.6 0.28 NA 37.9/38.0 58.0/56.6 54.5/54.5
Overall height, unloaded Overall width Overall width Overall length Wheelbase Ground clearance Track (front/rear) Coefficient of drag (Cd) NTERIOR DIMENSIONS (front/rear) (in.) Head room without moonroof with moonroof Shoulder room Hip room Leg room VEIGHTS AND CAPACITIES Curb weight (lb.) EPA passenger volume (cu. ft.)	71.7 189.2 109.3 6.1 62.4/62.0 0.28 38.8/38.1 NA 58.0/56.6 54.5/54.5 41.6/38.9	71.7 189.2 109.3 6.1 62.4/62.0 0.28 38.8/38.1 37.9/38.0 58.0/56.6 54.5/54.5 41.6/38.9	71.7 189.2 109.3 6.1 62.0/61.6 0.28 38.8/38.1 37.9/38.0 58.0/56.6 54.5/54.5 41.6/38.9	71.7 189.2 109.3 6.1 62.0/61.6 0.28 38.8/38.1 37.9/38.0 58.0/56.6 54.5/54.5 41.6/38.9	71.7 189.2 109.3 6.1 62.0/61.6 0.28 NA 37.9/38.0 58.0/56.6 54.5/54.5 41.6/38.9	71.7 189.2 109.3 6.1 62.0/61.6 0.28 NA 37.9/38.0 58.0/56.6 54.5/54.5 41.6/38.9
Overall height, unloaded Overall width Overall length Wheelbase Ground clearance Frack (front/rear) Coefficient of drag (Cd) NTERIOR DIMENSIONS (front/rear) (in.) Head room without moonroof with moonroof Shoulder room Hip room Leg room WEIGHTS AND CAPACITIES Curb weight (lb.) EPA passenger volume (cu. ft.) without moonroof	71.7 189.2 109.3 6.1 62.4/62.0 0.28 38.8/38.1 NA 58.0/56.6 54.5/54.5 41.6/38.9 3215 102.7	71.7 189.2 109.3 6.1 62.4/62.0 0.28 38.8/38.1 37.9/38.0 58.0/56.6 54.5/54.5 41.6/38.9 3215 102.7	71.7 189.2 109.3 6.1 62.0/61.6 0.28 38.8/38.1 37.9/38.0 58.0/56.6 54.5/54.5 41.6/38.9 3275/3435 102.7	71.7 189.2 109.3 6.1 62.0/61.6 0.28 38.8/38.1 37.9/38.0 58.0/56.6 54.5/54.5 41.6/38.9 3436	71.7 189.2 109.3 6.1 62.0/61.6 0.28 NA 37.9/38.0 58.0/56.6 54.5/54.5 41.6/38.9	71.7 189.2 109.3 6.1 62.0/61.6 0.28 NA 37.9/38.0 58.0/56.6 54.5/54.5 41.6/38.9
Overall height, unloaded Overall width Overall width Overall length Wheelbase Ground clearance Frack (front/rear) Coefficient of drag (Cd) NTERIOR DIMENSIONS (front/rear) (in.) Read room Without moonroof With moonroof Broulder room Rip room WEIGHTS AND CAPACITIES Curb weight (lb.) EPA passenger volume (cu. ft.) Without moonroof With moonroof With moonroof	71.7 189.2 109.3 6.1 62.4/62.0 0.28 38.8/38.1 NA 58.0/56.6 54.5/54.5 41.6/38.9 3215 102.7 NA	71.7 189.2 109.3 6.1 62.4/62.0 0.28 38.8/38.1 37.9/38.0 58.0/56.6 54.5/54.5 41.6/38.9 3215 102.7 101.3	71.7 189.2 109.3 6.1 62.0/61.6 0.28 38.8/38.1 37.9/38.0 58.0/56.6 54.5/54.5 41.6/38.9 3275/3435	71.7 189.2 109.3 6.1 62.0/61.6 0.28 38.8/38.1 37.9/38.0 58.0/56.6 54.5/54.5 41.6/38.9 3436	71.7 189.2 109.3 6.1 62.0/61.6 0.28 NA 37.9/38.0 58.0/56.6 54.5/54.5 41.6/38.9 3280 NA 101.3	71.7 189.2 109.3 6.1 62.0/61.6 0.28 NA 37.9/38.0 58.0/56.6 54.5/54.5 41.6/38.9 NA 101.3
overall height, unloaded overall width overall length //heelbase iround clearance rack (front/rear) coefficient of drag (Cd) VTERIOR DIMENSIONS (front/rear) (in.) lead room without moonroof with moonroof houlder room lip room eg room //EIGHTS AND CAPACITIES furb weight (lb.) PA passenger volume (cu. ft.) without moonroof with moonroof sargo volume;31 rear seatbacks up (cu. ft.)	71.7 189.2 109.3 6.1 62.4/62.0 0.28 38.8/38.1 NA 58.0/56.6 54.5/54.5 41.6/38.9 3215 102.7 NA 15.4	71.7 189.2 109.3 6.1 62.4/62.0 0.28 38.8/38.1 37.9/38.0 58.0/56.6 54.5/54.5 41.6/38.9 3215 102.7 101.3 15.4	71.7 189.2 109.3 6.1 62.0/61.6 0.28 38.8/38.1 37.9/38.0 58.0/56.6 54.5/54.5 41.6/38.9 3275/3435 102.7 101.3 15.4	71.7 189.2 109.3 6.1 62.0/61.6 0.28 38.8/38.1 37.9/38.0 58.0/56.6 54.5/54.5 41.6/38.9 3436 102.7 101.3 15.4	71.7 189.2 109.3 6.1 62.0/61.6 0.28 NA 37.9/38.0 58.0/56.6 54.5/54.5 41.6/38.9 3280 NA 101.3 15.4	71.7 189.2 109.3 6.1 62.0/61.6 0.28 NA 37.9/38.0 58.0/56.6 54.5/54.5 41.6/38.9 3420 NA 101.3 15.4
Overall height, unloaded Overall width Overall width Overall length Wheelbase Ground clearance Frack (front/rear) Coefficient of drag (Cd) NTERIOR DIMENSIONS (front/rear) (in.) Read room Without moonroof With moonroof Shoulder room Rip room Reg room VEIGHTS AND CAPACITIES Curb weight (lb.) RPA passenger volume (cu. ft.) Without moonroof With moonroof	71.7 189.2 109.3 6.1 62.4/62.0 0.28 38.8/38.1 NA 58.0/56.6 54.5/54.5 41.6/38.9 3215 102.7 NA 15.4 17.0	71.7 189.2 109.3 6.1 62.4/62.0 0.28 38.8/38.1 37.9/38.0 58.0/56.6 54.5/54.5 41.6/38.9 3215 102.7 101.3 15.4 17.0	71.7 189.2 109.3 6.1 62.0/61.6 0.28 38.8/38.1 37.9/38.0 58.0/56.6 54.5/54.5 41.6/38.9 3275/3435 102.7 101.3 15.4 17.0	71.7 189.2 109.3 6.1 62.0/61.6 0.28 38.8/38.1 37.9/38.0 58.0/56.6 54.5/54.5 41.6/38.9 3436 102.7 101.3 15.4 17.0	71.7 189.2 109.3 6.1 62.0/61.6 0.28 NA 37.9/38.0 58.0/56.6 54.5/54.5 41.6/38.9 3280 NA 101.3 15.4 17.0	71.7 189.2 109.3 6.1 62.0/61.6 0.28 NA 37.9/38.0 58.0/56.6 54.5/54.5 41.6/38.9 3420 NA 101.3 15.4 17.0
Overall height, unloaded Overall width Overall width Overall length Wheelbase Ground clearance Track (front/rear) Coefficient of drag (Cd) NTERIOR DIMENSIONS (front/rear) (in.) Head room without moonroof with moonroof Shoulder room Hip room Leg room WEIGHTS AND CAPACITIES Curb weight (lb.) EPA passenger volume (cu. ft.) without moonroof Cargo volume; rear seatbacks up (cu. ft.) Full tank (gal.) Seating capacity	71.7 189.2 109.3 6.1 62.4/62.0 0.28 38.8/38.1 NA 58.0/56.6 54.5/54.5 41.6/38.9 3215 102.7 NA 15.4	71.7 189.2 109.3 6.1 62.4/62.0 0.28 38.8/38.1 37.9/38.0 58.0/56.6 54.5/54.5 41.6/38.9 3215 102.7 101.3 15.4	71.7 189.2 109.3 6.1 62.0/61.6 0.28 38.8/38.1 37.9/38.0 58.0/56.6 54.5/54.5 41.6/38.9 3275/3435 102.7 101.3 15.4	71.7 189.2 109.3 6.1 62.0/61.6 0.28 38.8/38.1 37.9/38.0 58.0/56.6 54.5/54.5 41.6/38.9 3436 102.7 101.3 15.4	71.7 189.2 109.3 6.1 62.0/61.6 0.28 NA 37.9/38.0 58.0/56.6 54.5/54.5 41.6/38.9 3280 NA 101.3 15.4	71.7 189.2 109.3 6.1 62.0/61.6 0.28 NA 37.9/38.0 58.0/56.6 54.5/54.5 41.6/38.9 3420 NA 101.3 15.4
Overall height, unloaded Overall width Overall width Overall length Wheelbase Ground clearance Frack (front/rear) Coefficient of drag (Cd) NTERIOR DIMENSIONS (front/rear) (in.) Head room Without moonroof With moonroof Ghoulder room Hip room Hip room Heg room VEIGHTS AND CAPACITIES Curb weight (lb.) HPA passenger volume (cu. ft.) Without moonroof Cargo volume; 1 rear seatbacks up (cu. ft.) Full tank (gal.) Feating capacity FIRES	71.7 189.2 109.3 6.1 62.4/62.0 0.28 38.8/38.1 NA 58.0/56.6 54.5/54.5 41.6/38.9 3215 102.7 NA 15.4 17.0	71.7 189.2 109.3 6.1 62.4/62.0 0.28 38.8/38.1 37.9/38.0 58.0/56.6 54.5/54.5 41.6/38.9 3215 102.7 101.3 15.4 17.0	71.7 189.2 109.3 6.1 62.0/61.6 0.28 38.8/38.1 37.9/38.0 58.0/56.6 54.5/54.5 41.6/38.9 3275/3435 102.7 101.3 15.4 17.0	71.7 189.2 109.3 6.1 62.0/61.6 0.28 38.8/38.1 37.9/38.0 58.0/56.6 54.5/54.5 41.6/38.9 3436 102.7 101.3 15.4 17.0	71.7 189.2 109.3 6.1 62.0/61.6 0.28 NA 37.9/38.0 58.0/56.6 54.5/54.5 41.6/38.9 3280 NA 101.3 15.4 17.0	71.7 189.2 109.3 6.1 62.0/61.6 0.28 NA 37.9/38.0 58.0/56.6 54.5/54.5 41.6/38.9 3420 NA 101.3 15.4 17.0
Overall height, unloaded Overall width Overall width Overall length Wheelbase Ground clearance Track (front/rear) Coefficient of drag (Cd) NTERIOR DIMENSIONS (front/rear) (in.) Head room without moonroof with moonroof Shoulder room Hip room Leg room WEIGHTS AND CAPACITIES Curb weight (lb.) EPA passenger volume (cu. ft.) without moonroof with moonroof cargo volume;31 rear seatbacks up (cu. ft.) fuel tank (gal.) Seating capacity TIRES Type All-Season	71.7 189.2 109.3 6.1 62.4/62.0 0.28 38.8/38.1 NA 58.0/56.6 54.5/54.5 41.6/38.9 3215 102.7 NA 15.4 17.0	71.7 189.2 109.3 6.1 62.4/62.0 0.28 38.8/38.1 37.9/38.0 58.0/56.6 54.5/54.5 41.6/38.9 3215 102.7 101.3 15.4 17.0	71.7 189.2 109.3 6.1 62.0/61.6 0.28 38.8/38.1 37.9/38.0 58.0/56.6 54.5/54.5 41.6/38.9 3275/3435 102.7 101.3 15.4 17.0	71.7 189.2 109.3 6.1 62.0/61.6 0.28 38.8/38.1 37.9/38.0 58.0/56.6 54.5/54.5 41.6/38.9 3436 102.7 101.3 15.4 17.0	71.7 189.2 109.3 6.1 62.0/61.6 0.28 NA 37.9/38.0 58.0/56.6 54.5/54.5 41.6/38.9 3280 NA 101.3 15.4 17.0	71.7 189.2 109.3 6.1 62.0/61.6 0.28 NA 37.9/38.0 58.0/56.6 54.5/54.5 41.6/38.9 3420 NA 101.3 15.4 17.0
Overall height, unloaded Overall width Overall width Overall length Wheelbase Ground clearance Track (front/rear) Coefficient of drag (Cd) NTERIOR DIMENSIONS (front/rear) (in.) Head room without moonroof with moonroof Shoulder room Hip room Leg room WEIGHTS AND CAPACITIES Curb weight (lb.) EPA passenger volume (cu. ft.) without moonroof with moonroof Cargo volume;31 rear seatbacks up (cu. ft.) Fuel tank (gal.) Geating capacity TIRES	71.7 189.2 109.3 6.1 62.4/62.0 0.28 38.8/38.1 NA 58.0/56.6 54.5/54.5 41.6/38.9 3215 102.7 NA 15.4 17.0 5	71.7 189.2 109.3 6.1 62.4/62.0 0.28 38.8/38.1 37.9/38.0 58.0/56.6 54.5/54.5 41.6/38.9 3215 102.7 101.3 15.4 17.0 5	71.7 189.2 109.3 6.1 62.0/61.6 0.28 38.8/38.1 37.9/38.0 58.0/56.6 54.5/54.5 41.6/38.9 3275/3435 102.7 101.3 15.4 17.0 5	71.7 189.2 109.3 6.1 62.0/61.6 0.28 38.8/38.1 37.9/38.0 58.0/56.6 54.5/54.5 41.6/38.9 3436 102.7 101.3 15.4 17.0 5	71.7 189.2 109.3 6.1 62.0/61.6 0.28 NA 37.9/38.0 58.0/56.6 54.5/54.5 41.6/38.9 3280 NA 101.3 15.4 17.0 5	71.7 189.2 109.3 6.1 62.0/61.6 0.28 NA 37.9/38.0 58.0/56.6 54.5/54.5 41.6/38.9 3420 NA 101.3 15.4 17.0 5
Overall height, unloaded Overall width Overall length Wheelbase Ground clearance Frack (front/rear) Coefficient of drag (Cd) NTERIOR DIMENSIONS (front/rear) (in.) Head room without moonroof with moonroof Choulder room Hip room Leg room WEIGHTS AND CAPACITIES Curb weight (lb.) EPA passenger volume (cu. ft.) without moonroof with moonroof cargo volume;31 rear seatbacks up (cu. ft.) Fuel tank (gal.) Seating capacity FIRES Type All-Season Spare	71.7 189.2 109.3 6.1 62.4/62.0 0.28 38.8/38.1 NA 58.0/56.6 54.5/54.5 41.6/38.9 3215 102.7 NA 15.4 17.0 5 Standard Standard	71.7 189.2 109.3 6.1 62.4/62.0 0.28 38.8/38.1 37.9/38.0 58.0/56.6 54.5/54.5 41.6/38.9 3215 102.7 101.3 15.4 17.0 5	71.7 189.2 109.3 6.1 62.0/61.6 0.28 38.8/38.1 37.9/38.0 58.0/56.6 54.5/54.5 41.6/38.9 3275/3435 102.7 101.3 15.4 17.0 5	71.7 189.2 109.3 6.1 62.0/61.6 0.28 38.8/38.1 37.9/38.0 58.0/56.6 54.5/54.5 41.6/38.9 3436 102.7 101.3 15.4 17.0 5	71.7 189.2 109.3 6.1 62.0/61.6 0.28 NA 37.9/38.0 58.0/56.6 54.5/54.5 41.6/38.9 3280 NA 101.3 15.4 17.0 5	71.7 189.2 109.3 6.1 62.0/61.6 0.28 NA 37.9/38.0 58.0/56.6 54.5/54.5 41.6/38.9 3420 NA 101.3 15.4 17.0 5

Hybrid Specifications

MECHANICAL AND PERFORMANCE	HYBRID LE	HYBRID SE LIMITED EDITION	HYBRID XLE
Engine	Hybrid engine: 2.5-Liter 4-Cylinder DOHC 16-Valve Dual WT-i, EV ²⁹ and ECO Modes; 200 hybrid system net hp (149 kW)	Hybrid engine: 2.5-Liter 4-Cylinder DOHC 16-Valve Dual VVT-i, EV ²⁹ and ECO Modes; 200 hybrid system net hp (149 kW)	Hybrid engine: 2.5-Liter 4-Cylinder DOHC 16-Valve Dual VVT-i, EV ²⁹ and ECO Modes; 200 hybrid system net hp (149 kW)
IGNITION SYSTEM	,		200 (γ,2002 2,2000) (ε το του,
Electronic, with Toyota Direct Ignition (TDI) EMISSION RATING	Standard	Standard	Standard
Advanced Technology Partial Zero Emission Vehicle (AT-PZEV)36 ELECTRIC MOTOR	Standard	Standard	Standard
Motor Type	Permanent magnet AC synchronous motor	Permanent magnet AC synchronous motor	Permanent magnet AC synchronous motor
/oltage	650V maximum	650V maximum	650V maximum
FRACTION BATTERY			
Гуре	Sealed Nickel-Metal Hydride (Ni-MH) ³⁷	Sealed Nickel-Metal Hydride (Ni-MH) ³⁷	Sealed Nickel-Metal Hydride (Ni-MH) ³⁷
/oltage FRANSMISSION	244.8V maximum	244.8V maximum	244.8V maximum
Electronically controlled Continuously Variable Transmission (ECVT) DRIVETRAIN	Standard	Standard	Standard
Front-Wheel Drive	Standard	Standard	Standard
Unitized body with front and rear anti-vibration sub-frames	Standard	Standard	Standard
MacPherson strut front suspension with gas-filled shock absorbers and stabi	lizer bar; dual-link independent MacPherson strut rear s	uspension with gas-filled shock absorbers and	stabilizer bar
Electric Power Steering (EPS); power-assisted rack-and-pinion	Standard	Standard	Standard
Turning circle diameter, curb to curb (ft.)	36.7	36.7	36.7
BRAKES			
Power-assisted ventilated 11.65-in. front disc brakes; solid 11-in. rear disc br EXTERIOR DIMENSIONS (in.)	rakes with hydraulic brake booster, Electronically Contro	lled Braking (ECB) system, integrated regenera	tive braking and Star Safety System™
Overall height, unloaded	57.9	57.9	57.9
Overall width	71.7	71.7	71.7
Overall length	189.2	189.2	189.2
Nheelbase	109.3	109.3	109.3
Ground clearance	6.1	6.1	6.1
Track (front/rear)	62.4/62.0	62.0/61.6	62.0/61.6
Coefficient of drag (Cd) INTERIOR DIMENSIONS (front/rear) (in.)	0.27	0.27	0.27
Head room without moonroof with moonroof	38.8/38.1 NA	38.8/38.1 37.9/38.0	38.8/38.1 37.9/38.0
Shoulder room	58.0/56.6	58.0/56.6	58.0/56.6
Hip room	54.5/54.5	54.5/54.5	54.5/54.5
Leg room	41.6/38.9	41.6/38.9	41.6/38.9
WEIGHTS AND CAPACITIES			
Curb weight (lb.)	3450	3545	3545
EPA passenger volume (cu. ft.)	100.7	100.7	100.7
without moonroof with moonroof	102.7 NA	102.7 101.3	102.7 101.3
Cargo volume; ³¹ rear seatbacks up (cu. ft.)	13.1	13.1	13.1
Fuel tank (gal.)	17.0	17.0	17.0
Seating capacity	5	5	5
TIRES			
Type; All-Season	Standard	Standard	Standard
Spare; Temporary	Standard	Standard	Standard
MILEAGE ESTIMATES (mpg city/highway/combined) ³⁵			
	43/39/41	40/38/40	40/38/40
			See numbered footnotes in Disclosures se

CARS BUILT FOR THE WAY YOU LIVE

At Toyota, we build cars for how you live. From building advanced safety features designed to help prevent crashes to driving cross-country to understand how we can make your driving experience better, our work starts with understanding your needs. Building cars for how you live also means thinking about tomorrow—from fuel efficiency and environmental innovations, to things beyond cars, like a bicycle that you can control with your mind. And because what we learn building cars can help improve lives in other places, we do things like help communities rebuild their homes quickly after a disaster and work with soup kitchens to help them serve more people faster. Toyota. Built for how you live. Together we are going places.

DISCLOSURES

1. Toyota strives to build vehicles to match customer interest and thus they typically are built with popular options and option packages. Not all options/packages are available separately and some may not be available in all regions of the country. See toyota.com for information about options/ packages commonly available in your area. If you would prefer a vehicle without any or with different options, contact your dealer to check for current availability or the possibility of placing a special order. 2. See Packages and Options section in the previous pages of this brochure for availability, details and requirements. 3. V6 only. 4. EntuneTM is a trademark of Toyota Motor Corporation. Always drive safely, obey traffic laws and focus on the road while driving. Services vary by phone/carrier. Functionality depends on many factors. Services subject to change. For enrollment and more details, see toyota.com/entune. 5. May not be compatible with all mobile phones, MP3/WMA players and like models. 6. iPod® and iPhone® are registered trademarks of Apple Inc. All rights reserved. 7. Advanced voice recognition capabilities vary by head unit. 8. Apps/services vary by phone/carrier; functionality depends on many factors. Select apps use large amounts of data; you are responsible for charges. Apps and services subject to change. See toyota.com/entune for details. 9. Concentrating on the road should always be your first priority while driving. Do not use the hands-free phone system if it will distract you. The Bluetooth® word mark and logos are registered trademarks owned by Bluetooth SIG, Inc. and any use of such marks by Toyota is under license. A compatible Bluetooth®-enabled phone must first be paired. Phone performance depends on software, coverage and carrier. 10. 4-cylinder only. 11. SiriusXM services require a subscription after 90-day trial period. Subscriptions governed by SiriusXM Customer Agreement available at www.siriusxm.com. If you decide to continue your SiriusXM service at the end of your complimentary trial, the plan you choose will automatically renew and bill at then-current rates until you call 1-866-635-2349 to cancel. Fees and programming subject to change. Available only to those at least 18 years of age in the 48 contiguous United States and D.C. 12. Be sure to obey traffic regulations and maintain awareness of road and traffic conditions at all times, HD Radio™ Technology manufactured under license from iBiquity Digital Corporation U.S. and Foreign Patents. HD Radio™ and the HD. HD Radio, and "Arc" logos are proprietary trademarks of iBiquity Digital Corporation U.S. and Foreign Patents. HD Radio™ and the HD. HD Radio, and "Arc" logos are proprietary trademarks of iBiquity Digital Corporation U.S. and Foreign Patents. traffic regulations and maintain awareness of road and traffic conditions at all times. Availability and accuracy of the information provided by the navigation system is dependent upon many factors. Use common sense when relying on information provided. Services and programming subject to change. Services not available in every city or roadway: updates may be available at an additional cost from your dealer. See your Navigation System Owner's Manual for details. 14. Be sure to obey traffic regulations and maintain awareness of road and traffic conditions at all times. Apps/services vary by phone/carrier: functionality depends on many factors. Select apps use large amounts of data; you are responsible for all charges. Apps and services subject to change. See toyota.com/entune for details. 15. PANDORA® the PANDORA® the Pandora trade dress are trademarks or registered trademarks of Pandora Media, Inc., used with permission. 16. The backup camera does not provide a comprehensive view of the rear area of the vehicle. You should also look around outside your vehicle and use your mirrors to confirm rearward clearance. Cold weather will limit effectiveness and view may become cloudy. 17. The Smart Key System may interfere with some pacemakers or cardiac defibrillators. If you have one of these medical devices, please talk to your doctor to see if you should deactivate this system. 18. HomeLink® is a registered trademark of Johnson Controls, Inc. 19. Vehicle Stability Control (VSC) is an electronic system designed to help the driver maintain vehicle control under adverse conditions. It is not a substitute for safe driving practices. Factors including speed, road conditions and driver steering input can all affect whether VSC will be effective in preventing a loss of control. Please see your Owner's Manual for further details. 20. Brake Assist is designed to help the driver take full advantage of the benefits of ABS. It is not a substitute for safe driving practices. Braking effectiveness also depends on proper brake-system maintenance and tire and road conditions. 21. Smart Stop Technology® operates only in the event of certain simultaneous brake and accelerator pedal applications. When engaged, the system will reduce power to help the brakes bring the vehicle to a stop. Factors including speed, road conditions and driver input can all impact stopping distance. Smart Stop Technology® is not a substitute for safe and attentive driving and does not guarantee instant stopping. Please see your Owner's Manual for further details. 22. All the airbag (AB) systems are Supplemental Restraint Systems. All ABs (if installed) are designed to inflate only under certain conditions and in certain types of severe collisions; frontal and knee ABs typically inflate in frontal collisions; side and side curtain ABs in side collisions; Roll-Sensing Curtain ABs at a severe tilt degree. roll or lateral G-force. In all other accidents, the ABs will not inflate. To decrease the risk of injury from an inflating AB, always wear seatbelts, sit upright in the middle of the seat as far back as possible and do not lean against the door. Do not put objects in front of an AB or around the seatback. Do not use a rearward-facing child seat in any front passenger seat. The force of an inflating AB may cause serious injury or death. See your Owner's Manual for further information/warnings. 23. Whiolash-Injury-Lessening front seats can help reduce the severity of whiplash injury in certain rear-end collisions. 24. The Toyota Tire Pressure Monitor alerts the driver when tire pressure is critically low. For optimal tire wear and performance. tire pressure should be checked regularly with a gauge; do not rely solely on the monitor system. See your Owner's Manual for details. 25. Contact with the Safety Connect® response center is dependent upon cellular connection availability and GPS satellite signal reception, which can limit the ability to reach the response center or receive emergency service support. Enrollment and Subscription Service Agreement required. One-year trial subscription available only with new vehicle purchase of Safety Connect®-equipped vehicles. Additional subscription terms available; charges vary by subscription term selected. 26. Do not rely exclusively on the Blind Spot Monitor. Always look over your shoulder and use your turn signal. There are several limitations to the function, detection, range and clarity of the monitor. For a complete list of limitations and directions regarding use of the monitor, please see the Owner's Manual. 27. Do not rely exclusively on the Rear Cross-Traffic Alert system. Always look over your shoulder and use your mirrors to confirm rear clearance. There are limitations to the function, detection, range and clarity of the system. To learn more, see your Owner's Manual. 28. The engine immobilizer is a state-of-the-art anti-theft system. When you insert your key into the ignition switch, the key transmits an electronic code to the vehicle. The engine will only start if the code in the transponder chip inside the key matches the code in the vehicle's immobilizer. Because the transponder chip is embedded in the key, it can be costly to replace. If you lose a key, your Toyota dealer can help, or you can find a qualified independent locksmith to replace your key or perform high-security key services at www.aloa.org. 29. HomeLink® is a registered trademark of Johnson Controls, Inc. 30. This floor mat was designed specifically for use in your model and model year vehicle and SHOULD NOT be used in any other vehicle. To avoid potential interference with pedal operation, each mat must be secured with retention hooks/clips. Do not install a floor mat on top of an existing floor mat. 31. Cargo and load capacity limited by weight and distribution. 32. Available for vehicles with factory remote keyless entry. 33. Available for vehicles with factory security. 34. In certain areas, 4-cylinder models are equipped as Partial Zero Emission Vehicles (PZEV). Equipment causes nominal reduction in horsepower (from 178 hp to 173 hp) and torque (from 170 lb.-ft. to 165 lb.-ft.). For Camry 4-cylinder models certified as Partial Zero Emission Vehicles (PZEV), all emissions components are covered for 15 years or 150,000 miles, whichever occurs first, for performance or defect. 35. 2014 EPA-estimated mileage. Actual mileage will vary. 36. AT-PZEV rated by the California Air Resources Board. Meets Tier-2/Bin-3 Federal emissions standard. For more information please visit www.arb.ca.gov. 37. Hybrid vehicle battery expected life is 150,000 miles based on laboratory bench testing.

WARRANTIES

Every Toyota Car, Truck and SUV is built to exceptional standards. And that's not idle boasting. We back it up with these Limited Warranty Coverages:

Basic: 36 months/36,000 miles (all components other than normal wear and maintenance items).

Powertrain: 60 months/60,000 miles (engine, transmission/transaxle, drive system, seatbelts and airbags).

Rust-Through: 60 months/unlimited miles (corrosion perforation of sheet metal).

Emissions: Coverages vary under Federal and California regulations. Refer to applicable *Warranty and Maintenance Guide* for details.

Accessories: For Genuine Toyota Accessories purchased at the time of the new vehicle purchase, the Toyota Accessory Warranty coverage is in effect for 36 months/36,000 miles from the vehicle's in-service date, which is the same coverage as the Toyota New Vehicle Limited Warranty.

Toyota strives to build vehicles to match customer interest and thus they typically are built with popular options and option packages. Not all options/packages are available separately and some may not be available in all regions of the country. See toyota.com for information about options/packages commonly available in your area. If you would prefer a vehicle without any or with different options, contact your dealer to check for current availability or the possibility of placing a special order.

For Genuine Toyota Accessories purchased after the new vehicle purchase the coverage is 12 months, regardless of mileage, from the date the accessory was installed on the vehicle, or the remainder of any applicable new vehicle warranty, whichever provides greater coverage, with the exception of car covers. Car covers are warranted for 12 months from the date of purchase and do not assume any coverage under the Toyota New Vehicle Limited Warranty. You may be eligible for transportation assistance if it's necessary that your vehicle be kept overnight for repairs covered under warranty. Please see your authorized Toyota dealership for further details.

For complete details about Toyota's warranties, please visit www.toyota.com, refer to the applicable *Warranty and Maintenance Guide* or see your Toyota dealer.

Some vehicles are shown with available equipment. Seatbelts should be worn at all times. For details on vehicle specifications, standard features and available equipment in your area, contact your Toyota dealer. A vehicle with particular equipment may not be available at the dealership. Ask your Toyota dealer to help locate a specifically equipped vehicle.

All information presented herein is based on data available at the time of posting, is subject to change without notice and pertains specifically to mainland U.S.A. vehicles only. Prototypes shown. Actual production vehicles may vary.