

## **OUR MOST** CAPABLE **HEAVY-DUTY PICKUP.**

Its name - stamped front and center. A daily reminder of the inherent strength that defines Ford F-Series Super Duty® pickup. When productivity is your lifeblood, this is your tool. From F-250 to F-450, in work-ready XL to luxurious LIMITED, this truck's work ethic is legendary. The available TREMOR® Off-Road Package, which can be outfitted to include an available 12,000-lb. capacity Ford Performance Parts winch by WARN, only adds to the storied heritage of Super Duty capability. Our dedication to Built Ford Tough® fundamentals has produced this: our most capable heavy-duty pickup. And this: F-Series. America's best-selling trucks!

**BEST-IN-CLASS<sup>2</sup>** 7,850 LBS. MAX. AVAILABLE PAYLOAD<sup>3</sup>

**BEST-IN-CLASS** 45,300 LBS.

MAX. AVAILABLE GCWR<sup>4</sup>

**BEST-IN-CLASS** 475

MAX. AVAILABLE HORSEPOWER<sup>5</sup>

37,000 LBS. MAX. AVAILABLE TOWING<sup>6</sup>

BEST MAX. AVAILABLE CONVENTIONAL TOWING<sup>7</sup> 24,200 LBS.

1,050 LB.-FT.

MAX. AVAILABLE TORQUE<sup>5</sup>





with diesel engine (not shown). Max. towing varies based on cargo, vehicle configuration, accessories and number of passengers. 7. Max. conventional tow rating of 24,200 lbs. available on F-450 Crew Cab with diesel engine. Max. towing varies based on cargo, vehicle configuration, accessories and number of passengers. 8. Additional charge.

Horsepower, torque, payload and towing are independent attributes and may not be achieved simultaneously. Vehicle imagery throughout this brochure may be computer-generated and may include available and aftermarket equipment.



## TENACIOUS ICOUS ICORQUE.

In heavy-duty trucks, torque is the name of the game. And Super Duty® pickup has made a name for itself with stump-pulling torque and horsepower from our available 6.7L Power Stroke® V8 Turbo Diesel and available 7.3L V8 gas engines. They join the standard 6.2L V8 gas on F-250 and F-350 to form an incredibly robust engine lineup. All 3 powerplants, along with an available TorqShift® 10-speed automatic transmission and the TorqShift-G 6-speed automatic, are engineered and built by Ford. So whichever Built Ford Tough® powertrain you choose, it's designed to work seamlessly with Super Duty chassis components and vehicle calibrations. Letting you focus on building a better world, one project at a time.

### 6.7L V8 TURBO DIESEL

BEST-IN-CLASS
MAX. AVAILABLE HORSEPOWER

1,050 LB.-FT. TORQUE 475 HP

### 7.3L V8 GAS ENGINE

BEST GAS MAX. AVAILABLE TORQUE & HORSEPOWER IN THE CLASS

475 LB.-FT. TORQUE

### 6.7L POWER STROKE V8 TURBO DIESEL

1,050 LB.-FT. MAX. TORQUE | 475 MAX. HORSEPOWER

"You can't help but be awed by its 1,050 lb.-ft. of torque," Autotrader says Autotrader.

A 36,000-psi fuel-injection system helps it optimize combustion and provide excellent throttle response. Forged-steel pistons provide high firing pressure capability and less friction for improved durability. A turbocharger with fully electronic vane actuator helps cold-weather performance, while the grille design ensures plenty of airflow to help keep things cool.

### 7.3L 2-VALVE V8 GAS

475 LB.-FT. MAX. TORQUE | 430 MAX. HORSEPOWER

Built from the ground up as a dedicated truck engine, this beast is the largest displacement V8 engine in the class. To help maintain optimum engine performance, its stout design features: cast-iron engine block construction; a forged-steel crankshaft; carbon-nitrided needle bearings in the valvetrain; robust pistons and ring packs with anti-wear coatings; piston cooling jets; and a variable-displacement oil pump located in the pan. Tough lives here.

### 6.2L 2-VALVE V8 GAS

430 LB.-FT. MAX. TORQUE | 385 MAX. HORSEPOWER

By supplying working power throughout the rpm range, the 6.2L V8 delivers an exceptional combination of driveability, hauling and towing performance. Dual-equal variable cam timing phases the intake- and exhaust-valve opening and closing events simultaneously to help optimize low-end torque and peak horsepower.

F-350 DRW LARIAT™ CREW CAB 4x4. Iconic Silver Metallic. Available Chrome Package. Available equipment. (Max. Conventional Towing of 21,200 lbs. when equipped with the available diesel engine.)

From 2020 Ford F-Series Super Duty Review on Autotrader. Autotrader is a registered trademark and used with permission.
 Horsepower and torque are independent attributes and may not be achieved simultaneously.

# PURPOSEFUL POWER DELIVERY

### TORQSHIFT® 10-SPEED **AUTOMATIC TRANSMISSION**

In the unforgiving landscapes where Super Duty® pickup excels, smooth and efficient power delivery provides the strength and capability to get the job done. Our robust, available TorqShift 10-speed automatic, which can be paired with all 3 engines, is calibrated specifically for heavy-duty work. With a tall 4.615 1st-gear ratio producing outstanding starting torque, the 10-speed also offers a wide range of overdrive gears. A state-of-the-art hydraulic control system supplies smooth, fast shifts and exceptional gear selection.





### SELECTABLE DRIVE MODES

Match your mode to the road with Tow/Haul, Deep Snow/ Sand, Slippery, Normal and Eco. The available TREMOR® Off-Road Package adds a Rock Crawl drive mode.

### LIVE-DRIVE PTO PROVISION

With stationary- and mobile-mode operations, the available PTO provision can power snow plows, generators, sprayer pumps and more. Directly linked to the engine crankshaft, the PTO output gear delivers power anytime the engine is running – whether the truck is moving or not. The available diesel powertrain includes split-shaft capability, which allows for the operation of multiple

accessories at the same time when the truck is stopped.

**AVAILABLE POWER** TAKEOFF (PTO) OUTPUT UP TO

300 LB.-FT.

This de the Money

F-250 KING RANCH® CREW CAB 4x4. Antimatter™ Blue/Stone Gray Metallic two-tone. Available 5th-Wheel/Gooseneck Trailer Tow Prep Package Available equipment.

1. Stationary-mode PTO max. torque ratings: 300 lb.-ft. on diesel, 250 lb.-ft. on gas. Mobile-mode PTO max. torque ratings: 200 lb.-ft. on diesel, 125 lb.-ft. on 7.3L gas, 115 lb.-ft. on 6.2L gas.

## RISE ABOVE.

TACKLE TOUGH TERRAIN IN TREMOR®



31.7° APPROACH ANGLE

With an impressive 10.8" of ground clearance, the available TREMOR Off-Road Package can turn your Super Duty® pickup into an incredibly capable off-road machine. Without compromising any of its heavy-duty capability (max. available towing of 21,900 lbs.¹ and max. available payload of 4,210 lbs.²), a TREMOR equipped Super Duty adds rock crawling, steep hill climbs, and mud bogging to its already formidable list of skills. Raise your XLT through PLATINUM® model to the next level with the available TREMOR Off-Road Package.

**GNARLY 35" DIAMETER OFF-ROAD TIRES** 

AVAILABLE FORD PERFORMANCE PARTS WINCH BY WARN®

TRAIL CONTROL™

LIMITED-SLIP FRONT DIFFERENTIAL

**ELECTRONIC-LOCKING REAR DIFFERENTIAL** 

EXCLUSIVE ROCK CRAWL DRIVE MODE

F-250 LARIAT™ CREW CAB 4x4. Antimatter™ Blue Metallic. Available LARIAT Black and TREMOR Off-Road Packages. Available equipment. (Max. Gooseneck Towing 16,200 lbs. and Max. Payload 2,780 lbs. when equipped with the 6.75′ box, the available 7.3L gas engine, and the available TREMOR Off-Road Package.)

1. Max. gooseneck tow rating of 21,900 lbs. available on F-350 SRW Crew Cab 4x4 with 6.75′ box, 6.7L diesel engine and available TREMOR Off-Road Package (not shown). Max. towing varies based on cargo, vehicle configuration, accessories and number of passengers.







2. Max. payload rating of 4,210 lbs. available on F-350 SRW Crew Cab 4x4 with 6.75' box, 7.3L gas engine and available TREMOR Off-Road Package (not shown). Max. payload varies and is based on accessories and vehicle configuration. See label on door jamb for carrying capacity of a specific vehicle. 3. Always determine the water depth before attempting a crossing and proceed slowly. Refer to your owner's manual for detailed information regarding driving through water. Always consult the owner's manual before off-road driving, know your terrain and trail difficulty, and use appropriate safety gear.

Payload and towing are independent attributes and may not be achieved simultaneously.







TOWIT.
TONSOFIT.

A Super Duty® pickup isn't just built to a number. It's designed, engineered and tested so you can tow up to 37,000 lbs! with confidence. Available electronically controlled hydraulic steering and available adaptive steering help make it easier to control and drive, especially when towing heavy loads. Standard Trailer Sway Control helps keep truck and trailer in line. The available Ultimate Trailer Tow Camera System includes 5 cameras (views shown at right) to monitor all the action, plus classexclusive Pro Trailer Backup Assist™ with Trailer Reverse Guidance<sup>2</sup> makes parking your trailer as simple as turning a knob, once programmed.3



The zoom feature of this view is particularly helpful when connecting a 5th-wheel or gooseneck trailer.



TRAILER REVERSE GUIDANCE VIEW Automatically switches between side and rear camera views to show you what's most relevant while backing up any trailer – including 5th-wheel and gooseneck – and provides screen graphics to help guide you.



The front, rear and sideview mirror cameras of this system allow you to toggle through the following views: front and rear normal, front and rear split-view, and front and rear normal + 360.

F-350 PLATINUM® CREW CAB 4x4. Antimatter™ Blue Metallic. Available FX4 Off-Road Package. Available equipment and aftermarket accessories. (Max. Conventional Towing of 20,000 lbs. when equipped with the 8' box and available diesel engine.)

1. Max. gooseneck tow rating of 37,000 lbs. available on F-450 Regular Cab 4x2 with diesel engine (not shown). Max. towing varies based on cargo, vehicle configuration,

accessories and number of passengers. 2. Driver-assist features are supplemental and do not replace the driver's attention, judgment and need to control the vehicle. It does not replace safe driving. See owner's manual for details and limitations. 3. Please consult your owner's manual or Pro Trailer Backup Assist Quick Start Guide for information on setting up your trailer.



From the work site to the highway, we can all use more confidence at the wheel. That's why the F-Series Super Duty® pickup offers an extensive, well-rounded collection of standard and available driver-assist technologies. These advanced features are about supplementing your driving skills! Helping you feel confidently in command at the wheel.

### F-350 PLATINUM® CREW CAB 4x4. Star White Metallic Tri-coat. Available TREMOR® Off-Road Package. Available and aftermarket equipment. 1 Driver-assist features are supplemental and do not replace safe driver's attention, judgment and need to control the vehicle. It does not replace safe driving.

1. Driver-assist features are supplemental and do not replace the driver's attention, judgment and need to control the vehicle. It does not replace safe driving. See owner's manual for details and limitations. 2. Additional charge.

### FORD CO-PILOT360™ TECHNOLOGY

- STANDARD AUTOLAMP
  (AUTOMATIC ON/OFF HEADLAMPS)
- STANDARD HILL START ASSIST
- STANDARD REAR VIEW CAMERA
  WITH DYNAMIC HITCH ASSIST
- STANDARD TRAILER SWAY CONTROL
- AVAILABLE ADAPTIVE CRUISE CONTROL
- AVAILABLE ADAPTIVE STEERING
- **AVAILABLE AUDIBLE LANE DEPARTURE WARNING**
- AVAILABLE AUTO HIGH-BEAM HEADLAMPS
- AVAILABLE BLIS® (BLIND SPOT INFORMATION SYSTEM)
  WITH TRAILER COVERAGE AND CROSS-TRAFFIC ALERT
- AVAILABLE LANE-KEEPING ALERT WITH DRIVER ALERT SYSTEM
- AVAILABLE PRE-COLLISION ASSIST
  WITH AUTOMATIC EMERGENCY BRAKING
- AVAILABLE RAIN-SENSING WINDSHIELD WIPERS
- AVAILABLE REVERSE SENSING SYSTEM
- AVAILABLE ULTIMATE TRAILER TOW CAMERA SYSTEM
- AVAILABLE VOICE-ACTIVATED TOUCHSCREEN NAVIGATION SYSTEM

### PUT CONTROL IN THE PALM OF YOUR HAND Start, stop, lock and unlock your Super Duty<sup>3</sup> from your smartphone 3:00 700 with FordPass™ Connect and the FordPass App.4 11 0 Find Mobile Sitius XM Travel Link STREAM YOUR CONTENT AccoWeather. You – and the crew – can connect up to 10 devices at once, inside Ford+Alexa Super Duty or up to 50' away – with 4G LTE Wi-Fi hotspot capability<sup>1</sup> Heart Radio Pandora and FordPass Connect. **COMMAND YOUR APPS** Use voice commands to control favorite apps on your paired smartphone or other mobile devices with available SYNC AppLink.®5 **FOLLOW ITS LEAD** Get information on traffic delays, alternate route suggestions, weather conditions, gas stations and more<sup>6</sup> with the available Navigation System. **PLAY YOUR FAVORITES** MAXIMIZE PRODUCTIVITY. Enjoy available compatibility with Apple CarPlay®7 for your iPhone® or Android Auto<sup>™7</sup> for your Android<sup>™</sup> smartphone. TRACK IT From each journey, fleet vehicles produce informative data. Driven through available Ford Telematics,™ this data helps you optimize your fleet by understanding where your vehicles go, how they're used and how they're running – giving you time to focus on the rest of your business. You Before you even head to the work site, you can order supplies from the cabin of your Super Duty® pickup using can also use available Ford Data Services™ to access vehicle data with the 4G LTE Wi-Fi hotspot capability and your laptop or smartphone. As you drive, keep your eyes on the road – other fleet systems or telematics service providers. We'll get you the data and your hands firmly on the wheel – with available SYNC® 3. Our easy-to-use, voice-activated technology you need. Learn more at commercial solutions. ford.com. also has an 8" LCD capacitive touchscreen. With its sleek, user-friendly interface, SYNC 3 is much more than the ability to make calls and play your favorite music - it's about making connectivity fast, smart and simple? the FordPass App, and complimentary Connected Service are required for remote features (see FordPass Terms for details). Connected service and features depend on compatible AT&T network availability. Evolving technology/cellular networks/vehicle capability may limit functionality and prevent operation of connected features. Don't drive while distracted. Use voice-operated systems when possible; don't use handheld devices while driving.

Connected service excludes Wi-Fi hotspot. FordPass App, compatible with select smartphone platforms, is available via download. Message and data rates may

apply. 5. Commands may vary by phone and AppLink software. 6. Requires active Sirius XM® services subscription. 7. Requires phone with active data service and

compatible software. SYNC 3 does not control 3rd-party products while in use. 3rd parties are solely responsible for their respective functionality.

XLT CREW CAB 4x4. Medium Light Camel. Available equipment.

1. Wi-Fi hotspot includes complimentary wireless data trial that begins upon AT&T activation and expires at the end of 3 months or when 3GB of data is used, whichever

comes first, but cannot extend beyond the complimentary subscription period for remote features. To activate, go to www.att.com/ford. 2. Some features may be locked

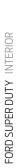
out while the vehicle is in gear. Not all features are compatible with all phones. 3. Remote start and remote lock/unlock require power door locks. 4. FordPass Connect,





20

for their respective functionality. 2. Don't drive while distracted. Use voice-operated systems when possible; don't use handheld devices while driving. Some features may be locked out while the vehicle is in gear. Not all features are compatible with all phones. 3. Qi wireless charging may not be compatible with all mobile phones. 4. From 2020 Ford F-Series Super Duty Review on Autotrader. Autotrader is a registered trademark and used with permission.







Super Duty® pickups are built to handle your toughest jobs. Our confidence comes from the millions of miles of testing they've already endured. Before punishing vehicles at our proving grounds, we conduct virtual testing of components in the lab. We drive prototype vehicles at temperatures from -20°F to 120°F. We also put models in the hands of people like you, working in some of the harshest environments. Engine thermal shock tests swing ambient temperature 250°F in under 2 minutes, while powertrain tests replicate going up a 6% grade for over 500 miles without stopping. The Super Duty lineup also endures 4-post frame-twists, gravel, water, and salt brine and mud baths. We do it all so you can drive a Ford F-Series – the toughest trucks we know how to build.

### HIGH STRENGTH - DOESN'T RUST

The Super Duty body and cargo box are made from high-strength, military-grade, aluminum alloy¹ that's hardened through heat treating for even greater strength. Plus, the body and cargo box don't rust and resist corrosion. That's leadership that counts. For years down the road.

### **ENGINEERED FOR EXTREMES**

Driveshafts, transfer cases and U-joints are engineered to handle the monstrous torque output of Super Duty pickup. In the 4WD transfer case, an electromagnetic clutch provides smooth and immediate shift-on-the-fly capability in conditions where additional traction is needed.

Integrated into the frame – and using so much highstrength steel that weight-equalizing bars aren't needed – saving time and effort when hooking up a trailer. On many configurations, hitches are weightcarrying up to the max. tow ratings.

### STRONG AND CAPABLE REAR AXLES

Ratios range from 3.31 to 4.30. Available choices include non-limited-slip, limited-slip and electroniclocking. Gear and bearing designs are engineered and optimized by weight for the extreme capability of Super Duty.



## 3 LEVELS OF SUPER DUTY CAPABILITY.

There's capability. And then there's Super Duty® pickup capability. Within each heavy-duty truck subsegment - 250/2500 Pickups, 350/3500 Pickups, 450 Pickups an F-Series Super Duty puts up impressive numbers in these critical measures of all-around capability: max. conventional towing, max. gooseneck towing and max. payload. Our owners expect it. The 2021 Super Duty delivers.

	F-250	F-350	F-450
SUBSEGMENT	250/2500 Pickups <sup>2</sup>	350/3500 Pickups³	450 Pickups <sup>4</sup>
Max. Towing <sup>1</sup>	<b>22,800 lbs.</b> – Leader	35,750 lbs.	37,000 lbs.
Max. Conventional Towing <sup>1</sup>	<b>20,000 lbs.</b> – Leader	21,200 lbs.	<b>24,200 lbs.</b> – Best-in-Class
Max. Payload <sup>1</sup>	4,260 lbs.	<b>7,850 lbs.</b> – Best-in-Class <sup>5</sup>	<b>6,210 lbs.</b> – Leader
Engines	6.2L Gas V8, 7.3L Gas V8, 6.7L Power Stroke® V8 Turbo Diesel	6.2L Gas V8, 7.3L Gas V8, 6.7L Power Stroke V8 Turbo Diesel	6.7L Power Stroke V8 Turbo Diesel
Drivetrains	Single Rear Wheel (SRW) 4x2 or 4x4	SRW or Dual Rear Wheel (DRW) 4x2 or 4x4	DRW 4x2 or 4x4
Cab Types	Regular Cab, SuperCab,™ Crew Cab	Regular Cab, SuperCab, Crew Cab	Regular Cab Crew Cab
Box Lengths	6.75' or 8'	6.75' or 8'	8'
Trim Levels	All	All	All



1. Available rating. When properly configured with available equipment. See Payload and Towing charts in the Specifications section for maximum ratings by

NOTE: Maximum payload and towing capabilities are for properly equipped base vehicles with required equipment and a 150-lb. driver and vary based on cargo, vehicle configuration, accessories and number of passengers. See label on door jamb for carrying capacity of a specific vehicle. Payload and towing are independent attributes and may not be achieved simultaneously.

REGULAR CAB | 8' BOX

F-250 SRW, F-350 SRW, F-350 DRW, F-450 DRW

SUPERCAB™ | 6.75' BOX F-250 SRW, F-350 SRW

SUPERCAB | 8'BOX

F-250 SRW, F-350 SRW, F-350 DRW

CREW CAB | 6.75' BOX F-250 SRW, F-350 SRW

CREW CAB | 8' BOX F-250 SRW, F-350 SRW, F-350 DRW, F-450 DRW

FRONT 40/20/40 SPLIT BENCH SEAT Standard

FRONT BUCKET SEATS WITH MINI CONSOLE Available



### F-250 REGULAR CAB 4x4. Oxford White. Available equipment.

1. FordPass Connect, the FordPass App, and complimentary Connected Service are required for remote features (see FordPass Terms for details). Connected service and features depend on compatible AT&T network availability. Evolving technology/cellular networks/vehicle capability may limit functionality and prevent operation of connected features. Connected service excludes Wi-Fi hotspot. At purchase, the FordPass Connect modem is connected and sending vehicle data (e.g., diagnostics) to Ford. To disable, or for more information, see in-vehicle connectivity settings. Learn more at FordConnected.com. 2. Wi-Fi hotspot includes complimentary wireless data trial that begins upon AT&T activation and expires at the end of 3 months or when 3GB of data is used, whichever comes first, but cannot extend beyond the complimentary subscription period for remote features. To activate, go to www.att.com/ford.



AVAILABLE XL VALUE PACKAGE





**AVAILABLE STX PACKAGE** 



## XLT

### **HIGHLIGHTS**

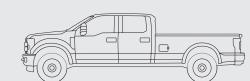
PRE-COLLISION ASSIST WITH AUTOMATIC EMERGENCY BRAKING

BLIS® (BLIND SPOT INFORMATION SYSTEM) WITH TRAILER COVERAGE

TRAILER BRAKE CONTROLLER

REMOTE KEYLESS ENTRY SYSTEM

SYNC® 3 WITH 8" TOUCHSCREEN AND 2 SMART-CHARGING USB PORTS



### REGULAR CAB | 8' BOX

F-250 SRW, F-350 SRW, F-350 DRW, F-450 DRW

### **SUPERCAB™ | 6.75' BOX** F-250 SRW, F-350 SRW

### SUPERCAB | 8'BOX

F-250 SRW, F-350 SRW, F-350 DRW

### CREW CAB | 6.75' BOX

F-250 SRW, F-350 SRW

### CREW CAB | 8' BOX


F-250 SRW, F-350 SRW, F-350 DRW, F-450 DRW



FRONT 40/20/40 SPLIT BENCH SEAT
Standard

FRONT BUCKET SEATS
WITH CENTER CONSOLE
Available









STANDARD

AVAILABLE XLT PREMIUM PACKAGE



AVAILABLE TREMOR® OFF-ROAD PACKAGE

**SUPERCAB 4x4.** Medium Earth Gray cloth seats. Available equipment. See charts in the back of the brochure for full trim specifications.

## LARIAT™

### **HIGHLIGHTS**

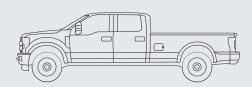
DUAL-ZONE ELECTRONIC AUTOMATIC TEMPERATURE CONTROL

POWER-SLIDING REAR WINDOW WITH DEFROSTER

SECURICODE™ KEYLESS ENTRY KEYPAD

POWERSCOPE® POWER-TELESCOPING/ -FOLDING TRAILER TOW MIRRORS

REVERSE SENSING SYSTEM



### SUPERCAB™ | 6.75' BOX F-250 SRW, F-350 SRW

SUPERCAB | 8'BOX F-250 SRW, F-350 SRW, F-350 DRW

CREW CAB | 6.75' BOX F-250 SRW, F-350 SRW

CREW CAB | 8' BOX F-250 SRW, F-350 SRW, F-350 DRW, F-450 DRW

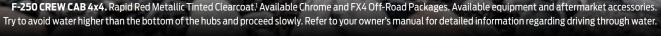


FRONT BUCKET SEATS WITH CENTER CONSOLE Standard


FRONT 40/20/40 SPLIT BENCH SEAT Available











STANDARD



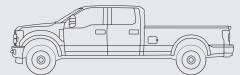
AVAILABLE TREMOR® OFF-ROAD PACKAGE





FRONT BUCKET SEATS WITH CENTER CONSOLE Standard

CREW CAB 4x4. Java interior. Available equipment.





KING RANCH<sup>®</sup>



AVAILABLE CHROME PACKAGE



F-350 DRW CREW CAB 4x4. Agate Black/Stone Gray Metallic. Available FX4 Off-Road Package. Available equipment.

AVAILABLE MONOCHROMATIC PAINT PACKAGE



**HIGHLIGHTS** 

ULTIMATE TRAILER TOW CAMERA SYSTEM

INTELLIGENT ACCESS WITH

REMOTE TAILGATE RELEASE JAVA INTERIOR WITH GENUINE KHAYA WOOD ACCENTS

PUSH-BUTTON START

VOICE-ACTIVATED TOUCHSCREEN NAVIGATION SYSTEM

AVAILABLE TREMOR® OFF-ROAD PACKAGE



### **HIGHLIGHTS**

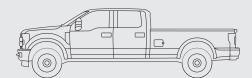
ULTIMATE TRAILER TOW CAMERA SYSTEM

VOICE-ACTIVATED TOUCHSCREEN **NAVIGATION SYSTEM** 

INTELLIGENT ACCESS WITH **PUSH-BUTTON START** 

ADAPTIVE CRUISE CONTROL

PLATINUM BRUSHED-ALUMINUM AND GENUINE ONYX ARGENTO OPEN PORE WOOD INTERIOR ACCENTS



### CREW CAB | 6.75' BOX F-250 SRW, F-350 SRW

CREW CAB | 8' BOX

F-250 SRW, F-350 SRW, F-350 DRW, F-450 DRW



FRONT BUCKET SEATS WITH CENTER CONSOLE Standard









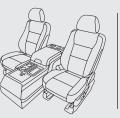


**F-350 CREW CAB 4x4.** Antimatter™ Blue Metallic. Available FX4 Off-Road Package. Available equipment.

AVAILABLE TREMOR® OFF-ROAD PACKAGE

### HIGHLIGHTS LIMITED 6.7L POWER STROKE® V8 TURBO DIESEL ENGINE **CREW CAB | 6.75' BOX** F-250 SRW, F-350 SRW ADAPTIVE STEERING ULTIMATE TRAILER TOW CREW CAB | 8' BOX CAMERA SYSTEM F-250 SRW, F-350 SRW, ADAPTIVE CRUISE CONTROL F-350 DRW, F-450 DRW MODERN BLACK BRUSHED-ALUMINUM AND GENUINE BLACK COARSE ASH WOOD INTERIOR ACCENTS


F-450 CREW CAB 4x4. Star White Metallic Tri-coat! Available equipment.



FRONT BUCKET SEATS WITH CENTER CONSOLE Standard




WHEELS



			_			
X	XLT	LARIAT."	KING RANCH®	<b>PLATINUM</b> ®	LIMITED	S: STANDARD O: OPTIONAL P: PACKAGED
						F-250/F-350 SRW WHEELS/TIRES
S						A. 17" Argent-Painted Steel with Painted Center Cap
0						B. 18" Argent-Painted Steel with Painted Center Cap (F-350)
P	S					C. 18" Cast-Aluminum with Bright Center Cap (included in STX® Package)
	P	P	P			D. 18" Chrome-Like PVD Aluminum with Bright Center Cap (included in Chrome Packages; includes KING RANCH Center Cap on KING RANCH)
	P	P	P	P		E. 18" Low-Gloss Black-Painted Aluminum with Black Center Cap (included in TREMOR® Package)
		S	S			F. 18" Bright-Machined Cast-Aluminum with Bright Center Cap (includes KING RANCH Center Cap on KING RANCH)
		P				G. 20" High-Gloss Black-Painted Premium Aluminum with Black Center Cap (included in LARIAT Black Package)
		0				H. 20" Premium Cast-Aluminum with Bright Center Ornament (4x4)
		0	0			<ol> <li>20" Chrome-Like PVD Aluminum with Bright Center Cap¹ (requires Chrome Package; includes KING RANCH Center Cap on KING RANCH)</li> </ol>
			0			J. 20" Premium Painted Cast-Aluminum with KING RANCH Center Cap (4x4)
				S		K. 20" Polished Aluminum with Bright Center Cap
					S	L. 20" Polished Aluminum with Bright Center Cap
S						LT245/75Rx17E BSW all-season tires
0						LT245/75Rx17E BSW all-terrain tires
0						LT265/70Rx17E OWL all-terrain tires
0	S	S	S			LT275/65Rx18E BSW all-season tires <sup>1</sup>
0	0	0	0			LT275/70Rx18E BSW all-terrain tires¹ (4x4)
0	0	0	0			LT275/70Rx18E OWL all-terrain tires¹ (4x4) (XL requires STX Package)
		0	0	S	S	LT275/65Rx20E OWL all-terrain tires (4x4)
	P	P	P	P		LT285/75Rx18E BSW 35" off-road tires (included in TREMOR Off-Road Package)
						F-350 DRW WHEELS/TIRES
S	S					M. 17" Argent-Painted Steel without Center Cap
0	0					N. 17" Stainless Steel Covers, Front and Rear <sup>1</sup> (requires steel wheels)
0	0	S	S	S	S	17" Polished Forged-Aluminum² with Bright Center Cap (includes KING RANCH Center Cap on KING RANCH)
S	S	S	S	S	S	LT245/75Rx17E BSW all-season tires
0	0	0	0	0	0	LT245/75Rx17E BSW all-terrain tires
	0	0	0	0	0	LT245/75Rx17E OWL all-terrain tires (BSW rear inner tires)
						F-450 DRW WHEELS/TIRES
S	S	S	S	S	S	P. 19.5" Polished Forged-Aluminum <sup>2</sup> with Bright Center Cap (includes KING RANCH Center Cap on KING RANCH)
S	S	S	S	S	S	225/70Rx19.5G BSW traction tires

**<sup>1.</sup>** Restrictions may apply. See your dealer for details. **2.** Inner rear wheels are steel.

### EXTERIOR & INTERIOR



	ı		ı	ı	1	ı	I	1	1
	XL	STX®	XLT	LARIAT <sup>TM2</sup>	LARIAT BLACK	KING RANCH®3	KING RANCH MONOTONE	PLATINUM®	LIMITED
Agate Black Metallic	1 2	1 2	3 4	5 6	5	7	7	8 9	10
Iconic Silver Metallic	1 2	1 2	3 4	5 6	5			8 9	10
Oxford White	1 2	1 2	3 4	5 6		7	7		
Carbonized Gray Metallic	1 2	1 2	3	5	5			8 9	10
Race Red	1 2	1 2	3 4	5 6					
Stone Gray Metallic	1 2	1 2	3 4	5 6			7		10
Antimatter™ Blue Metallic	1 2	1 2	3 4	5 6	5	7	7	8 9	
Velocity Blue Metallic		1 2	3 4	5 6	5			8	
Lithium Gray Metallic			4	5 6	5		7	8	
Rapid Red Metallic Tinted Clearcoat <sup>1</sup>			3 4	5 6	5	7	7	8	10
Star White Metallic Tri-Coat <sup>1</sup>				5 6	5	7	7	8 9	10

### STANDARD FEATURES

### **MECHANICAL & FUNCTIONAL**

2.5" trailer hitch receiver (F-250; F-350 SRW with gas engines)

3.0" trailer hitch receiver with 2.5"-3.0" sleeve reducer (F-350 SRW with diesel engine; DRW)

4-wheel disc brakes with Anti-Lock Brake System (ABS)

**5th-Wheel/Gooseneck Trailer Tow Prep Package** (F-450): 1 under-bed frame crossmember, 5 pickup bed 5th-wheel/gooseneck attachment points and close-out plugs, and an integrated 7-pin connector on the driver's side pickup bed wall (see dealer for 5th-wheel/gooseneck hitch compatibility)

7-wire trailer tow wiring harness with relays and 7-/4-pin connector

Axle - Narrow-track front (F-250/F-350)

Axle - Wide-track front (F-450)

Electronic shift-on-the-fly (ESOF) transfer case with manual-locking hubs (4x4)

Front license plate bracket

Front stabilizer bar

Heavy-duty gas shock absorbers

Hydraulic power-assisted steering

Intelligent Oil-Life Monitor® (diesel engine)

Jack (2-ton mechanical with SRW; 4-ton hydraulic with DRW)

Leaf-spring rear suspension

Oil-life minder (gas engine)

Spare wheel, tire, lock and frame-mounted carrier (optional with pickup box delete)

Stationary Elevated Idle Control (SEIC)1

Trailer brake controller with Smart Trailer Tow Connector (DRW)

Twin-coil monobeam front suspension with stabilizer bar (4x4 and F-450 4x2)

Twin-I-Beam coil spring front suspension with stabilizer bar (F-250/F-350 4x2)

### FORD CO-PILOT360™ TECHNOLOGY

Autolamp (Automatic On/Off Headlamps)

Hill Start Assist

Rear View Camera with Dynamic Hitch Assist

Trailer Sway Control

### **CONNECTIVITY & ENTERTAINMENT**

12V powerpoint in instrument panel

FordPass™ Connect<sup>2</sup> with 4G LTE Wi-Fi hotspot capability<sup>3</sup>

### EXTERIOR

Center high-mounted stop lamp (CHMSL) with cargo lamp

Configurable daytime running lamps

Front tow hooks

LED roof marker/clearance lamps (DRW)

Pickup box with rail and tailgate moldings, and 4 tie-down hooks

Removable tailgate with key lock

Underhood service lamp

Variable-intermittent windshield wipers with washers

### SAFETY & SECURITY

AdvanceTrac® with RSC® (Roll Stability Control™)

Driver and right-front-passenger front airbags, front-seat side airbags, and Safety Canopy® System with side-curtain airbags, and rollover sensor

Front-passenger airbag deactivation switch

Individual Tire Pressure Monitoring System (F-250/F-350; excludes spare)

MyKey® technology to help encourage responsible driving

SecuriLock® Passive Anti-Theft System

SOS Post-Crash Alert System™

<sup>1.</sup> Final-stage manufacturer must supply control switches. 2. FordPass Connect, the FordPass App, and complimentary Connected Service are required for remote features (see FordPass Terms for details). Connected service and features depend on compatible AT&T network availability. Evolving technology/cellular networks/vehicle capability may limit functionality and prevent operation of connected features. Connected service excludes Wi-Fi hotspot. FordPass App, compatible with select smartphone platforms, is available via download. Message and data rates may apply. 3. Wi-Fi hotspot includes complimentary wireless data trial that begins upon AT&T activation and expires at the end of 3 months or when 3GB of data is used, whichever comes first, but cannot extend beyond the complimentary subscription period for remote features. To activate, go to www.att.com/ford. 4. Always wear your safety belt and follow airbag warning label instructions. **5.** Restrictions may apply. See your dealer for details. 6. Requires available 5th-Wheel/Gooseneck Trailer Tow Prep Package. 7. Trial length and service availability may vary by model, model year or trim. All SiriusXM services require a subscription, each sold separately by SiriusXM after the trial period. Service will automatically stop at the end of your trial unless a subscription is purchased. See the SiriusXM Customer Agreement at www.siriusxm.com for complete terms. Some services and features are subject to device capabilities and location availability. All fees, content and features are subject to change 8. Ford Licensed Accessory. 9. Do not place additional floor mats or any covering on top of the original floor mats.

AL.	XLT	LARIAT"	KING RANCH®	PLATINUM <sup>®</sup>	LIMITED	S: STANDARD O: OPTIONAL P: PACKAGED	TX	XIT.	LARIAT	KING RANCH	PLATINUM	LIMITED	
						ENGINES & TRANSMISSIONS			s		s	S	Power front seats (10-way driver; 8-way passenger)
S	S	S	S	S		6.2L 2-valve gas V8 FFV engine with TorqShift-G 6-speed SelectShift®			P	S	S	S	Easy-entry/-exit driver's seat feature with memory
S	S	S	S	S		automatic transmission with Selectable Drive Modes (F-250) <b>6.2L 2-valve gas V8 FFV engine</b> with TorqShift® 10-speed SelectShift			P	S	S	S	Heated and ventilated front seats
				Ľ		automatic transmission with Selectable Drive Modes (F-350)				S	S		Kingsville KING RANCH leather front and rear seats with vinyl piping Luxury leather front and rear seating surfaces with vinyl tuxedo stripe:
0	0	0	0	0		<b>7.3L 2-valve gas V8 FFV engine</b> with TorqShift 10-speed SelectShift automatic transmission with Selectable Drive Modes (F-250/F-350)			0	0	S	S	Heated rear outboard seats <sup>5</sup> (Crew Cab)
0	0	0	0	0	S	6.7L Power Stroke® V8 Turbo Diesel engine with TorqShift 10-speed				P	S		Multicontour front bucket seats with Active Motion®
						SelectShift automatic transmission with Selectable Drive Modes (F-250/F-350)						S	Regency leather front and rear seats
S	S	S	S	S	S	<b>6.7L Power Stroke V8 Turbo Diesel engine</b> with TorqShift 10-speed SelectShift automatic transmission with Selectable Drive Modes (F-450)		(	0				Front bucket seats and flow-through center console with storage, and rear-facing 12V powerpoint and 110V/400W AC power outlet (SuperCab/Crew Cab)
						MECHANICAL & FUNCTIONAL	0						Front bucket seats with mini-console and driver's side manual lumba
S						650-CCA, 72-amp-hr single battery (gas)							INTERIOR
-		_	<b>S</b>	S/0	c	750-CCA, 78-amp-hr single battery (gas)	S	5	S				Manual-tilt/-telescoping steering column
		3/0 S		3/0 S		750-CCA, 78-amp-hr dual batteries (standard diesel; optional gas)  Trailer brake controller with Smart Trailer Tow Connector	S						Fixed rear window
				Ľ		(standard on DRW, optional on XL SRW)	S	-	_				Single-zone manual climate control
P	Р	S	S	S	S	Electronically controlled hydraulic steering <sup>5</sup> (included with Pro Trailer Backup Assist™)	S	-	0		Н		Flooring – Black vinyl/carpet delete 2.3" LCD productivity screen in instrument cluster
0	0					Engine idle shutdown (5-, 10-, 15- or 20-minute)	0	-	S	S	S	S	110V/400W AC power outlet in instrument panel <sup>5</sup>
-	0					Operator-commanded exhaust filter regeneration (diesel engine)	0		S	S	S		Flooring - Carpet with carpeted floor mats <sup>5</sup>
-	_	_		_		Engine block heater	0	5		S	S		Rear privacy glass
0	0	0	0	0	0	Power takeoff (PTO) provision with live-drive mobile and stationary modes <sup>5</sup> (requires 10-speed transmission; PTO port located on		5	_	S	S	S	Accessory delay for power features
						driver's side; split-shaft capability included with diesel engine only)	P	-		S	S	S	Cruise control
0	0	0	0	0	0		P	_	S S	S			Power door and tailgate locks Power windows with front one-touch-up/-down feature
0	0	0	0	0	0	(19,000-lb. rating on SRW, 32,500-lb. rating on DRW)  Trailer tow – Gooseneck dual hitch kit <sup>5,6</sup> includes one 2 5/16" gooseneck	P	-	_	3	3	3	4.2" LCD productivity screen in instrument cluster
						ball, one 3" gooseneck ball, and 2 safety chain tie-down bars (F-450)		(					Power-adjustable pedals
		0	0	0		Trailer tow – Gooseneck hitch kit <sup>5,6</sup> (F-250/F-350)	0	(	S	S			Power-sliding rear window with defroster <sup>5</sup> (SuperCab/Crew Cab)
		0	0	0	0	Upfitter interface module (Fleet only)			S	S	_		8" LCD productivity screen in instrument cluster
	U	۷	U	٥		12,000-lb. Ford Performance Parts Winch by WARN® with wireless and wired remote controls, and 70-ft. high-tensile strength, abrasion-			S	S	S	S	Auto-dimming rearview mirror
		_	•		0	resistant synthetic line <sup>5</sup> (requires TREMOR Off-Road Package)			S	S	S	S	Dual-zone electronic automatic temperature control  Leather-wrapped steering wheel
-		0	0	U	U	Wheel locks (20" wheels only)			P	S		S	Ice Blue ambient lighting
						FORD CO-PILOT360 TECHNOLOGY			Р	S	S	S	Intelligent Access with push-button start
		S	S	S		Auto High-Beam Headlamps BLIS® (Blind Spot Information System) with Trailer Coverage			Р	S		S	Power-adjustable pedals with memory
	3	3	3	٥	3	and Cross-Traffic Alert5			P	S	S	S	Power-tilt/-telescoping steering column with memory
-	_	_		_		Pre-Collision Assist with Automatic Emergency Braking (AEB)			P 0	S	S	S	Wireless charging pad
		_		_		Reverse Sensing System			0		S		Heated steering wheel <sup>5</sup> Universal garage door opener
		0		S		Voice-Activated Touchscreen Navigation System with HD Radio™ Technology, and integrated SiriusXM Traffic and Travel Link® with 5-year subscription?				S		0	Kingsville KING RANCH leather and genuine Khaya wood accents, and brushed-aluminum front door-sill scuff plate inserts with
0		0		S		Rain-Sensing Windshield Wipers <sup>5</sup> Ultimate Trailer Tow Camera System: <sup>5</sup> Pro Trailer Backup Assist					S		KING RANCH lettering Genuine Onyx Argento Open Pore wood and Platinum brushed-
		٧	3		3	with Trailer Reverse Guidance, 360-Degree Camera with Split-View					Ш		aluminum accents, and aluminum front door-sill scuff plates
						Display, rear CHMSL camera with LED CHMSL, and Lane-Keeping Alert with Driver Alert System	0	(	0	0	0		Upfitter switches, 6 located in overhead console <sup>5</sup>
		0	0	S	S	Adaptive Cruise Control <sup>5</sup>						S	Miko® Suede cloth headliner; Ebony Geneva leather, genuine Black Coarse Ash wood, and Modern Black brushed-aluminum accents;
		0	0	0	S	Adaptive Steering							LIMITED appliqué with unique VIN plate on center console lid; and
0	0					Audible Lane Departure Warning <sup>5</sup> (F-250/F-350; requires pickup box delete)	0	(	0 0	0	0	n	aluminum front door-sill scuff plates with illuminated LIMITED letterin Rapid-heat supplemental cab heater (diesel engine)
1							0			U	U	U	Fixed rear window with defroster
s	S	٥	c	S	c	SEATING 60/40 split flip-up rear seat (SuperCab™/Crew Cab)		(		0	0	0	Flooring - Floor liners <sup>5</sup> (SuperCab/Crew Cab)
S	9	J	3	3	J	40/20/40 split front bench seat with driver's side manual lumbar,		(	0		0		Vehicle safe <sup>5,8</sup>
						and folding armrest with cupholders				0	0	0	Flooring – Vinyl with front and rear carpeted floor mats and floor liner
S	0					Heavy-duty vinyl front and rear (SuperCab/Crew Cab) seating							EXTERIOR
-	S	0				Cloth front and rear (SuperCab/Crew Cab) seating 40/20/40 split front bench seat with driver's side manual lumbar,			/o S/c	S/0	S/0	S/0	LED roof marker/clearance lamps (standard DRW, optional SRW)
			•			and center under-seat lockable storage with 12V powerpoint, and folding armrest with cupholders and storage	S	_					Black grille, bumpers, mirror caps, and door and tailgate handles Manually telescoping trailer tow mirrors with 2-way fold, manual glas and black mirror caps
		S	S	S		Rear under-seat fold-flat storage; lockable and partitionable (Crew Cab) Rear under-seat storage (SuperCab)	S	5	SS	S	Н		Quad-beam jewel-effect halogen headlamps
		S	3	3	3	Leather-trimmed front seating surfaces, with premium vinyl (SuperCab)	3	9		3	Н		Manually telescoping trailer tow mirrors with 2-way fold, power/
		S	S	S	S	or leather-trimmed (Crew Cab) rear seating surfaces Fold-down rear-seat center armrest with dual integrated cupholders							heated glass, heated manual spotter mirrors, and integrated clearance lamps and turn signal indicators <sup>5</sup>
+		S	S	S	S	(Crew Cab) Front bucket seats and flow-through center console with storage,	U	S	0				Cab steps – Black platform running boards (standard XLT DRW; optional XLT SRW)
		٦	3	"	3	and rear-facing 12V powerpoint and 110V/400W AC power outlet	0	6	S	S	S	S	BoxLink™ with 4 premium lockable cleats

XL XLT LARIAT KING RANCH PLATINUM LIMITED

0 0 S/0

0 0

0 0

0 0 0

0 0 0

SS

0 S S

S S S S Advanced Security Pack with inclination/intrusion sensors

Cab steps - 6" chrome angular step bars5

Chrome grille and bumpers; black mirror caps and door

(SuperCab/Crew Cab; standard LARIAT DRW; optional LARIAT SRW)

Chrome grille, bumpers and tailgate handle; body-color mirror caps

Chrome grille with Caribou inserts; Stone Gray bumpers; body-color

Satin-aluminum grille; body-color bumpers; chrome mirror caps,

Satin-aluminum grille, door and tailgate handles, and exhaust tip:

Camera - Rear View Camera and prep kit (requires pickup box delete)

Center high-mounted stop lamp (CHMSL; requires pickup box delete)

0 S S S S PowerScope® power-telescoping/-folding trailer tow mirrors with power/heated glass, heated manual spotter mirrors, autofold, high-intensity LED security approach lamps, and LED sideview mirror spotlights

Two-tone paint with Stone Gray lower accent color

(includes Stone Gray wheel-lip moldings on SRW)

mirror caps and door handles; chrome tailgate handle

0 0 S S Quad-beam LED headlamps, and LED fog lamps and taillamps<sup>5</sup>

P S S S S Remote Keyless Entry System

and tailgate handles

P S S S S SecuriCode™ keyless entry keypad

Halogen fog lamps

P S S Memory feature for sideview mirrors

0 0 0 S S LED box lighting with LED CHMSL<sup>5</sup>

0 0 0 S S Remote Start System<sup>5</sup>

P S S Remote tailgate release with power remote lock

0 0 0 S S Tailgate step with grab bar and tailgate lift assist

S | Wheel-well liners, rear<sup>5</sup> (DRW)

0 0 0 S Twin-panel moonroof<sup>5</sup> (Crew Cab)

0 0 0 0 0 Bed mat<sup>5</sup> (F-250/F-350)

0 0 0 0 0 Bed step (F-250/F-350)

0 0 0 0 0 Exterior backup alarm8

0 0 0 0 0 Stowable loading ramps<sup>5</sup>

0 0 0 0 0 Tonneau cover - Hard-folding<sup>5</sup>

0 0 0 0 0 Tonneau cover - Retractable<sup>5</sup>

0 0 0 0 0 Tonneau cover - Soft-folding<sup>5</sup>

0 0 0 0 0 Wheel-well liners, front<sup>5</sup>
0 0 0 0 0 Wheel-well liners, rear<sup>5</sup> (SRW)

**0 0 0 0 0 0** Skid plates (4x4)

0 0 0 0 0 Bedliner - Drop-in<sup>5</sup> (F-250/F-350)

0 0 0 0 Black molded hood deflector

0 0 S S Cab steps - Power-deployable running boards<sup>5</sup>

S | Splash guards, molded, front (F-350 DRW)

door and tailgate handles and exhaust tip

LED warning strobes<sup>5,8</sup> (amber or amber/white)

body-color bumpers and mirror caps

Camera - Rear CHMSL camera<sup>5</sup>

0 0 0 0 Bedliner - Tough Bed® spray-in with tailgate guard

**0 0 0 0 0 0 0** Splash guards, molded, front and rear<sup>5</sup> (F-250/F-350)

0 0 0 0 0 Toolbox - Aluminum crossbed by WEATHER GUARD®8

(SuperCab/Crew Cab)

0 0 0 0 Camera - Customer-placed trailer camera<sup>5</sup>

and 1 smart-charging USB port

0 S S S S SiriusXM<sup>®5</sup> with 3-month All Access trial subscription

including a subwoofer

AM/FM stereo with MP3 capability

0 0 0 0 0 Toolbox - Premium aluminum crossbed by WEATHER GUARD8

0 0 0 0 Individual Trailer Tire Pressure Monitoring System (TPMS)<sup>5</sup>

CONNECTIVITY & ENTERTAINMENT

0 S S S S SYNC 35 with 8" LCD capacitive touchscreen in center stack,

productivity screen in instrument cluster)

S S S B&O Sound System with MP3 capability, and 10 speakers

Cab steps - Extended-length 6" chrome angular step bars

SYNC® Voice Recognition Communications and Entertainment

System with 4.2" LCD screen in center stack, 911 Assist, AppLink, 911 Assist, AppLink, 911 Assist, AppLink, 911 Assist, 911 As

911 Assist, AppLink, Apple CarPlay® compatibility, Android Auto™

compatibility, and 2 smart-charging USB ports; and 110V/400W

AC power outlet in instrument panel (XL also includes 4.2" LCD

ΧL	XLT	LARIAT™	KING RANCH®	PLATINUM®	LIMITED	S: STANDARD 0: OPTIONAL
						FUNCTIONAL PACKAGES
0	0	0	0	0	0	<b>9,900-LB. GVWR Package</b> <sup>1</sup> (F-250)
0	0	0	0	0	0	<b>10,000-LB. GVWR Package</b> <sup>1</sup> (F-350 SRW)
0	0	0	0	0	0	11,400-LB. GVWR Package <sup>1</sup> (F-350 SRW)
0	0	0	0	0	0	13,000-LB. GVWR Package <sup>1</sup> (F-350 DRW)
S/0	S/0	S/0	S/0	\$/o	S/0	5th-Wheel/Gooseneck Trailer Tow Prep Package¹ (optional F-250/F-350; standard F-450): 1 under-bed frame crossmember, 5 pickup bed 5th-wheel/gooseneck attachment points and closeout plugs, and an integrated 7-pin connector on the driver's side pickup bed wall (see dealer for 5th-wheel/gooseneck hitch compatibility)
0	0	0	0	0	0	F-250 High-Capacity Trailer Tow Package with Ultimate Trailer Tow Camera System¹ (F-250 with diesel engine): 3.0" trailer hitch receiver, max. front springs, upgraded axle, 30,000-lb. GCWR, GVWR over 10,000 lbs. (see Payload chart for ratings by configuration), and Ultimate Trailer Tow Camera System (Pro Trailer Backup Assist™ with Trailer Reverse Guidance, 360-Degree Camera with Split-View Display, rear CHMSL camera with LED CHMSL, and Lane-Keeping Alert with Drive Alert System)
0	0	0	0	0	0	<b>FX4 Off-Road Package¹</b> (4x4): Hill Descent Control,™ off-road-tuned shocks, skid plates for transfer case and fuel tank, and FX4 Off-Road box decals
0	0	0	0	0	0	<b>Heavy-Service Front Suspension Package:</b> 1 front springs upgrade (unless maximum springs have been computer-selected as included equipment)
0	0	0	0	0	0	<b>Snow Plow Prep Package</b> <sup>1</sup> (4x4): computer-selected springs for snow plow application, and upgraded alternator
0	0	0	0	0		<b>Camper Package:</b> front springs upgrade (unless maximum springs have been computer-selected as included equipment), rear stabilizer bar (SRW), auxiliary rear springs (F-250), and slide-in camper certification
0	0	0	0	0		CNG/Propane Gaseous Engine Prep Package (F-250/F-350 with 6.2L gas engine): hardened engine intake valves and valve seats, and bi-fuel manifold
0	0	0				<b>F-250 High-Capacity Trailer Tow Package</b> <sup>1</sup> (F-250 with diesel engine): 3.0" trailer hitch receiver, max. front springs, upgraded axle, 30,000-lb. GCWR, and GVWR over 10,000 lbs. (see Payload chart for ratings by configuration)
0						<b>F-350 Diesel Heavy-Duty Payload Package</b> ¹ (F-350 DRW Regular Cab 4x2 with 6.7L diesel engine): 17" polished forged aluminum wheels, and front bucket seats with mini-console
0						<b>F-350 Gas Heavy-Duty Payload Package¹</b> (F-350 Regular Cab 4x2 with 6.2L gas engine): TorqShift-G 6-speed SelectShift® automatic transmission, 17" polished forged-aluminum wheels (DRW), and front bucket seats with mini-console
0	0					Heavy-Service Front Suspension Package For Pickup Box Delete¹ (SRW with pickup box delete): front springs upgrade (unless maximum springs have been computer-selected as included equipment), rear auxiliary springs (F-250), and rear stabilizer bar
0	0					<b>Pickup Box Delete¹</b> (F-250/F-350 with 8¹ box only): deletes pickup box, tailgate, rear bumper, 7-/4-pin connector, CHMSL with cargo lamp, jack, spare wheel, tire, lock, carrier, and Rear View Camera (Rear View Camera and prep kit is available)
0	0	0	0			Snow Plow/Camper Package¹ (4x4): computer-selected front springs for snow plow application, upgraded alternator, rear stabilizer bar (SRW), auxiliary rear springs (F-250), and slide-in camper certification

### AVAILABLE TRIM PACKAGES

Power Equipment Group: accessory delay for power features; trailer tow mirrors with 2-way fold, power/heated glass and heated manual spotter mirrors; Advanced Security Pack with inclination/ intrusion sensors; power door and tailgate locks; power windows with front one-touch-up/-down feature; upgraded door-trim panels, and Remote Keyless Entry System with 2 integrated keyhead

STX® Package:1 chrome grille and bumpers, 18" cast-aluminum wheels with bright center caps and LT275/65Rx18E BSW all-season tires (SRW), 17" polished forged-aluminum wheels (F-350 DRW), STX fender vent badges, and cruise control; DRW with 6.7L diesel engine also includes a high-airflow grille

XL Value Package:¹ chrome bumpers, bright center caps on wheels (SRW only), and cruise control

**XLT Premium Package¹** (SuperCab™/Crew Cab): 18" chrome-like PVD aluminum wheels (SRW only); chrome front tow hooks, mirror caps, door and tailgate handles, 6" angular step bars, and exhaust tip; halogen fog lamps; SecuriCode™ keyless entry keypad; rear under-seat storage; 8-way power driver's seat with heat; 2-way manual passenger seat with heat; and Reverse Sensing System

XLT Value Package: halogen fog lamps, SecuriCode keyless entry keypad, rear under-seat storage (SuperCab/Crew Cab), 8-way power driver's seat, and Reverse Sensing System

**LARIAT Black Package**<sup>1</sup> (Crew Cab SRW 4x4): 6" black-painted angular running boards; 20" high-gloss black-painted premium aluminum wheels with LT275/65Rx20E OWL all-terrain tires; Agate Black-painted grille, mirror caps and fender vent surrounds; headlamps with blackpainted surrounds (LED headlamps only); body-color bumpers; Tough Bed® spray-in bedliner; and rear wheel-well liners

LARIAT Ultimate Package<sup>1</sup> (Crew Cab): Remote Start System, LED CHMSL, LED box lighting, remote tailgate release, tailgate step, Intelligent Access with push-button start, power-tilt/-telescoping steering column with memory, Ice Blue ambient lighting, heated and ventilated front seats, easyentry/-exit driver's seat with memory, memory feature for sideview mirrors and power-adjustable pedals, wireless charging pad (requires front bucket seats), and Voice-Activated Touchscreen Navigation System with HD Radio™ Technology, and integrated SiriusXM® Traffic and Travel Link® with 5-year subscription<sup>2</sup>

LARIAT Value Package: Remote Start System, LED CHMSL, LED box lighting, heated and ventilated front seats, easy-entry/-exit driver's seat with memory, and memory feature for sideview mirrors and power-adjustable pedals

### LARIAT/KING RANCH

Chrome Package: 18" chrome-like PVD aluminum wheels (SRW only) and chrome front tow hooks, bumpers, mirror caps, door handles, 6" angular step bars, and exhaust tip; KING RANCH also includes a chrome tailgate appliqué

### KING RANCH

KING RANCH Monochromatic Paint Package (requires Chrome Package): monochromatic paint and chrome bumpers; deletes Stone Gray two-tone lower accent color and Stone Gray wheel-lip

KING RANCH Ultimate Package: quad-beam LED headlamps, LED fog lamps, LED taillamps, twin-panel moonroof, tailgate step, power-deployable running boards, and multicontour front bucket seats with Active Motion®

### XLT/LARIAT/KING RANCH/PLATINUM

TREMOR® Off-Road Package¹ (Crew Cab SRW 4x4 with 6.75′ box): 18" low-gloss black-painted aluminum wheels, 35" LT285/75Rx18 off-road tires and spare tire, wheel-lip moldings, unique front air dam, limited-slip front differential, electronic-locking rear differential, unique front springs for increased ride height, front and rear performance shocks, transfer case and fuel tank skid plates, extended axle vent tubes, low-profile off-road running boards, Rock Crawl drive mode, Trail Control,™ TREMOR box decals, 8-way power driver's seat (XLT), rear under-seat fold-flat storage (XLT), and Lane-Keeping Alert with Driver Alert System

SRW = Single Rear Wheel DRW = Dual Rear Wheel GVWR = Gross Vehicle Weight Rating GCWR = Gross Combined Weight Rating

1. Restrictions may apply. See your dealer for details. 2. Trial length and service availability may vary by model, model year or trim. All SiriusXM services require a subscription, each sold separately by SiriusXM after the trial period. Service will automatically stop at the end of your trial unless a subscription is purchased. See the SiriusXM Customer Agreement at www.siriusxm.com for complete terms. Some services and features are subject to device capabilities and location availability. All fees, content and features are subject to change. 3. Rating shown does not include additional suspension upgrade packages. See your dealer for ratings for vehicles with suspension upgrade packages.

### DIMENSIONS

	Regular Cab	SuperCab		Crew Cab	
Exterior (in.)	8' Box 4x2/4x4	6.75' Box 4x2/4x4	8' Box 4x2/4x4	6.75' Box 4x2/4x4	8' Box 4x2/4x4
Height (w/o options)					
F-250 SRW	78.9/81.3	79.3/81.4	78.9/81.4	79.3/81.5	79.0/81.3
F-350 SRW	78.7/81.2	79.1/81.3	78.8/81.2	79.1/81.3	78.8/81.1
F-350 DRW	79.3/81.3		79.0/81.3		79.1/81.5
F-450 DRW	82.0/82.0				82.1/82.1
Width					
SRW (excl. mirrors)	80.0	80.0	80.0	80.0	80.0
DRW (excl. mirrors)	96.0		96.0		96.0
With mirrors	105.9	105.9	105.9	105.9	105.9
With mirrors extended	110.0	110.0	110.0	110.0	110.0
Length	231.8	238.2	254.4	250.0	266.2
Wheelbase	141.6	148.0	164.2	159.8	176.0
Ground clearance (min.)					
F-250 SRW	8.7/8.5	8.7/8.5	8.7/8.5	8.7/8.5	8.7/8.5
F-350 SRW	8.7/8.5	8.7/8.5	8.7/8.5	8.8/8.5	8.7/8.5
F-350 DRW	8.4/8.3		8.4/8.3		8.4/8.3
F-450 DRW	8.6/8.6				8.6/8.6

Cargo Box (in.)	6.75' Box	8' Box
Volume (cu. ft.)	65.4	78.5
Inside height	21.1	21.1
Length at floor	81.9	98.1
Width at wheelhouse	50.5	50.5
Max. width at floor	66.9	66.9

Interior (in.)	Regular Cab	SuperCab	Crew Cab
Front			
Head room	40.8	40.8	40.8
Leg room (max.)	43.9	43.9	43.9
Hip room	62.5	62.5	62.5
Shoulder room	66.7	66.7	66.7
Rear			
Head room		40.3	40.4
Leg room		33.5	43.6
Hip room		64.7	64.7
Shoulder room		65.8	65.9
Total passenger volume (cu. ft.)	64.6	116.0	131.8
Cargo volume behind 1st row (cu. ft.)	11.6	31.6	52.1

### MECHANICAL

Gross A	xle Wei	ght Rating (G	Brakes	
		Max. Front	Max. Rear	Rotor diameter (front/rea
F-250	4x2	5,250	6,340	14.29"/14.29" (F-250/F-
SRW	4x4	5,600	6,340	15.39"/15.75" (F-450)
F-350	4x2	5,250	6,780	Wheels
SRW	4x4	5,600	7,230	Number of studs -
F-350	4x2	5,250	10,300	8 (F-250/F-350); 10 (F-4
DRW	4x4	5,600	9,900	Bolt-circle diameter -
F-450	4x2	5,600	9,900	6.69" (170-mm) SRW; 7.87" (200-mm) F-350 D
DRW	4x4	5,600	9,900	8.86" (225-mm) F-450

Rotor diameter (front/rear) – 14.29"/14.29" (F-250/F-350); 15.39"/15.75" (F-450)
Wheels
Number of studs – 8 (F-250/F-350); 10 (F-450)
Bolt-circle diameter – 6.69" (170-mm) SRW; 7.87" (200-mm) F-350 DRW;

### ALTERNATORS

	Engine	Standard	Available
XL/XLT	6.2L Gas	157-amp	200-amp 240-amp
	7.3L Gas	240-amp	397-amp
	6.7L Diesel	175-amp	240-amp 332-amp 397-amp
LARIAT/KING RANCH/PLATINUM	6.2L Gas	200-amp	240-amp
	7.3L Gas	240-amp	397-amp
	6.7L Diesel	240-amp	332-amp 397-amp
LIMITED	6.7L Diesel	332-amp	397-amp

### **FUEL TANKS**

	Regular Cab 8' Box	SuperCab 6.75' Box	SuperCab 8' Box	Crew Cab 6.75' Box	Crew Cab 8' Box
Gas Engines	34-gallon	34-gallon	34-gallon	34-gallon	48-gallor
Diesel Engine	29-gallon	29-gallon	34-gallon	34-gallon	48-gallor

### ENGINES

	6.2L 2-Valve Gas V8 FFV	7.3L 2-Valve Gas V8 FFV	6.7L Power Stroke® V8 Turbo Diesel			
Horsepower	385 hp @ 5,750 rpm	<b>430 hp</b> @ 5,500 rpm	<b>475 hp</b> @ 2,600 rpm			
Torque	430 lbft. @ 3,800 rpm	<b>475 lbft.</b> @ 4,000 rpm	1,050 lbft. @ 1,600 rpm			
Configuration	SOHC	OHV	OHV (32-valve)			
Electronic fuel injection	Sequential multi-port	Port fuel injection	High-pressure common-rail			
Induction system	Specially tuned	Naturally aspirated	Single-sequential turbocharger; charged air cooler			
Block material	Cast iron	Cast iron	Compacted graphite iron			
Valve operation	Roller-rocker shafts	Push rod/rocker arms	Push rod/rocker arms			
Camshaft drive	Silent chain	Chain	Gear			
Compression ratio	9.8:1	10.5:1	15.8:1			
Recommended fuel	Regular unleaded or E85; bi-fuel-capable CNG or propane autogas (requires available upfit)	Regular unleaded	Ultra-low-sulfur diesel or B29 (containing 20% or less biodiesel)			

### REAR AXLES

Engine	Configuration	Standard	Available
6.2L Gas	F-250/F-350 SRW	3.73 non-limited-slip	3.73 electronic-locking 4.30 electronic-locking
	F-350 DRW	3.73 non-limited-slip	4.30 limited-slip
7.3L Gas	F-250 SRW	3.55 non-limited-slip	3.73 electronic-lockin 4.30 electronic-lockin 4.30 limited-slip 3.55 electronic-lockin 4.30 electronic-lockin 4.30 electronic-lockin 4.30 limited-slip 3.55 non-limited-slip 3.31 electronic-lockin
	F-350 SRW	3.73 electronic-locking	4.30 electronic-locking
	F-350 DRW	3.73 limited-slip	4.30 limited-slip
6.7L Diesel	F-250/F-350 SRW	3.31 non-limited-slip	3.55 non-limited-slip <sup>1</sup> 3.31 electronic-locking 3.55 electronic-locking <sup>1</sup>
	F-350 DRW	3.55 non-limited-slip	
	F-450 DRW	4.30 limited-slip	

### PAYLOAD GVWR & Maximum Payload Weight Ratings (lbs.)

		Regular Cab SuperCab™		Crew Cab		
	GVWR	141.6" WB	148.0" WB	164.2" WB	159.8" WB	176.0" WB
F-250 SRW	9,900	4,160	3,880	3,770	3,780	3,550
4x2	10,000	4,260	3,980	3,870	3,880	3,650
	10,600 <sup>2</sup>	3,940²				
	10,700 <sup>2</sup>		3,770²			
	10,800²			3,740²	3,750²	3,520²
F-250 SRW	9,900	3,720	3,450	3,360	3,370	3,110
4x4	10,000	3,820	3,550	3,460	3,470	3,210
F-350 SRW	10,800 <sup>2</sup>	3,270²	3,460²	3,310 <sup>2</sup>	3,320²	3,040 <sup>2</sup>
F-350 SRW	10,000	4,060	3,810	3,690	3,650	3,420
4x2	10,100	4,160	3,910			
	10,200				3,850	
	10,400			4,090		
	10,500	4,500				
	10,600	3,930	4,350			4,020
	10,700		3,800		4,290	
	10,800				3,720	
	10,900			4,540	,	
	11,000			3,980		
	11,100	4,380		,		4,460
	11,200	,	4,250			,
	11,300		,		4,160	
	11,400			4,320	,	4,020
	11,500			4,420		4,120
F-350 SRW	10,000	3,630	3,370	3,260	3,220	2,990
4x4	10,400	4,030	,		,	
	10,500	,	3,870			
	10,600				3,820	
	10,800			4,060		
	10,900	4,470				3,890
	11,000	3,910	4,320			
	11,100				4,260	
	11,200				3,700	
	11,300		4,610	4,500	4,460	4,230
	11,400	4,960	4,020	4,600	3,840	4,320
	11,500	4,350	4,120	4,700	3,940	4,420
	11,800			4,900		
	11,900					4,730
	12,000					4,190
	12,400					4,580
F-350 DRW	13,000	6,660		6,190		5,960
F-350 DRW 4x2	14,000	7,850 <sup>3</sup>		7,190		6,960
F-350 DRW	13,000	6,210		5,770		5,530
4x4	14,000	7,210		6,770		6,530
F-450 DRW 4x2	14,000	6,210				5,630
F-450 DRW 4x4	14,000	5,900				5,320

### All best-in-class configurations shown **bolded** and in color.

SRW = Single Rear Wheel DRW = Dual Rear Wheel WB = Wheelbase GVWR = Gross Vehicle Weight Rating GCWR = Gross Combined Weight Rating 1. Restrictions may apply. See your dealer for details. 2. Requires available F-250 High-Capacity Trailer Tow Package. 3. Requires available F-350 Gas Heavy-Duty Payload Package. 4. Gooseneck tow rating shown. 5th-wheel tow rating limited to 5th-wheel hitch rating of 19,000 lbs. 5. Requires TREMOR® Off-Road Package. 6. Gooseneck tow rating shown. 5th-wheel tow rating limited to 5th-wheel hitch rating of 32,500 lbs. 7. 50% Weight Distribution setup required.

TOWING GCWR & Maximum Loaded Trailer Weight Ratings (lbs.) - SAE J2807 Compliant

				Regular Cab			SuperCab			Crew Cab			
				Conventional			Conventional			Conventional			
	Engine	Axle Ratio	GCWR	Weight Carrying	Weight Distribution	5th-Wheel/ Gooseneck	Weight Carrying	Weight Distribution	5th-Wheel/ Gooseneck	Weight Carrying	Weight Distribution	5th-Wheel, Gooseneck	
F-250 SRW 4x2 6.2L Gas 7.3L Gas 6.7L Diese	6.2L Gas	3.73	19,500	13,000	13,300	13,300	13,000	13,000	13,000	12,900	12,900	12,900	
		4.30	22,000	13,000	14,000	15,800	14,000	15,000	15,500	15,000	15,000	15,400	
	7.3L Gas	3.55	21,800	13,000	14,000	15,400	14,000	15,000	15,200	14,900	15,000	15,100	
		4.30	26,000	13,000	14,000	19,500	14,000	15,000	19,300	15,000	15,000	19,200	
	6.7L Diesel	3.31	23,500	14,000	15,000	16,400	15,000	15,000	16,200	15,000	15,000	16,100	
			30,000 <sup>2</sup>	14,000²	15,200²	22,8002,4	15,200²	15,200²	22,0002,4	18,200²	18,200²	21,7002,4	
		3.55	30,000²	14,000²	15,200²	22,8002,4	15,200²	15,200²	22,0002,4	18,200²	18,200²	21,7002,4	
	6.2L Gas	3.73	19,500	12,900	12,900	12,800	12,600	12,600	12,600	12,500	12,500	12,500	
4x4		4.30	22,000	14,000	15,000	15,300	15,000	15,000	15,100	15,000	15,000	15,000	
	7.3L Gas	3.55	21,800	14,000	15,000	15,000	14,700	14,800	14,700	14,700	14,700	14,700	
		4.30	24,9005							15,000 <sup>5</sup>	15,000⁵	17,500⁵	
			26,000	14,000	15,000	19,100	15,000	15,000	18,800	15,000	15,000	15,000	
6.7L Diese	6.7L Diesel	3.31	23,500	14,000	15,000	16,000	15,000	15,000	15,500	15,000	15,000	18,600	
			30,000²	14,000²	15,000²	21,8002,4	20,000²	20,000²	20,1002,4	20,000²	20,000 <sup>2</sup>	19,100 <sup>2,4</sup>	
		3.55	30,000²	14,000²	15,000²	21,8002,4	20,000²	20,0002	20,1002,4	20,000²	20,000²	19,1002,4	
F-350 SRW 6.2L Gas	6.2L Gas	3.73	19,500	13,000	13,200	13,100	12,800	12,800	12,800	12,700	12,700	12,600	
4x2		4.30	23,000	13,000	14,000	16,600	15,000	15,000	16,300	15,000	15,000	16,100	
	7.3L Gas	3.73	23,500	13,000	14,000	17,000	15,000	15,000	16,800	15,000	15,000	16,600	
		4.30	27,500	13,000	14,000	21,0004	15,000	15,000	20,8004	15,000	15,000	20,6004	
	6.7L Diesel	3.31/ 3.55	30,000	14,000	15,000	22,8004	15,000	15,000	22,6004	18,200	18,200	22,4004	
F-350 SRW	6.2L Gas	3.73	19,500	12,700	12,700	12,600	12,400	12,400	12,400	12,300	12,300	12,200	
4x4		4.30	23,000	14,000	15,000	16,100	15,000	15,000	15,900	15,000	15,000	15,700	
	7.3L Gas	3.73	23,500	14,000	15,000	16,600	15,000	15,000	16,300	15,000	15,000	16,200	
		4.30	27,500	14,000	15,000	20,6004	15,000	15,000	20,3004	15,000	15,000	20,2004	
	6.7L Diesel	3.31/ 3.55	30,000	14,000	15,000	22,4004	20,000	20,000	22,2004	20,000	20,000	22,0004	
F-350 DRW	6.2L Gas	6.2L Gas	3.73	20,000	13,200	13,200	13,200	12,700	12,700	12,700	12,500	12,500	12,500
4x2		4.30	23,500	16,700	16,700	16,700	16,200	16,200	16,200	16,000	16,000	16,000	
	7.3L Gas	3.73	24,000	17,000	17,200	17,200	16,700	16,700	16,700	16,500	16,500	16,500	
		4.30	28,000	17,000	21,000	21,200	18,000	20,700	20,700	19,000	20,500	20,500	
	6.7L Diesel	3.55	40,000	18,000	21,000	32,400	18,000	21,200	32,000	19,000	21,200	31,800	
		4.10	43,400	18,000	21,000	35,750 <sup>6</sup>	18,000	21,200	35,400 <sup>6</sup>	19,000	21,200	35,200 <sup>6</sup>	
F-350 DRW	6.2L Gas	3.73	20,000	12,800	12,800	12,700	12,300	12,300	12,300	12,100	12,100	12,000	
4x4		4.30	23,500	16,300	16,300	16,200	15,800	15,800	15,800	15,600	15,600	15,500	
	7.3L Gas	3.73	24,000	16,800	16,800	16,700	16,300	16,300	16,300	16,100	16,100	16,000	
		4.30	28,000	18,000	20,000	20,700	18,000	20,000	20,300	19,000	20,100	20,000	
	6.7L Diesel	3.55	40,000	18,000	20,000	32,000	19,000	21,200	31,600	21,200	21,200	31,300	
5.		4.10	43,400	18,000	20,000	35,400 <sup>6</sup>	19,000	21,200	35,000 <sup>6</sup>	21,200	21,200	34,700 <sup>6</sup>	
F-450 DRW 6.7L Diese 4x2	6.7L Diesel	4.30	43,500							24,2007	24,200 <sup>7</sup>	34,600 <sup>6</sup>	
			45,300	21,2008	21,2008	37,000 <sup>6</sup>							
F-450 DRW	6.7L Diesel	4.30	43,500							<b>24,200</b> <sup>7</sup>	<b>24,200</b> <sup>7</sup>	32,6006	

Payload Notes: Maximum payload capabilities are for properly equipped base vehicles with required equipment and a 150-lb. driver and vary based on cargo, vehicle configuration, accessories and number of passengers. See label on door jamb for carrying capacity of a specific vehicle. For additional information, see your Ford Dealer.


Towing Notes: Trailer tongue (trailer king pin for 5th-wheel towing) load weight should be 10% (15% for 5th-wheel towing) of total loaded trailer weight. Make sure vehicle payload (reduced by option weight) will accommodate trailer tongue (trailer king pin for 5th-wheel towing) load weight and weight of passengers and cargo added to towing vehicle. Addition of trailer tongue (trailer king pin for 5th-wheel towing) load weight and weight of passengers and cargo must not cause vehicle weights to exceed rear GAWR or GVWR. These ratings can be found on the vehicle Safety Compliance Certification Label.

Horsepower, torque, payload and towing are independent attributes and may not be achieved simultaneously.



F-250 XLT with available XLT Value Package in Oxford White accessorized with 5" black step bars, hood deflector, side window deflectors, hard-folding tonneau cover,1 heavy-duty splash guards, chrome front tow hooks, LED fog lamps,1 and rear wheel-well liners





Floor liners

5th-wheel hitch kits

Dash cam systems1



1. Ford Licensed Accessory.

Ford and Oval Device, Active Motion, AdvanceTrac, Antimatter, BLIS, BoxLink, Built Ford Proud, Built Ford Tough, F-Series, Ford Co-Pilot360, Ford Credit, Ford Protect, Ford Telematics, FordPass, FX4, LARIAT, MyKey, PLATINUM, Power Stroke, PowerScope, Pro Trailer Backup Assist, Roll Stability Control, RSC, Safety Canopy, SecuriCode, SecuriLock, SelectShift, SOS Post-Crash Alert System, Super Duty, SuperCab, SYNC, TorgShift, Trail Control and related marks are trademarks of Ford Motor Company.

Apple, Apple CarPlay and iPhone are trademarks of Apple Inc., registered in the U.S. and other countries. BANG & OLUFSEN and B&O are registered trademarks of Bang & Olufsen Group. Licensed by Harman Becker Automotive Systems Manufacturing Kft. All rights reserved. Google, Android, Android Auto and Google Play are trademarks of Google LLC. Requires the Android Auto app on Google Play and an Android compatible smartphone running Android™ 5.0 or higher. HD Radio is a proprietary trademark of iBiquity Digital Corporation. King Ranch is a registered trademark of King Ranch, Inc. Miko is a registered trademark of Miko s.r.l. SiriusXM and all related marks and logos are trademarks of Sirius XM Radio Inc. WARN is a registered trademark of WARN Industries

Comparisons based on competitive models (class is Full-Size Pickups over 8,500 lbs. GVWR), publicly available information and Ford certification data at time of release. Vehicles may be shown with optional aftermarket and upfit equipment. Features may be offered only in combination with other options or subject to additional ordering requirements/limitations. Dimensions and capacity ratings shown may vary due to optional features and/or production variability. Information is provided on an "as is" basis and could include technical, typographical or other errors. Ford makes no warranties, representations, or guarantees of any kind, express or implied, including but not limited to, accuracy, currency, or completeness, the operation of the information, materials, content, availability, and products. Ford reserves the right to change product specifications, pricing and equipment at any time without incurring obligations. Your Ford Dealer is the best source of the most up-to-date information on Ford vehicles. Body manufacturers are responsible for compliance certification of the completed vehicle. The Ford New Vehicle Limited Warranty and any government certification made by Ford shall cover only the vehicle as manufactured by Ford and shall not extend to any addition, modification or change of or to the vehicle by the Ford Authorized Pool Account.



**New Vehicle Limited Warranty.** We

ownership experience to be the best it can have the security of knowing that help be. Under this warranty, your new vehicle may be only a phone call away should you auto insurance. Ford Insure works with comes with 3-year/36,000-mile bumperto-bumper coverage, 5-year/60,000-mile Powertrain Warranty coverage, 5-year/ 60,000-mile safety restraint coverage, and 5-year/unlimited-mile corrosion coverage – all with no deductible. The Ford 6.7L Power Stroke® diesel engine gets 5-year/100,000-mile warranty coverage. Please ask your Ford Dealer for a copy of this limited warranty.

Ford Credit. Get the ride you want. Whether you plan to lease or buy, Ford Credit has the option that's right for you. Ask your Ford Dealer for details or visit us online at ford.com/finance.

Roadside Assistance. Covers your want your Ford F-Series Super Duty® pickup vehicle for 5 years or 60,000 miles, so you run out of fuel, lock yourself out of the vehicle or need a winch back to a paved road, a battery jump start or towing. Your Ford Dealer can provide complete details on all of these advantages.

Ford Protect™ Extended Service

**Plans.** Whether you purchase or lease your Ford vehicle, insist on genuine Ford Protect extended service plans. Ford Protect has a variety of plans to give you peace-of-mind protection whether you want vehicle component or maintenance or agents. Subject to underwriting coverage. Plus, they are fully backed by Ford and honored at all Ford dealerships and availability varies; program criteria in the U.S., Canada and Mexico. When you visit your dealer, insist on genuine Ford Protect extended service plans.

Ford Insure. Insurance that lets you earn discounts for safe driving, offering a maximum discount of 40% off your your 2021 Super Duty to gauge driving habits and calculate a discount based on how you drive. Visit www.fordinsure.com to learn more.

American Road Services Company LLC (a Ford affiliate) is the licensed insurance agency offering Ford Insure and is underwritten by Nationwide Mutual Insurance Company and affiliates. Home Office: Columbus, OH. Ford Motor and Ford Credit are not insurance companies all limited warranties. guidelines, review and approval. Details differ in California. Discounts do not apply to all coverage elements; actual savings vary by state, coverage selections, rating factors and policy changes.

Ford Original Accessories. They're warranted for whichever provides you the greatest benefit: 24 months/unlimited mileage, or the remainder of your Bumperto-Bumper 3-year/36,000-mile New Vehicle Limited Warranty.

### Ford Licensed Accessories (FLA)

are warranted by the accessory manufacturer's warranty. FLA are designed and developed by the accessory manufacturer and have not been designed or tested to Ford Motor Company engineering requirements. Contact your Ford Dealer for details and/or a copy of





From day one, we had the future in mind. And over 117 years later, we continue that tradition of innovation with Ford Co-Pilot360,™ helping push us closer to autonomous driving, the latest generation of SYNC® to communicate untethered and our first fully electric vehicle – Ford Mustang Mach-E.®

We've always had our mind on the future. Now we're building it.

21FSDPDF © 2020 Ford Motor Company

### The FordPass™ App

Meet FordPass. The app that puts your ownership experience in the palm of your hand.





Access complimentary remote features<sup>1</sup> like start/stop, lock/unlock, schedule a start, locate vehicle and vehicle status check when your vehicle is equipped with FordPass Connect<sup>2</sup>



With FordPass Rewards, earn Points to use toward complimentary maintenance<sup>3</sup> or accessories when you buy or lease a new Ford vehicle



Earn 10 FordPass Rewards Points for every \$1 spent on vehicle service and maintenance



Get help on the road with 24/7 Roadside Assistance<sup>4</sup>

### Download the FordPass App today.

1. Remote start and remote lock/unlock require power door locks. 2. FordPass Connect, the FordPass App, and complimentary Connected Service are required for remote features (see FordPass Terms for details). Connected service and features depend on compatible AT&T network availability. Evolving technology/cellular networks/vehicle capability may limit functionality and prevent operation of connected features. Connected service excludes Wi-Fi hotspot. FordPass App, compatible with select smartphone platforms, is available via download. Message and data rates may apply. 3. Modem must be activated within 60 days of purchase through the FordPass App on a smartphone and remain active for at least 6 months after activation. Buyers of non-modem-equipped vehicles will also receive Points for complimentary maintenance after enrollment. Visit a participating dealer for details or go to FordPassRewards.com. 4. Roadside assistance is included for certain owners and available to everyone for a per-service fee.



