







Full of style. And whatever else you want to bring.

Looks like sporty just got sportier. The 2018 Fit has new sportier styling, while upholding its unmatched versatility and fun-to-drive attitude. Add in Honda-tuned handling and this is a ride you'll want to share. Plus, with impressive fuel consumption ratings and driver-assistive technologies, the Fit has a good head on its shoulders. The Honda Sensing™ suite of safety and driver assist features, now standard on all CVT trims, include Adaptive Cruise Control (ACC)¹, Collision Mitigation Brake Braking System™ (CMBS®)¹, Lane Keeping Assist System (LKAS)¹ and more. With a sportier look and new advanced tech features, the 2018 Fit continues to impress.







The Fit has been working out.

The 2018 Fit features a sportier new look that will have eyes on you. Up front, the Fit has a sophisticated new face thanks to the high-quality piano-black garnish and bold new front grille. The aggressive headlights and available fog lights are smoothly integrated into the body with available mirror-integrated LED turn indicators on both sides. Around back, the low and wide sporty styling continues, with a redesigned rear complemented by sharper looking LED brake lights. Additionally, the new Sport trim features an even more aggressive look thanks to the aero form features at the front, sides and rear, including a front lower spoiler highlighted with an orange pinstripe. An exclusive black finish on the 16-inch alloy wheels further adds to the aggressive look, as does the exhaust finisher and rear diffuser with an orange pinstripe around back. To complete the look, the Sport badge tells the world what you're all about.

Key Features

LED brake lights

Available 16" alloy wheels


Available integrated fog lights

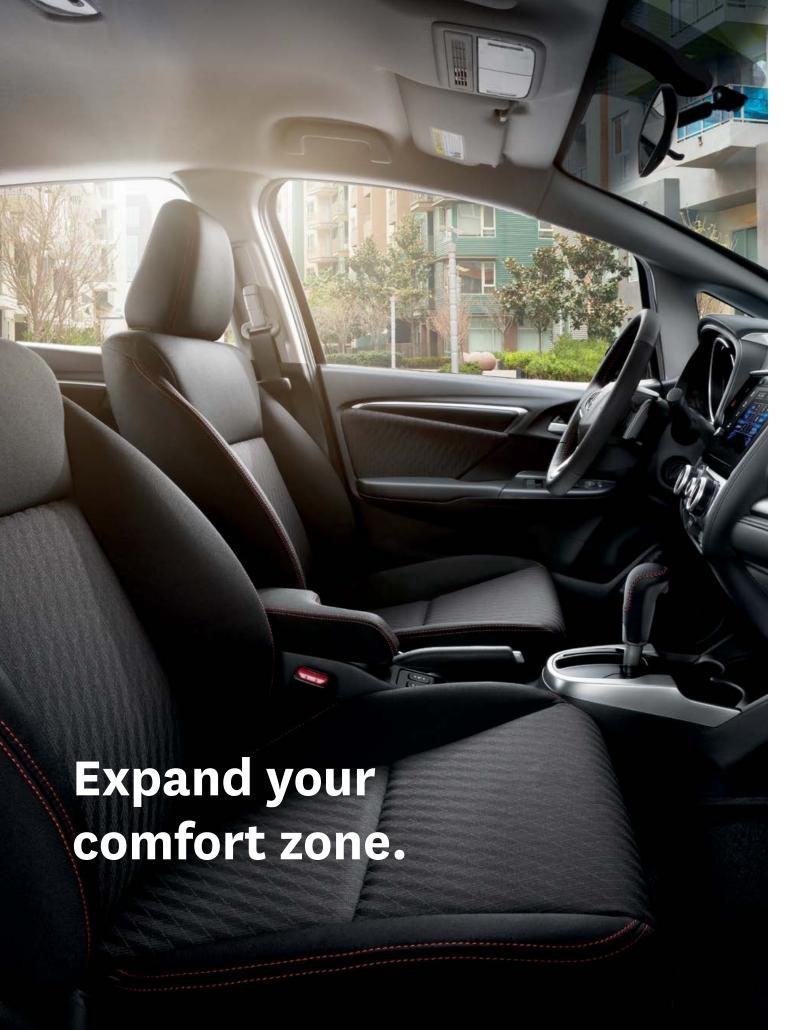
Available one-touch power

moonroof with tilt feature

Available mirror-integrated

LED turn indicators











AVAILABLE STEERING WHEEL-MOUNTED PADDLE SHIFTERS

You know that it's what's inside that counts just as much as what's on the outside. That's why the 2018 Fit is designed to surround you in sophistication and convenience. The available proximity key entry system with pushbutton start makes it even easier to get in and get going. Style and comfort are a priority throughout, with the available heated front seats, available leather-trimmed seating surfaces and available leather-wrapped steering wheel giving the interior a premium feel. For a more luxurious touch, black fabric sport seats are available on the Fit Sport trim. Add in a driver-focused design highlighted by the height-adjustable driver's seat and available leather-wrapped shift knob, and you have an interior that punches well above its class. Because you care about the details. And so do we.

Key Features

60/40 Split 2nd-Row Magic Seat®

Available proximity key entry system with pushbutton start

Available heated front seats

Available leather trimmedseating surfaces

Available leather-wrapped

Available leather-wrapped shift knob

Available black fabric sport seats











The Fit was designed with space in mind. The 60/40 Split 2nd-Row Magic Seat® and its four seating modes have the answer for virtually any situation, and the wide-open rear doors and low cargo floor make it a breeze to load.

TALL MODE

Don't sweat the tall stuff. Fold up the 60/40 Split 2nd-Row Magic Seat® for cargo that needs to stand upright.

UTILITY MODE

In utility mode, cargo space is in high supply. Simply fold down the 60/40 Split 2nd-Row Magic Seat® and you'll free up the Fit's top-class² 1,492 litres of cargo space.

REFRESH MODE

A subcompact you can lounge in? Believe it. Just pop off the front seat head restraints and fold back the front seats to create a comfy relaxation space.

LONG MODE

Headed to the cottage? You'll love the cabin space of the Fit. You can fold down just the right side of the rear seat and fold back the front passenger's seat and comfortably fit longer items.

^{1.} None of the features we describe are intended to replace the driver's responsibility to exercise due care while driving. Drivers should not use handheld devices or operate certain vehicle features unless it is safe and legal to do so. Some features have technological limitations. For additional feature information, limitations and restrictions, please visit www.honda.ca/disclaimers and refer to the vehicle's Owner's Manual.

and refer to the vehicle's Owner's Manual.

2. Based on information available to Honda Canada Inc. as of July 31, 2017.

Accessories are key. Or keyless, if you choose the remote engine starter.







MOONROOF VISOR



DOOR VISORS



REMOTE ENGINE STARTER KEY FOB



REAR BUMPER APPLIQUÉ



SIDE UNDERBODY SPOILER



BODY SIDE MOLDING



16" ALLOY WHEEL, BLACK



FOG LIGHTS



Other Accessories Available

16" alloy wheel, silver

Door edge guards

Fog light garnish


Hood edge deflector

Accessories and packages are subject to inventory availability.

To each their own accessories.



DOOR SILL TRIM, ILLUMINATED



INTERIOR ILLUMINATION, BLUE



ALL-SEASON FLOOR MATS



CARGO ORGANIZER, SOFT



REAR SEAT BACK PROTECTOR



CARGO LINER



ILLUMINATED CONSOLE





ARMREST CONSOLE



Other Accessories Available

Auto day/night mirror attachment

Cargo net

Cargo tray

Centre pocket liner


Shift knob, titanium

Accessories and packages are subject to inventory availability.







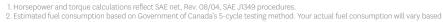


A thirst for fun, not fuel.


Wherever you're going, the 2018 Fit is designed with fuel efficiency in mind and is a downright joy to drive. Take 128 hp¹ and bump up the fun factor with the available continuously variable transmission (CVT), paired with the steering wheel-mounted paddle shifters available on Sport and above trims. If stick is your thing, go for the 6-speed manual transmission and 130 hp¹. Either way, the 1.5-litre, 16-valve, Direct Injection, i-VTEC® Earth Dreams™ engine has been designed to increase fuel economy without sacrificing performance. And with enhanced handling performance and ride comfort, the 2018 Fit makes for a sporty and nimble ride with stability, responsiveness and quiet comfort. Add in the Eco Assist™ system and the available ECON mode button, and it's no wonder the Fit earns fuel consumption ratings of as low as 7.0/5.9/6.5 L/100 km² (City/Highway/Combined; LX CVT trim). How's that for good fun?


Key Features

1.5-litre, 16-valve, Direct Injection,
DOHC, i-VTEC* 4-cylinder engine
Available CVT with available
paddle shifters
Up to 130 horsepower¹
Earth Dreams™ technology
Eco Assist™ system



z. Estimated fuel consumption based on Government of Canada's 5-cycle testing method. Your actual fuel consumption will vary based on driving habits and other factors – use for comparison only. For more information on 5-cycle testing, visit http://vehicles.nrcan.gc.ca





New Fit. New toys.

Wherever you're headed, in the 2018 Fit you'll have the right features to satisfy all of your tech-needs. With available Apple CarPlay™¹² and Android Auto™¹², you'll be able to seamlessly connect your compatible smartphone to let you use some of your apps. The 2018 Fit also features an available new 7" Display Audio System with HondaLink™¹² Next Generation. These new features make staying in touch with family and friends more convenient and your drive more entertaining. The 2018 Fit is designed with your driving experience in mind with features like the available Honda LaneWatch™ blind spot display¹, the available Honda Satellite-Linked Navigation System,™²³ and the multi-angle rearview camera¹ with available dynamic guidelines. From outside to in, the 2018 Fit has all the toys to keep you and your passengers happy.

Key Features

HandsFreeLink™-bilingual Bluetooth® wireless mobile phone interface^{1,2}

Available 7" Display Audio System¹

Available 180-watt AM/FM audio system with MP3/Windows Media* Audio playback capability and 6 speakers

Available SiriusXM™1,4

Available text message function^{1,2}

Available Wi-Fi tethering²

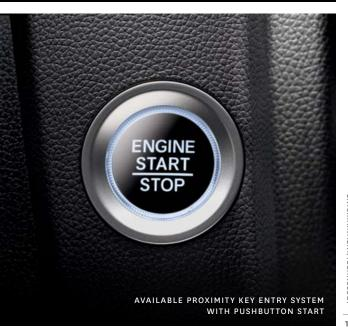












^{1.} None of the features we describe are intended to replace the driver's responsibility to exercise due care while driving. Drivers should not use handheld devices or operate certain vehicle features unless it is safe and legal to do so. Some features have technological limitations. For additional feature information, limitations and restrictions, please visit www.honda.ca/disclaimers

^{2.} Only compatible with certain devices and operating systems. Operation may be dependent upon: 1. connection to vehicle's built-in Wi-Fi hotspot, or 2. GPS satellite signal reception and available cellular data and/or voice connection; associated charges (incl. data plans, roaming charges and/or other amounts charged by your wireless carrier) may apply.

^{3.} Map database covers major metropolitan areas in Canada and the 48 contiguous U.S. states.

^{4.} Only available in certain areas. Includes a no-charge trial of three months.



The Honda Sensing™ technologies are designed to help improve the driver's situational awareness, and, in some cases, intervene to help avoid a collision or lessen its severity. Whether you're driving or sitting in the passenger seat, feel more confident with the added safety of driver assistive innovation from Honda.



COLLISION MITIGATION BRAKING SYSTEM™ (CMBS®)

To help reduce the likelihood or severity of a frontal impact, the available CMBS®1 is engineered to apply brake pressure if you don't slow down when it detects you're at risk of a collision. If it still senses an imminent collision, CMBS® is designed to brake firmly.



LANE DEPARTURE WARNING (LDW) SYSTEM

The available LDW system¹ is designed to monitor vehicle lane position and alert you if your vehicle drifts into a new lane when you haven't signaled.



LANE KEEPING ASSIST SYSTEM (LKAS)

The available LKAS¹ is engineered to gently correct your steering if you begin to leave a detected lane without signaling, applying torque progressively to the steering to help guide you back to the centre of the lane.



ROAD DEPARTURE MITIGATION (RDM) SYSTEM

The available RDM system¹ is designed to help steer and even apply the brakes to help keep the vehicle from leaving the road.




ADAPTIVE CRUISE CONTROL (ACC)

The available ACC system¹ is designed to keep a set speed and set following interval behind the vehicle detected ahead of yours.

The Honda Sensing™ suite of safety and driver assist features are only available on continuously variable transmission (CVT) vehicles.

^{1.} None of the features we describe are intended to replace the driver's responsibility to exercise due care while driving. Drivers should not use handheld devices or operate certain vehicle features unless it is safe and legal to do so. Some features have technological limitations. For additional feature information, limitations and restrictions, please visit www.honda.ca/disclaimers and refer to the vehicle's Owner's Manual



At Honda, we strive to provide a high level of standard safety features to help ensure the safety of occupants, other drivers and even pedestrians. This added peace of mind helps our drivers maintain the confidence to enjoy every road to the fullest.

Active safety

Controlled Braking

To assist with safe stopping, the 4-wheel Anti-lock Braking System¹ (ABS) is designed to help you maintain control under hard braking conditions, while Electronic Brakeforce Distribution (EBD) helps to optimize braking power based on weight distribution inside the vehicle. In addition, Brake Assist is engineered to help improve braking performance by applying brake pressure when a panic stop is detected.

Hill Start Assist1

If you take your foot off the brake when stopped on an incline, this feature is engineered to temporarily maintain brake pressure to help prevent your Fit from starting to roll backwards.

Vehicle Stability Assist (VSA*) with Traction Control

Vehicle Stability Assist¹ with Traction Control is designed to sense and help correct oversteer and understeer scenarios to enhance handling and cornering stability, while Traction Control is designed to minimize wheel spin when accelerating on loose or slippery surfaces, helping to inspire greater driver confidence.

Passive safety

Seat belt safety

The Fit helps prepare you for the unexpected with 3-point height-adjustable front seat belts with automatic tensioning system and 3-point rear seat belts.

Child safety

The Fit features childproof rear door locks, as well as rear seat Lower Anchors and Tethers for Children (LATCH), which give you a simple and convenient method to install compatible child safety seats without using the vehicle's seat belt system.

Pedestrian safety

Innovative pedestrian safety features include an energy-absorbing hood and front fenders and deformable wiper pivots.

Advanced Compatibility Engineering™ (ACE™) body structure

The highly innovative, next-generation Advanced Compatibility Engineering™ (ACE™) body structure is engineered to help disperse frontal impact energy to enhance occupant protection, while more effectively controlling it in a severe collision to help prevent intrusion into the passenger cabin.

Six standard airbags

The cabin of the Fit contains six standard airbags. It features an i-SRS front airbag system, as well side curtain airbags designed to deploy in the event of a rollover. Plus, it has SmartVent™ side airbags, which are designed to deploy in a manner that mitigates the risk of injury to out-of-position or smaller occupants.

HondaLink™ Assist Automatic Emergency Response System

The available HondaLink Assist
Automatic Emergency Response
System^{1,2,3} helps you get the help you
need when you need it most. If the
airbags deploy, your Display Audio
System¹ is designed to automatically
attempt to put you on a call with
an operator who will forward your
location to first responders if needed.
It works with any compatible
Bluetooth®-paired phone as long
as it has reception, does not require
a subscription and gives you added
peace of mind while you're on
the road.

^{1.} None of the features we describe are intended to replace the driver's responsibility to exercise due care while driving. Drivers should not use handheld devices or operate certain vehicle features unless it is safe and legal to do so. Some features have technological limitations. For additional feature information, limitations and restrictions, please visit www.honda.ca/disclaimers and refer to the vehicle's Owner's Manual

^{2.} Only compatible with certain devices and operating systems. Cellular data and/or voice charges may apply, including roaming charges and/or other amounts charged by your wireless carrier



















The Power of Dreams, in all their forms.

At Honda, we're committed to being a leader in innovative thinking. It's part of everything we do, from the design of our vehicles to the way we work. We have a proud tradition of turning ideas into products and initiatives that help move and improve people's lives in every conceivable way. Today, our innovation manifests itself in many forms: our revolutionary Earth Dreams™ technology; the race-inspired performance of our motorcycles and automobiles; the world's most advanced humanoid robot, ASIMO; HondaJet, the fastest, highest flying and most fuel-efficient aircraft in its class; and the first full line of fuel-efficient, low-emission, 4-stroke outboard motors. We continually strive to do things others think can't be done, because true innovation comes from daring to dream.

Beyond dreaming up new products, Honda believes we have a responsibility to help preserve our planet. This belief is why we make significant efforts to help ensure preservation of the environment in virtually all of our company's activities. It's why our head office in Markham, Ontario was designed and built to be LEED® (Leadership in Energy and Environmental Design) Gold Certified. It's why our Alliston, Ontario plant is ISO 14001 certified. And it's why Honda, along with our associates and families, has helped plant more than 140,000 trees in Canada over the last 11 years.

As we move forward, we will continue to honour our responsibility and tradition of turning innovative ideas into products that help make our world a better place. That's what we do. That's The Power of Dreams.







We're Here. At Honda, assistance and support are always available. The team of trained technicians at your Honda dealership will help keep your vehicle in terrific shape. If you need more information or assistance relating to your warranty, call us at 1-888-9-HONDA-9. For all of the latest Honda information, including product specifications, pricing, photos and more, visit honda.ca. It has everything you need to "design" your Honda and personalize it with items from a list of quality accessories.

We're Ready to Help. When you purchase a new Honda, you automatically receive Honda Plus Roadside Assistance. This service is available to you, or any authorized driver, 24 hours a day, 7 days a week, anywhere in Canada or the continental United States. Coverage is for 3 years over an unlimited distance and includes a 24-hour toll-free Honda Plus Roadside Assistance number, mechanical breakdown towing, emergency roadside service and many other helpful features. Ask your dealer for more information.

Honda Plus Extended Warranty. Experience added protection with Honda Plus coverage that is behind you for the road ahead. With available coverage options of up to 8 years/200,000 km, you can choose the one that best suits your needs. With a plan this wide-ranging, the only thing that's uncertain is where it will take you.

Honda Financial Services. Whether you buy or lease a Honda, Honda Financial Services can assist you with the process. Ask your dealer which lease or purchase plan best suits your needs.

New Honda Vehicle Warranty. The Honda warranty protection makes Power Train components a minor concern with the Honda 5-year/100,000-km No Nonsense Warranty. In addition to the Honda 5-year/100,000-km No Nonsense Warranty, you and your new Honda are protected by a Honda 3-year/60,000-km Distributor's Warranty as well as an additional series of warranties for such items as emission controls, body corrosion and more.

Genuine Honda Accessories give you the opportunity to fine-tune your new Honda just how you like it. Whether you want to turn up the style, the versatility or the exclusivity, every accessory is designed and built to adhere to the strictest Honda standards. See your dealer for full details.

Genuine Honda Replacement Parts are made to the same exacting standards as original Honda components and are guaranteed by the Genuine Honda Parts Warranty. Using Genuine Honda Parts will help to maintain the quality, reliability and performance of your vehicle.

Always use seat belts and appropriate child seats. Children 12 and under are safest when properly restrained in a rear seat. Properly secure all items stored in cargo areas. Always read the vehicle owner's manual for detailed vehicle operation and

Honda reserves the right to terminate or change any of the services and/or features listed in this brochure at any time, for any reason. Some features require registration. Certain features may transmit to Honda and/or other service providers a vehicle's location, operating conditions or other information that may be tied to the vehicle identification number (VIN) and can be combined to track a vehicle. For Honda's data use and Privacy Policies, see www.honda.ca/privacy. Specifications, features, illustrations and equipment shown in this brochure are based upon the latest available information at the time of publication. Although descriptions are believed to be correct, accuracy cannot be guaranteed. Honda reserves the right to make changes at any time, without notice or obligation, in colours, specifications, accessories, materials, models and trim availability. Some vehicles may be shown with optional equipment. Some vehicles shown may be U.S. models. Canadian specifications may vary. For Android Auto™ data use and privacy policy, see Terms and Privacy Policy for Android Auto™ app or contact Google Inc. at www.google.com. Android Auto is a trademark of Google Inc. For Apple CarPlay™ data use and privacy policy, see Terms and Privacy Policy for Apple CarPlay™ or contact Apple Inc. at www.apple.com. Apple CarPlay, Siri and iPhone are trademarks of Apple Inc., registered in the U.S. and other countries. Aha, the Aha logo, and the Aha trade dress are trademarks or registered trademarks of HARMAN International Industries, used by permission. Bluetooth is a registered trademark of SIG Inc. Blu-ray is a trademark of Blu-ray Disc Association. HomeLink and HandsFreeLink are registered trademarks or trademarks of Johnson Controls Technology. HD Radio™ is a proprietary trademark of iBiquity Digital Corp. HDMI is a registered trademark of HDMI Licensing LLC. Windows Media is a registered trademark of Microsoft Corporation. LEED® is a registered trademark of the U.S. Green Building Council, licensed to the Canada Green Building Council for use in Canada. © 2017 Sirius XM Canada Inc. "SiriusXM", the SiriusXM logo, channel names and logos are trademarks of SiriusXM Radio Inc. and are used under licence. Honda and all other marks used herein are trademarks or registered trademarks of Honda Motor Co., Ltd. Honda Canada Inc., 180 Honda Boulevard, Markham, ON, Canada L6C 0H9. 1-888-9-HONDA-9. www.honda.ca.

CVT: 128 @ 6600 CVT: 128 @ 6600 Torque (lbft. @ rpm)¹ MT: 114 @ 4600 MT: 114 @ 4600 MT: 114 @ 4600 Displacement (cc) 1498 1498 1498	EX CVT: 128 @ 6600 CVT: 113 @ 4600 1498 CVT: TIER 3 BIN 30 73 X 89.5 11.5:1 Regular EX EX	EX-L NAVI CVT: 128 @ 6600 CVT: 113 @ 4600 1498 CVT: TIER 3 BIN 30 73 X 89.5 11.5:1 Regular EX-L NAVI
Torque (lbft. @ rpm)¹ MT: 114 @ 4600 CVT: 128 @ 6600 CVT: 128 @ 6600 Displacement (cc) 1498 1498 1498 Emissions rating MT: TIER 3 BIN 125 CVT: TIER 3 BIN 30	CVT: 113 @ 4600 1498 CVT: TIER 3 BIN 30 73 X 89.5 11.5:1 Regular EX •	CVT: 113 @ 4600 1498 CVT: TIER 3 BIN 30 73 X 89.5 11.5:1 • • Regular EX-L NAVI
Torque (lbft. @ rpm)¹ MT: 114 @ 4600 CVT: 113 @ 4600 CVT: 118 @ 460	1498 CVT: TIER 3 BIN 30 73 X 89.5 11.5:1 Regular EX .	1498 CVT: TIER 3 BIN 30 73 X 89.5 11.5:1 • Regular EX-L NAVI
Emissions rating MT: TIER 3 BIN 125 CVT: TIER 3 BIN 30 CVT: TIER 3 BIN 105 TIER 3 BIN 105 TIER 3 BIN 105 TIER 3 BIN 105 TIER 3 BI	73 X 89.5 11.5:1 • • • Regular • •	CVT: TIER 3 BIN 30 73 X 89.5 11.5:1
Bore and stroke (mm) 73 x 89.5 20 x 8 x 8 x 8 x 8 x 8 x 8 x 8 x 8 x 8 x	73 X 89.5 11.5:1 • • • Regular • •	73 X 89.5 11.5:1 • • Regular EX-L NAVI
Compression ratio 11.5:1 11.5:1 11.5:1 Drive-by-Wire Throttle System™ • • • Eco Assist™ system • • • Recommended fuel Regular Regular Regular DRIVETRAIN DX LX SPORT Continuously variable transmission (CVT) Available Available 6-speed manual transmission (MT) • • • Steering wheel-mounted paddle shifters CVT model ECON mode button CVT model CVT model	11.5:1 Regular EX •	11.5:1 • Regular EX-L NAVI
Drive-by-Wire Throttle System™ • • • Eco Assist™ system • • • Recommended fuel Regular Regular Regular DRIVETRAIN DX LX SPORT Continuously variable transmission (CVT) Available Available 6-speed manual transmission (MT) • • • Steering wheel-mounted paddle shifters CVT model CVT model ECON mode button CVT model CVT model	Regular EX •	Regular EX-L NAVI
Eco Assist™ system Recommended fuel Regular Regular Regular Regular Regular Regular Regular Regular Regular Continuously variable transmission (CVT) 6-speed manual transmission (MT) Steering wheel-mounted paddle shifters ECON mode button • • • • • • • • • • • • • • • • • • •	Regular EX •	Regular EX-L NAVI •
Recommended fuel Regular Regular Regular DRIVETRAIN DX LX SPORT Continuously variable transmission (CVT) Available Available 6-speed manual transmission (MT) • • • Steering wheel-mounted paddle shifters CVT model ECON mode button CVT model CVT model	Regular EX •	Regular EX-L NAVI •
DRIVETRAIN Continuously variable transmission (CVT) 6-speed manual transmission (MT) Steering wheel-mounted paddle shifters ECON mode button DX Available Available Available CVT model CVT model CVT model	EX .	EX-L NAVI
Continuously variable transmission (CVT) 6-speed manual transmission (MT) 5-speed manual transmission (MT) 5-speed manual transmission (MT) 6-speed manual transmission (MT) 6-cvT model CVT model CVT model	· ·	•
6-speed manual transmission (MT) Steering wheel-mounted paddle shifters ECON mode button CVT model CVT model	•	
Steering wheel-mounted paddle shifters CVT model ECON mode button CVT model CVT model	•	
ECON mode button CVT model CVT model	•	
	• FX	•
BODY/SUSPENSION/CHASSIS DX LX SPORT	FX	•
EX OF OR		EX-L NAVI
Wheels 15" with full covers 15" with full covers 16" alloy, all black	16" alloy, black and silver	16" alloy, black and silver
All-season tires P185/60 R15 84T P185/60 R15 84T P185/55 R16 83H	P185/55 R16 83H	P185/55 R16 83H
Compact spare tire T135/80 D15 99M T135/80 D15 99M T135/80 D15 99M	T135/80 D15 99M	T135/80 D15 99M
Electric Power-Assisted Rack-and-Pinion Steering (EPS)	•	•
Stabilizer bars - front (mm) 25.4 25.4 25.4	25.4	25.4
MacPherson strut front suspension • • •	•	•
Steering wheel turns, lock-to-lock 2.51 2.51 2.51	2.51	2.51
Torsion-beam rear suspension • • •	•	•
Power-assisted, ventilated front disc/rear drum brakes • • •	•	•
Unit-body construction • • •	•	•
ACTIVE SAFETY DX LX SPORT	EX	EX-L NAVI
4-wheel Anti-lock Braking System ² (ABS) • • •	•	•
Brake Assist • • •	•	•
Collision Mitigation Braking System™ (CMBS®)² (HS*) CVT model CVT model	•	•
Electronic Brake-force Distribution (EBD) • • •	•	•
Forward Collision Warning (FCW) system ² (HS*) CVT model CVT model	•	•
Hill Start Assist ² • • • •	•	•
Vehicle Stability Assist ² (VSA®) with Traction Control	•	•
Lane Departure Warning (LDW) system ² (HS*) CVT model CVT model	•	•
Road Departure Mitigation (RDM) system ² (HS*) CVT model CVT model	•	•
HS* = Feature is a component of the Honda Sensing™ suite of safety and driver assist features. These features are only available on continuously variable transmission (CVT) vehi	cles.	
PASSIVE SAFETY DX LX SPORT	EX	EX-L NAVI
3-point front seat belts with automatic tensioning system • • •	•	•
3-point rear seat belts • • •	•	•
Next-Generation Advanced Compatibility Engineering™ (ACE™) body structure • • •	•	•
Childproof rear door locks • • •	•	•
i-SRS airbag system (front) • • •	•	•
Side curtain airbags with rollover sensor system • • •	•	•
SmartVent™ side airbags • • •	•	•
HondaLink™ Assist Automatic Emergency Response System ^{2.3,4} • • •	•	•
Lower Anchors and Tethers for Children (LATCH) • • •	•	•
DRIVER-ASSIST TECHNOLOGY DX LX SPORT	EX	EX-L NAVI
Adaptive Cruise Control (ACC) ² (HS*) CVT model CVT model	•	•
Lane Keeping Assist System (LKAS) ² (HS*) CVT model CVT model	•	•
Honda LaneWatch™ blind spot display²	•	•

HS* = Feature is a component of the Honda Sensing™ suite of safety and driver assist features. These features are only available on continuously variable transmission (CVT) vehicles

EXTERIOR	DX	LX	SPORT	EX	EX-L NAVI
Body-coloured heated power door mirrors	•	•	•	•	•
Folding door mirrors	•	•	•	•	•
Front lower spoiler			•		
Body-coloured door handles	•	•	•	•	•
Body-coloured rear roofline spoiler		•	•	•	•
Front splash guards	•	•		•	•
Hood insulator	•	•	•	•	•
Integrated fog lights			•	•	•
LED brake lights	•	•	•	•	•
Multi-reflector halogen headlights	With auto-off	With auto-off	With auto-off	With auto-on/off	With auto-on/off
One-touch power moonroof with tilt feature				•	•
Rear window defroster	•	•	•	•	•
Intermittent windshield wipers	•	•	•	Variable	Variable
Intermittent rear window wiper/washer	•	•	•	•	•
Roof-mounted antenna	•	•	•	•	•
Rear exhaust finisher			•		
Rear bumper diffuser			•		
Side sill garnish			•		
Mirror-integrated LED turn indicators					•
COMFORT & CONVENIENCE	DX	LX	SPORT	EX	EX-L NAVI
12-volt power outlet	1	2	2	2	2
Adjustable tilt and telescopic steering column	•	•	•	•	•
Air conditioning with air-filtration system		•	•	•	

Mirror-integrated LED turn indicators					•
COMFORT & CONVENIENCE	DX	LX	SPORT	EX	EX-L NAVI
12-volt power outlet	1	2	2	2	9
Adjustable tilt and telescopic steering column	•		•	•	•
Air conditioning with air-filtration system				•	
Automatic climate control with air-filtration system					•
Cargo area light	•	•	•	•	
Cargo area tie-down anchors	•	•	•	•	•
Cargo cover		•	•	•	•
Carpet floor mats	•	•	•	•	•
Driver's and front passenger's vanity mirrors		•	•	•	•
Front door-pocket storage bins	•	•	•	•	•
Fuel consumption display	•	•	•	•	•
HandsFreeLink™-bilingual Bluetooth® wireless mobile phone interface ^{2,3}	•	•	•	•	•
Display Audio System ² with HondaLink™ ^{2,3} Next Generation and Honda Satellite-Linked Navigation System™ ^{2,5} with bilingual Voice Recognition					•
Immobilizer theft-deterrent system	•	•	•	•	•
Map lights	•	•	•	•	•
Multi-angle rearview camera ²	•	With dynamic guidelines	With dynamic guidelines	With dynamic guidelines	With dynamic guidelines
One-touch turn signals	•	•	•	•	•
Passenger-side seatback pocket		•	•	•	•
Power door locks	•	•	•	•	•
Power windows	•				
Power windows with auto-up/down driver's window		•	•	•	•
Proximity key entry system with pushbutton start				•	•
Remote entry system with security system	•	•	•	•	
Maintenance Minder™ system	•	•	•	•	•
Front row sun visors	•	•	•	Extendable	Extendable
Steering wheel-mounted cruise control		•	•	•	•
Tachometer	•	•	•	•	•
SEATING & TRIM	DX	LX	SPORT	EX	EX-L NAVI
60/40 Split 2nd-Row Magic Seat®		•			•
Adjustable front seat head restraints	•	•	•	•	•
Centre console with armrest and storage compartment		•	•	•	•
Driver's seat with manual height adjustment	•	•	•	•	•
Heated front seats		•	•	•	•
Leather-trimmed seating surfaces					•
Leather-wrapped steering wheel			•	•	•
Leather-wrapped shift knob			•	•	•
Seating capacity	5	5	5	5	5

ENTERTAINMENT	DX	LX	SPORT	EX	EX-L NAVI
160-watt AM/FM audio system with MP3/Windows Media® Audio playback capability and 4 speakers	•	•			
180-watt AM/FM audio system with MP3/Windows Media® Audio playback capability and 6 speakers			•	•	•
Bluetooth® Streaming Audio ^{2,3}	•	•	•	•	•
5-inch colour LCD screen	•				
Display Audio System² with HondaLink™2.3 Next Generation		•	•	•	Including Navigation ^{2,5}
Apple CarPlay™2,3 / Android Auto™2,3		•	•	•	•
HD Radio™ ⁶					•
Illuminated steering wheel-mounted audio controls		•	•	•	•
Siri Eyes Free compatibility ^{2,3}		•	•	•	•
SiriusXM™ ^{2,7}					•
Text message function ^{2,3}		•	•	•	•
USB device connector ³	1	2	2	2	2
Wi-Fi tethering ³		•	•	•	•
FUEL ECONOMY ⁸ (L/100 KM)	DX	LX	SPORT	EX	EX-L NAVI
Manual transmission (City/Hwy/Combined)	8.1/6.6/7.4	8.1/6.6/7.4	8.1/6.6/7.4	N/A	N/A
Continuously variable transmission (CVT) (City/Hwy/Combined)	N/A	7.0/5.9/6.5	7.6/6.5/7.0	7.6/6.5/7.0	7.6/6.5/7.0
DIMENSIONS	DX	LX	SPORT	EX	EX-L NAVI
Cargo volume – rear seat up/down (L)	470/1492	470/1492	470/1492	470/1492	470/1492
Curb weight - MT/CVT (kg)	1133/N/A	1147/1172	1161/1184	N/A/1203	N/A/1203
Fuel tank capacity (L)	40	40	40	40	40
Ground clearance - no-load/full-load (mm)	135/111	135/111	135/111	135/111	135/111
Headroom - front/rear (mm)	1003/953	1003/953	1003/953	964/954	964/954
Height (mm)	1524	1524	1524	1524	1524
Hip room - front/rear (mm)	1308/1145	1308/1145	1308/1145	1308/1145	1308/1145
Legroom - front/rear (mm)	1052/997	1052/997	1052/997	1052/997	1052/997
Length (mm)	4099	4099	4100	4099	4099
Passenger volume (L)	2710	2710	2710	2656	2656
Shoulder room – front/rear (mm)	1393/1336	1393/1336	1393/1336	1393/1336	1393/1336
Track - front/rear (mm)	1482/1472	1482/1472	1476/1466	1476/1466	1476/1466
Turning radius – curb-to-curb (m)	5.3	5.3	5.3	5.3	5.3
Wheelbase (mm)	2530	2530	2530	2530	2530
Width (mm)	1694	1694	1694	1694	1694
Width – including door mirrors/mirrors folded (mm)	2040/1823	2040/1823	2040/1823	2040/1823	2040/1823

^{1.} Horsepower and torque calculations reflect SAE net, Rev. 08/04, SAE J1349 procedures.
2. None of the features we describe are intended to replace the driver's responsibility to exercise due care while driving. Drivers should not use handheld devices or operate certain vehicle features unless it is safe and legal to do so. Some features have technological limitations. For additional feature information, limitations and restrictions, please visit www.honda.ca/disclaimers and refer to the vehicle's Owner's Manual.
3. Only compatible with certain devices and operating systems. Operation may be dependent upon: 1. connection to vehicle's built-in Wi-Fi hotspot, or 2. GPS satellite signal reception and available cellular data and/or voice connection; associated charges (incl. data plans, roaming charges and/or other amounts charged by your wireless carrier) may apply.
4. Operation requires wireless mobile phone to be paired with the vehicle. Operation is dependent upon cellular data and/or voice connection availability and GPS satellite signal reception.
5. Map database covers major metropolitan areas in Canada and the 48 contiguous U.S. states.

^{6.} Coverage varies by market.

o. Coverage values by Irlanet.
7. Only available in certain areas. Includes a no-charge trial of three months.
8. Estimated fuel consumption based on Government of Canada's 5-cycle testing method. Your actual fuel consumption will vary based on driving habits and other factors – use for comparison only. For more information on 5-cycle testing, visit http://vehicles.nrcan.gc.ca

Trims

KEY FEATURES:

- 130-hp1, 1.5-litre, 16-valve, Direct Injection, DOHC, i-VTEC® 4-cylinder engine
- 15" wheels with full covers
- 4-wheel Anti-lock Braking System²
- 12-volt power outlet
- 160-watt AM/FM audio system with MP3/Windows Media® Audio playback capability and 4 speakers
- 5" colour LCD screen
- 6-speed manual transmission (MT)
- 60/40 Split 2nd-Row Magic Seat®
- Adjustable tilt and telescopic steering column
- Bluetooth® Streaming Audio^{2,3}
- Body-coloured heated power door mirrors
- · Brake Assist · Cargo area light
- Driver's and front passenger's vanity mirrors
- Dual-stage, multiple-threshold front airbags (SRS)
- Fco Assist™ system
- Electric Power-Assisted Rack-and-Pinion Steering (EPS)
- Electronic Brake-force Distribution (EBD)
- Front door-pocket storage bins
- Fuel consumption display
- HandsFreeLink™-bilingual Bluetooth® wireless mobile phone interface^{2,3}
- Heated power door mirrors
- Hill Start Assist²
- Immobilizer theft-deterrent system
- Intermittent rear window wiper/washer
- Intermittent windshield wipers
- LED brake lights
- Maintenance Minder™ system • Multi-angle rearview camera²
- Multi-reflector halogen headlights with auto-off Next-Generation Advanced Compatibility Engineering™
- (ACE™) body structure • Power door locks
- Power windows
- Rear window defroster
- · Remote entry system with security system
- · Side curtain airbags with rollover sensor system
- SmartVent™ side airbags
- USB device connector
- Vehicle Stability Assist² (VSA®) with Traction Control

ADDS TO OR REPLACES DX FEATURES:

- Available 128-hp1, 1.5-litre, 16-valve, Direct Injection, DOHC, i-VTEC® 4-cylinder engine (CVT)
- 12-volt power outlet (2)
- · Air conditioning with air-filtration system
- Apple CarPlay™2,3 / Android Auto™2,3
- Available continuously variable transmission (CVT)
- Available ECON mode button (CVT model)
- Body-coloured rear roofline spoiler
- · Cargo cover
- Centre console with armrest and storage compartment
- Display Audio System² with
- HondaLink™2,3 Next Generation
- Heated front seats
- Honda Sensing™ Technologies (CVT only)
- HondaLink™ Assist Automatic Emergency Response System^{2,3,4}
- Power windows with auto-up/down driver's window
- Siri Eyes Free compatibility2,3
- Steering wheel-mounted cruise control
- Text message function^{2,3}
- USB device connector (2)3
- Wi-Fi tethering³

ADDS TO OR REPLACES LX FEATURES:

- 16" alloy wheels (Black finish)
- 180-watt AM/FM audio system with MP3/Windows Media® Audio playback capability and 6 speakers
- · Front lower spoiler
- Integrated fog lights
- Leather-wrapped shift knob
- Leather-wrapped steering wheel
- · Rear bumper diffuser
- Rear exhaust finisher
- · Side sill garnish
- Steering wheel-mounted paddle shifters (CVT only)

ADDS TO OR REPLACES SPORT FEATURES:

- Continuously variable transmission (CVT)
- Honda LaneWatch™ blind spot display²
- One-touch power moonroof with tilt feature
- Proximity key entry system with pushbutton start

EX-L NAVI

ADDS TO OR REPLACES EX FEATURES:

- Automatic climate control with air-filtration system
- Display Audio System² with HondaLink™^{2,3} Next Generation and Honda Satellite-Linked Navigation System™2,5 with bilingual Voice Recognition
- HD Radio™6
- Leather-trimmed seating surfaces
- Mirror-integrated LED turn indicators
- SiriusXM™2,7

HONDA SENSING™ TECHNOLOGIES

AVAILABLE ON CVT ONLY

- Collision Mitigation Braking System™2 (CMBS®)
- Forward Collision Warning (FCW) system²
- Lane Departure Warning (LDW) system²
- Road Departure Mitigation (RDM) system² Adaptive Cruise Control (ACC)²
- Lane Keeping Assist System (LKAS)2

Exterior & Interior Colours



*CVT Only.

I. Horsepower and torque calculations reflect SAE net, Rev. 08/04, SAE J1349 procedures."

^{2.} None of the features we describe are intended to replace the driver's responsibility to exercise due care while driving. Drivers should not use handheld devices or operate certain vehicle features unless it is safe and legal to do so. Some features have technological limitations, For additional feature information, limitations and restrictions, please visit www.honda.ca/disclaimers and refer to the vehicle's Owner's Manual. 3. Only compatible with certain devices and operating systems. Operation may be dependent upon: 1. connection to vehicle's built-in Wi-Fi hotspot, or 2. GPS satellite signal reception and available cellular data

and/or voice connection, associated charges (incl. data plans, roaming charges and/or other amounts charged by your wireless carrier) may apply. 4. Operation requires wireless mobile phone to be paired with the vehicle. Operation is dependent upon cellular data and/or voice connection availability and GPS satellite signal reception

^{5.} Map database covers major metropolitan areas in Canada and the 48 contiguous U.S. states.

^{7.} Only available in certain areas. Includes a no-charge trial of three months.