

















MAKE THE TRAILS, AND YOUR BRONCO, YOUR OWN

YOUR TRAIL TOOL BOX Here, rugged adventure is what you make it. Literally. Mix and match a number of options and features to build the Ford Bronco SUV that's tailored to your level of off-roading. A number of innovative technologies are also available to help get you from point A to point Z, and everywhere in between. Available Ford Trail Control,™ which requires the available 10-speed automatic transmission, manages throttle and braking at individual wheels, allowing you to focus more on steering when on difficult terrain. Available Trail Turn Assist reduces turning radius at low speeds to help you make those tight corners (requires 10-speed automatic transmission), and available Trail 1-Pedal Drive¹ (requires the 2.7L engine), enables low-speed crawling that lets you bring the vehicle to a stop, all without using the brake pedal.

1. One-Pedal Drive is an extra driving aid. It does not replace the driver's attention and judgment, or the need to apply the brakes. See Owner's Manual for details and limitations.

Always consult the Owner's Manual before off-road driving, know your terrain and trail difficulty, and use appropriate safety gear. U.S. models shown. Check with your dealer for available features and accessories.























CONNECT WITH MORE THAN JUST NATURE

SYNC® 4¹ is standard on every Ford Bronco model, bringing new levels of intelligence, conversational voice recognition and computing power to help make navigation, music and connecting your vehicle to your smartphone quick and easy.² SYNC 4 is viewable on either the standard 8" or available 12" touchscreen, which is offered with an available 360-Degree Camera. Available built-in Navigation¹.³ can give predictive destinations.


SYNC 4

Standard on all Bronco models.

- · 8" LCD capacitive touch screen with swipe capability
- Wireless phone connection
- Wireless Apple CarPlay® and Android Auto™ compatibility⁴
- · Digital Owner's Manual

12" screen and Information on Demand Panel are part of the High Package and are available on Outer Banks, Badlands and Wildtrak.

1. Functionality varies by market. 2. Don't drive while distracted or while using handheld devices. Use voice-operated systems when possible. Some features may be locked out while the vehicle is in gear. Not all features are compatible with all phones. 3. Availability varies by market. 4. Requires phone with active data service and compatible software. SYNC 4 does not control 3rd-party products while in use. 3rd parties are solely responsible for their respective functionality.









as well as a 2.7L twin-turbocharged

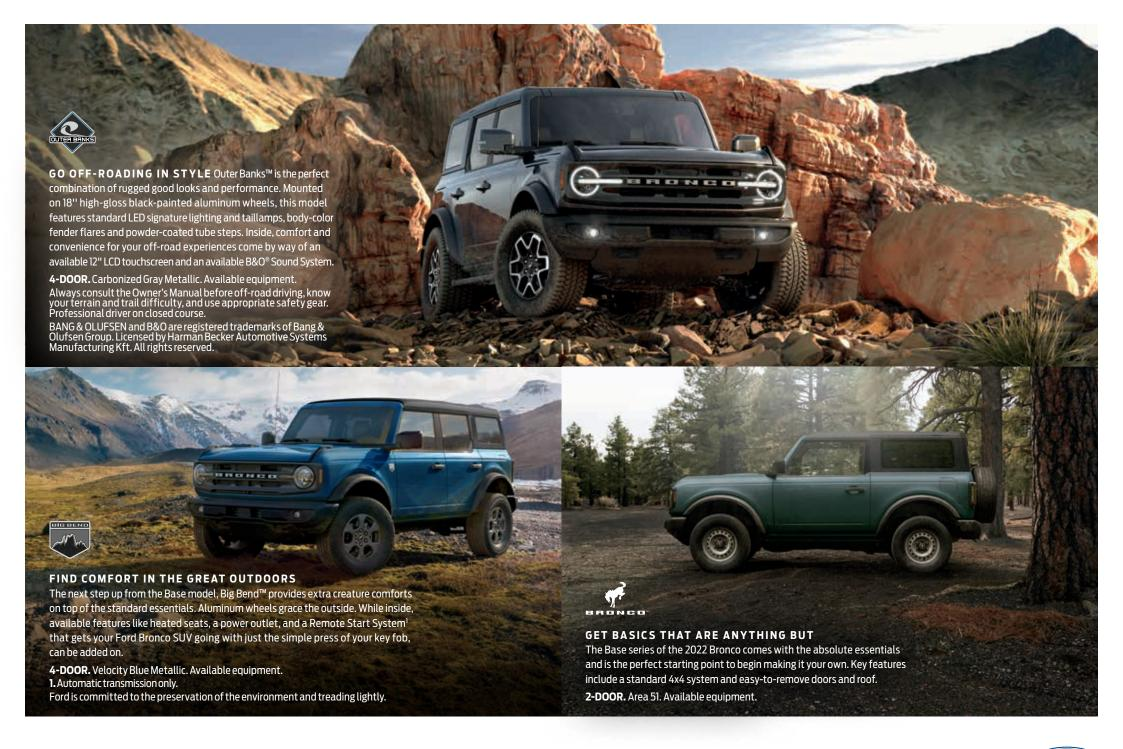
EcoBoost® engine, 10-speed automatic

including a black grille, black wheels and a unique WILDTRAK hood graphic, this

Bronco was born to thrill.

transmission, 35" tires, and exterior stylings


4-DOOR. Cactus Gray. Available equipment.












Colors are representative only. See your dealer for actual paint/trim options. 1. Additional charge. 2. Restrictions may apply. See your dealer for details.







STANDARD FEATURES

MECHANICAL

Electric power-assisted steering

Electronic parking brake

Power disc brakes with Anti-Lock Brake System (ABS)

FORD CO-PILOT360™ TECHNOLOGY

Auto High-Beam Headlamps

Hill Descent Control™ (7-speed manual transmission only)

Hill Start Assist

Post-Collision Braking

Pre-Collision Assist with Automatic Emergency Braking (AEB)

Rear View Camera with Backup Assist Grid Lines

EXTERIOR

Easy Fuel® capless fuel filler

LED headlamps

Rear carrier with full-size spare wheel and tire

Removable roof and doors

Tow hooks (2 front, 1 rear)

INTERIOR

12V powerpoints (2)

Carpeted front floor mats

Configurable daytime running lamps

Driver and front-passenger grab handles

Locking center floor console

Manual-tilt/-telescoping steering column

Power windows with front one-touch-up/-down feature

Split-fold rear seat (recline on 4-Door)

SAFETY & SECURITY

Personal Safety System $^{\rm TM}$ for driver and front passenger includes dual-stage front airbags $^{\rm 1}$

Front-seat side airbags1

Safety Canopy® System with side-curtain airbags¹ and rollover sensor

AdvanceTrac™ with RSC® (Roll Stability Control™)

Individual Tire Pressure Monitoring System (TPMS; excludes spare)

Perimeter alarm

1. Always wear your safety belt and secure children in the rear seat.

BASE	BIG BEND™	BLACK DIAMOND™	OUTER BANKS™	BADLANDS™	WILDTRAK™	
s	S	s	s	s		MECHANICAL 2.3L EcoBoost® engine with 300 hp @ 5,700 rpm ^{2,3} and
J	J	J	J	J		325 lbft. of torque @ 3,400 rpm ^{2.3} (275 hp @ 5,700 rpm and 315 lbft. of torque @ 3,400 rpm with regular fuel)
S/0	S/0	S/0	S/0	S/0	S	2.7L EcoBoost engine (requires 10-speed automatic transmission) with 330 hp @ 5,250 rpm 2,3 and 415 lbft. of torque @ 3,100 rpm 2,3 (315 hp @ 5,500 rpm and 410 lbft. of torque @ 3,250 rpr
_						with regular fuel)
S	S	S	_	S	_	7-speed manual transmission with crawler gear ⁴
	S/0	3/0	S	S/0	S	10-speed automatic transmission⁴
Α	Α		S			3.73:1 final drive ratio ⁴
_	A	_	Α			4.27:1 final drive ratio ⁴
S	S	S		A	_	4.46:1 final drive ratio ⁴
				S	S	4.7:1 final drive ratio ⁴
	_	_	_	S	_	Front stabilizer bar disconnect
0	0	0	0	0	0	Towing capability
U	U	U	U	U	U	Engine block heater
S	s	s	s			4x4 Systems 4x4 with Part-Time Selectable Engagement (2-speed electronic shift-on-the-fly
		0	0	S	S	Advanced 4x4 with Automatic On-Demand Engagement (2-speed electromechanical transfer case) ⁴
s						Terrain Management System™ with G.O.A.T. Modes™ 5 G.O.A.T. Modes – Normal, ECO, Sport, Slippery and Sand
	S		S			6 G.O.A.T. Modes including Mud/Ruts
		S				7 G.O.A.T. Modes including Mud/Ruts and Rock Crawl
				S		7 G.O.A.T. Modes including Mud/Ruts, Rock Crawl and Baja (Sport mode not available)
					S	7 G.O.A.T. Modes including Mud/Ruts and Baja
s	S	S	S			High-Performance, Off-Road, Stability, Suspension (HOSS) System HOSS System
				S	S	HOSS System with BILSTEIN™ position-sensitive shock absorbers
S	s	s	s			Axles ⁴ M190 Dana AdvanTEK® independent front
				S	S	M210 Dana AdvanTEK independent front
S	S	S	S	S	S	M220 Dana 44 AdvanTEK solid rear
				S	S	Spicer® Performa-TraK™ electronic-locking front differential

BASE	BIG BEND	BLACK DIAMOND	OUTER BANKS	BADLANDS	WILDTRAK	S: SIANDARI O: OPTIONAL A: AVAILABLE P: PACKAGED
		s		s		Underbody Protection Full-vehicle steel bash plates
		S		S		Rock rails
A	A	A	s	A	s	Trail Tool Box Ford Trail Control™ and Trail Turn Assist (requires 10-speed automatic transmission)
Α	A	Α	A	A	S	Trail 1-Pedal Drive (requires 2.7L EcoBoost engine and 10-speed automatic transmission)
s	s	s		s		EXTERIOR Black door handles, fender flares and sideview mirror caps
			S			Body-color-painted door handles, fender flares and sideview mirror caps
					S	Black door handles and sideview mirror caps; WILDTRAK hood graphic
	S	S	S	S	S	LED fog lamps
		S		S		Powder-coated steel front and rear bumpers
	S	S	S	S	S	Privacy glass on all rear windows (hard top only)
	0		S	S	S	LED signature lighting and taillamps
	04				0	Powder-coated tube steps
						INTERIOR
S	S	S	S	S	S	6-way manual driver and front-passenger seats
0	0	S	0	S	S	Auxiliary switches with pre-run accessory wires located in overhead console
	S	S	S	S	S	Front-passenger grab handle on center floor console
	S	S	S	S	S	Leather-wrapped steering wheel and gear shift knob
		S		S		Front seat back MOLLE strap system
		S		S		Rubberized flooring with drain plugs (washout capable)
			S	S	S	Carpeted front and rear floor mats (4-Door only)
			A	A	A	10-way power driver seat, 8-way power front-passenger seat, and rear seat armrest with 2 beverage holders (4-Door only; included and only available with optional leather seating)



S: STANDARD

^{2.} Horsepower and torque ratings based on premium fuel per SAE J1349® standard. Your results may vary. 3. Horsepower and torque are independent attributes and may not be achieved simultaneously. 4. Restrictions may apply. See your dealer for details.

D.I	B /4	-	110		NI C
υı	IVI		NS	ıv	IN S

DIMENSIONS				
Exterior (mm)	2-Door Hard Top	4-Door Soft Top		
Wheelbase	2,550	2,950		
Length	4,411	4,811		
Height	1,851	1,852		
Width - Mirrors folded	1,928	1,928		
Track width (front/rear)	1,650/1,650	1,650/1,650		
Interior (mm) (front/rear) Head room	1,042/1,011	1,037/1,018		
Leg room	1,096/907	1,096/921		
Hip room	1,431/1,099	1,420/1,393		
Shoulder room	1,450/1,315	1,450/1,434		
	1,400/1,010	1,400/ 1,404		
Cargo volume behind front seats	1,480	2,196		
Cargo volume behind rear seats	635	1,008		
Fuel tank (liters)	63.9	78.7		
Capability Ratings (kg)				
Max. towing ^{1,2}	720	720		
Max. payload ^{2,3}	241	282		
Max. dynamic roof load	23	23		
Max. static roof load	93	934		
OFF-ROAD CAPABILITY				
Ground clearance (mm) Base/Sasquatch™ Package	2-Door 213/295	4-Door 211/292		
Suspension travel (total mm) Base Badlands	Front/Rear 200/215 240/261	Front/Rear 200/215 240/261		
Approach angle Base/Sasquatch Package	35.5°/43.2°	35.5°/43.2°		
Breakover angle Base/Sasquatch Package	21.1°/29.0°	20.0°/26.3°		
Departure angle Base/Sasquatch Package	29.8°/37.2°	29.7°/37.0°		
Ramp travel index with stabilizer ba Connected/disconnected Badlands only	560/700	500/620		
Maximum water-fording (mm) Sasquatch Package	851	851		

BASE	BIG BEND™	BLACK DIAMOND™	OUTER BANKSTM	BADLANDS™	WILDTRAK™		BASE	BIG BEND	BLACK DIAMOND	OUTER BANKS	BADLANDS	WILDTRAK	S : STANDARD 0 : OPTIONAL A : AVAILABLE P : PACKAGED
			Р	P	P	CONNECTIVITY & ENTERTAINMENT 12" LCD capacitive touchscreen with swipe capability				0	0	0	High Package: Mid Package content, plus: 12" LCD capacitive touchscreen with swipe capability;
S	S	S	S	S	_	AM/FM stereo with 6 speakers							360-Degree Camera; additional sound deadening; Front
S	S	S		S		SYNC® 45 with 8" LCD capacitive touchscreen with swipe							Parking Sensors; and sideview mirror LED approach lamps and spotlights
		Ĭ				capability, wireless phone connection, wireless Apple CarPlay® and Android Auto™ compatibility, and Digital Owner's Manual				0	0	0	Lux Package: High Package content, plus: 2 additional front-row smart-charging USB ports; Adaptive Cruise Control; B&O® Sound System with
S	S	S	S	S	S	Navigation System with GPS capability⁵							10 speakers including a subwoofer; Built-in Navigation
	0	0	0/F	0/1	0/р	predictive destinations, and route guidance (requires Mid							System; ^{5,6,7} Evasive Steering Assist; heated steering wheel; and wireless charging pad
				H		Package; replaces Navigation System with GPS capability)			١.				SELECT OPTIONS ⁷
				_	_	PACKAGES	0	0	-	0	-	-	Cargo area protector
				0	S	Sasquatch Package: 7 17" black-painted aluminum beadlock-capable wheels with 35" LT315/70R17 BSW	0	0	-	0	-	-	Floor liners, front and rear Roof rails with crossbars, black
					mud-terrain tires, electronic-locking front and	0	0	-	0	-	0	Slide-out tailgate (late availability)	
						rear axles, 4.7:1 final drive ratio, high-clearance suspension, BILSTEIN™ position-sensitive shock	0	0	-	0		-	Storage bags – Doors (4-Door only)
						absorbers, and black high-clearance fender flares	0	0		0	-	_	Storage bags - Front row top panels and doors
	0	0	S	0	S	Mid Package: 2-Door Intelligent Access with lock/unlock; power outlet; ambient footwell lighting; auto-dimming rearview mirror; dual-zone electronic automatic temperature control; heated front seats; illuminated visor mirrors; Remote Start System (automatic transmission only); Rear Parking Sensors; and Ford Co-Pilot360™: Pre-Collision Assist with Automatic Emergency Braking (AEB), BLIS® (Blind Spot Information System) with Cross-Traffic Alert, Lane-Keeping System, Auto High-Beam Headlamps, and Rear View Camera with Backup Assist Grid Lines	_						

HARD TOP & SOFT TOP AVAILABILITY

Carbonized Gray hard top

Standard 2-Door: All Trims

Optional 4-Door: Base/Big Bend/Black Diamond/Outer Banks/Badlands

Black soft top

Standard 4-Door: All Trims

Sound-deadening headliner (hard top only)

Included: Base/Big Bend/Outer Banks/Wildtrak

Optional: Black Diamond/Badlands with Marine Grade Vinyl interior

Dimensions and capacities shown for Base Bronco model without options. Dimensions and capacities vary by model. See your Ford Dealer for complete details.

1. When properly equipped with available towing capability. Max. towing varies based on cargo, vehicle configuration, accessories and number of passengers. 2. Towing and payload are independent attributes and may not be achieved simultaneously. 3. Max. payload varies and is based on accessories and vehicle configuration. See label on door jamb for carrying capacity of a specific vehicle. 4. Where offered, not available on 4-Door model with 315/70R17 tires. 5. Functionality varies by market. 6. Availability varies by market.

7. Restrictions may apply. See your dealer for details.



OUTFITTEDFOR THE GREAT OUTDOORS

PERSONALIZE IT.

A comprehensive collection of available Ford Accessories makes it easy to get out there and do your thing. From rooftop tents to off-road lights, kayak carriers and bike racks, there are plenty of ways to bring your adventure gear along for the ride.

accessories.ford.com





