



Tundra. Engineered for workdays and project days.

Can a truck on the road today have all the strength, capacity and features of tomorrow? The 2016 Tundra answers that question with a resounding "yes". In fact, the Tundra is built to over-deliver in every way. Brute force describes its towing and payload capacity. Refined style describes its captivating interior. And its rugged good looks are but one-way to describe the curb appeal of every Tundra. Feature for feature, and pound for pound, there's no other truck as capable at turning heads as it is at moving mountains like the 2016 Tundra.

1794 EDITION

The 2016 Tundra bears its name proudly with its unique 1794 badging and comes with exclusive features that include 20-inch chrome clad alloy wheels, leather seat surfaces with suede inserts, and a unique Sunset Bronze Mica exterior colour.

FRONT COVER/PAGE 2 4x4 CrewMax 1794 Edition shown in Sunset Bronze Mica.

set their own climate.

DISPLAY AUDIO SYSTEM⁴ WITH AVAILABLE NAVIGATION⁵ The Display Audio System⁴ with available Navigation⁵ offers a convenient and easy way to stay connected. The system features an available 7-inch touch-screen with Bluetooth^{®3} wireless music streaming, and a unique "text-to-speech" feature that converts text messages from your phone into voice messages, which play through the vehicle's speaker system.

This beast is a true beauty.

Of course you expect a full-size pickup like the Tundra to be tough and capable. But the level of comfort and class that it features may come as a very pleasant surprise. The bold exterior design will get you noticed on the job site, and around the neighbourhood. On the inside, you'll find a level of sophistication that gives the word "premium" a whole new meaning, like available leather seats with contrast stitching, soft touch materials throughout the cab, and chrome-plated accents. Not only is there plenty of head and legroom, an available 10-way power adjustable driver's seat offers thigh support for added comfort. All together, features like these make the Tundra one of the most exciting trucks on the road today.







DUAL ZONE CLIMATE CONTROL An available Dual Zone Climate Control with individual temperature settings lets the driver and passenger **1794 EDITION** As beautiful as it is on the outside, wait until you get behind the wheel of the 1794 Edition. With craftsmanship that's just as sophisticated, the interior features exclusive premium brown leather seats with contrast stitching, chrome-plated accents, user-friendly technology, and one of the largest crew cabins in the segment.

THOUGHTFUL DETAILS To accent the rugged and refined styling of Tundra, the CrewMax Platinum interior features genuine black leather seats with finely crafted, guilted stitching.


More. You'll find it everywhere.

Real beauty is in the details. And that's a good thing because we thought of every detail. A glove compartment that fits much more than just your work gloves is a welcome addition, as are rear-seat cupholders and an easy to access overhead console, the perfect place to store your sunglasses. But that's not where the detail ends. With one of the largest cabins in its segment, each and every passenger can enjoy the ride to work or the ride to your weekend getaway in total comfort.











CrewMax Limited with Grey Interior.

Tested around the world. Perfect for Canada. - 100.001

Citra .



4x4 Double Cab Long Bed with SR5 Plus Package hown in Silve<u>r</u> Sky Metallic.

We've been making trucks for 80 years. And that's just the beginning.

With a heritage that goes back eight decades, it's no wonder that Toyota trucks are the world's choice.¹¹ And with a history like that, they've done a few interesting things over the years. Toyota trucks have had more entries in the Dakar Rally than any other brand. They were the first trucks ever driven to the Magnetic North Pole. And the South Pole. With a storied racing heritage that includes 304 off-road wins, 27 manufacturers championships, and 28 off-road drivers' championships, Toyota trucks are winners wherever they travel. For decades Toyota trucks have journeyed far and wide. That's why they're perfect for Canada, from coast to coast, today and for years to come.



Toyota Land Cruiser

Capability never looked better.

Toyota has over 80 years of truck history built into the 2016 Tundra. So, what does that mean for you? It means that no matter how big the job, the tow, or the crew, you'll know that the Tundra is equipped to handle it all. In fact, the full-sized Tundra has a standard towing capacity of up to 10,500 lb. (4x2 Regular Cab 5.7 L), which means it can haul just about anything. And, all Tundras with the 5.7 L engine include an integrated, electronic trailer brake controller to help provide seamless and optimized braking control using both vehicle and trailer brakes when a trailer is attached. But it's not just about the jobs of today that we've considered. Impeccable durability and reliability means that over 90% of Toyota Pick-Ups sold in Canada over the last 20 years are still on the road today.* That means your Tundra will be ready for the work and play of today and for the tomorrows still to come.

AUTOMATIC LIMITED-SLIP DIFFERENTIAL (Auto LSD) Auto LSD uses the brakes to simulate the action of a mechanical limited-slip differential. Typically, engine torque is distributed to the rear wheels through an open differential, which sends power down the path of least resistance. That may work for turns where the outside wheel has to spin faster than the inside wheel, but not if a wheel loses traction. In that case, the differential will send all of its torque to the spinning wheel. With Auto LSD, Tundra applies brakes individually to wheels with no traction. This increases resistance at the slipping wheel, feeding power to the wheels with grip.

4WD ACTIVE TRACTION CONTROL (A-TRAC) Tundra models equipped with 4WD offer an A-TRAC system that helps improve grip in low-traction conditions – whether it be on-road, off-road, or on a split-traction surface. Activated by a switch on the dash, the A-TRAC system works in conjunction with Auto LSD to help prevent wheel spin.

> 4X4 Double Cab Long Bed with accessory towing mirrors shown in Silver Sky Metallic.

TRAILER-SWAY CONTROL (TSC) When a vehicle is towing a traile various weather, road, and steering conditions can result in dangerous trailer sway. Tundra's TSC is a system that detects trailer sway and applies brake pressure at individual wheels and controls engine torque to help stabilize the trailer. The system also illuminates the stop lamps to alert drivers to the fact that your vehicle is decelerating.

One size does not fit all.

Whether you're using it for the weekday grind, a project on the weekend, or an adventure with the family, Tundra can handle it with ease. With a choice of two torque-heavy fuel-conscious engines, you'll never have to worry about having enough power for any job. The brawny i-FORCE 5.7 L V8 engine delivers 381 hp and 401 lb.ft. of torque, which is enough muscle to cut big jobs down to size. The 4.6 L i-FORCE V8 may be compact, but it utilizes Dual Independent VVT-i and ACIS technology to produce an impressive 310 hp and 327 lb.ft. of torque. And with great power comes the need for even greater control. That's why we equipped Tundra with a 6-speed automatic transmission and an available two-piece driveshaft. So go ahead, throw any passion project and your family weekend at the Tundra. It can handle it.

TUNDRA



MASSIVE RING GEAR Massive torque loads need a massive ring gear to manage the stress of repeated heavy payloads and towing. That's why the 5.7 litre engine is equipped with a 266 mm (10.5 in.) ring gear, and the 4.6 litre engine is matched to a 241 mm (9.5 in.) ring gear.

TOW/HAUL MODE The available TOW/HAUL mode expands the use of lower gear ranges, helping prevent the transmission from awkwardly shifting or "hunting" for the right gear. Particularly useful while towing or hauling a heavy load, the system enhances acceleration, downhill engine braking, pulling power, and cruising comfort.

TRAPEZOIDAL FRAME SECTION When you think of suspension, you probably think about up-and-down movement. But our engineers also thought about lateral stability. The trapezoidal rear section of Tundra's TripleTech™ frame allows the rear leaf springs to be positioned toe-out, where the front is mounted farther out than the rear. The result: The trapezoidal rear frame section and the toe-out rear leaf springs when combined deliver superior lateral stability when cornering and especially while towing heavy loads.

INTEGRATED HITCH RECEIVER Tundra is available with a towing hitch receiver, which is integrated into the frame. The 4 and 7 pin trailer connections have been repositioned to allow for greater accessibility and convenience.

INCREASED FUEL CAPACITY (5.7 L MODELS) The 5.7 L Tundra models feature an increased fuel capacity of 144 litres, which adds up to an improved driving range.









4x4 Double Cab with TRD Off-Road Package shown in Inferno.

Tundra Cab Choices



Regular Cab Available with Long Bed.

Whether you're carrying a payload,¹⁰ towing the family trailer, or going to the next job site, a full size pickup needs to meet every challenge it encounters. Available as a 4x2 or 4x4, the Regular Cab is developed specifically with Canadian pickup drivers in mind, so that you're ready to tackle virtually any task, anytime, anywhere.



Double Cab Available with Standard or Long Beds.

Available as a 4x2 or 4X4, Tundra Double Cab boasts a spacious cabin with seating for five or six and tons of interior storage. Equipped with your choice of a 4.6 L or 5.7 L i-FORCE V8 and two bed lengths: a 6.5-foot Standard bed or 8.1-foot Long bed.



CrewMax Available with Short Bed.

CrewMax 4x4 is propelled by Toyota's 5.7 L i-FORCE V8 mated to a 6-speed Automatic Transmission. The cavernous cabin is loaded with innovative technologies, tons of storage, and ample seating for five or six crew members.



4x4 CrewMax 1794 Edition shown in Sunset Bronze Mica.
4x4 Double Cab SR shown in Alpine White.
4x4 Double Cab SR5 shown in Radiant Red.
4x4 CrewMax Limited shown in Blazing Blue Metallic.
4x4 CrewMax Platinum shown in Midnight Black Metallic.

Tundra. It's more than just muscle.

Surround yourself in safety.





Inside and out, the Tundra is one safe pickup. Active and passive safety systems work in perfect harmony to ensure that every trip you and your passengers take is a safe one. High tensile strength impact door beams minimize cabin deformation and absorb and disperse the impact energy in a collision, helping to keep you and your passengers' safe. And, the 2016 Tundra comes standard with the Star Safety System,[™] our advanced integration of safety technologies that includes Vehicle Stability Control,⁶ Traction Control, Anti-Lock Brake System, Electronic Brake-Force Distribution, Brake Assist,⁷ and Smart Stop Technology.⁸

BLIND SPOT MONITOR⁹ WITH REAR CROSS-TRAFFIC ALERT⁹ Tundra comes with an available Blind Spot Monitor (BSM)⁹ with Rear Cross-Traffic Alert (RCTA),⁹ which uses radar technology to help you identify vehicles that may not be visible when changing lanes or backing out of a parking space. When a vehicle is detected, a warning indicator illuminates on the appropriate side view mirror.

BACKUP CAMERA When reversing, the 6.1 or 7-inch touch-screen on the dash displays an image of what the camera sees behind you.

BIG BRAKES A big part of controlling a trailer is having the ability to stop it. To that end, Tundra has large front brake rotors and 4-piston brake calipers.

8 AIRBAGS¹ Tundra comes standard with 8 airbags,¹ including: dual-stage driver and front outboard passenger airbags, front seat-mounted side airbags, driver and front outboard passenger knee airbags, and roll-sensing head/side curtain airbags.

4x4 Double Cab with TRD Off-Road Package shown in Blazing Blue Metallic.

INTERIOR

L Std. Bed T Std. Bed St.Long Bed f Bleet5.7L St.Short Bed f St.Short Bed ort Bed 5.7L ort Bed 5.7L	5.4	SR : 4.61	SR:		ri 13 St	SR 5.7	Shoi	Sh Re	
	_	Std	Std.	SR5 Long Bed 5.7L	Limited Std Bed 5.7L	SR5 Short Bed 5.7L	Limited Short Bed 5.7L	Platinum Short Bed 5.7L	

ENTERTAINMENT & CONNECTIVITY

6.1" Touch Panel Display Audio, ⁴ AM/FM/CD Player, MP3 Playback	٠	•	٠	-	-	-	-	-
7" Touch Panel Display Audio,4 AM/FM/CD Player, MP3 Playback	-	-	-	٠	-	•	-	-
7" Touch Panel Display Audio ⁴ w/Navigation, ⁵ AM/FM/CD Player, MP3 Playback	_	-	_	_	•	-	•	-
7" Touch Panel Display Audio ⁴ w/Navigation, ⁵ JBL [®] AM/FM/CD Player, MP3 Playback	_	-	-	-	-	-	-	•
SiriusXM [®] Satellite Radio, Gracenote [®] Album Cover Art	-	-	-	٠	٠	•	٠	٠
USB Input Port, Auxiliary Input Jack, Bluetooth®3 Hands-Free Phone Connectivity/Wireless Audio Streaming/Phone Book Access	•	•	•	•	•	•	•	•
Text-to-Speech Capabilities, AM/FM Cache Radio	-	-	-	-	٠	-	٠	٠
Voice Recognition	٠	•	٠	٠	٠	•	٠	٠
4-Speakers	٠	-	-	-	-	-	-	-
6-Speakers	-	•	٠	-	-	-	-	-
7-Speakers	-	-	-	٠	٠	-	-	-
9-Speakers	_	-	-	-	-	•	٠	-
12-Speakers	_	-	-	-	-	-	-	٠
Steering Wheel Bluetooth®3 & Audio Controls	٠	•	٠	٠	٠	•	٠	٠
Backup Camera	٠	•	٠	٠	٠	•	٠	٠
Multi-Information Display	•	•	٠	٠	٠	•	٠	٠

COMFORT & CONVENIENCE

Air Conditioning, Cabin Air Filter	٠	•	٠	٠	-	•	-	-
Dual Zone Automatic Climate Control, Cabin Air Filter	-	-	-	-	٠	-	٠	٠
Rear Seat Heater Ducts	-	٠	٠	٠	٠	٠	٠	٠
Power Door Locks	-	٠	٠	٠	٠	٠	٠	٠
Power Windows w/Driver Side Auto-Down	-	٠	٠	٠	-	٠	-	-
Power Windows w/Driver & Front Passenger Auto Up/Down	-	-	-	-	٠	-	٠	٠
Fixed Rear Window	٠	٠	٠	-	-	-	-	-
Manual Sliding Rear Window	-	-	-	٠	-	-	-	-
Power Sliding Rear Window	-	-	-	-	٠	-	-	-
Power Vertical Sliding Rear Window	-	-	-	-	-	٠	٠	٠
Voltmeter, Water Temperature Gauge, Tachometer	٠	٠	٠	٠	٠	٠	٠	٠
Auto-Dimming Rear View Mirror w/Digital Compass, Integrated Garage Door Opener	_	-	_	-	•	-	٠	•
Dual Illuminated Vanity Mirrors	-	-	-	٠	٠	٠	٠	٠
4-Spoke Tilt Steering Wheel	٠	٠	٠	٠	-	٠	-	-
4-Spoke Tilt & Telescopic Steering Wheel	-	-	-	_	٠	-	٠	-
4-Spoke Power Tilt & Telescopic Steering Wheel w/Memory	-	-	-	-	-	-	-	٠
Vinyl Floor, All-Season Floor Mats	٠	٠	٠	-	-	-	-	-
Carpeting, Carpet Floor Mats, All-Season Floor Mats	-	-	-	٠	٠	٠	٠	٠
Cruise Control	-	٠	٠	٠	٠	٠	٠	٠
Front Console Storage Box w/Storage Tray	-	-	-	-	٠	-	٠	٠
Front Passenger Seat Back Pocket	٠	٠	٠	٠	٠	•	٠	٠
Front Cupholders	٠	-	-	-	-	-	-	-
Front & Rear Cupholders	-	•	٠	٠	•	•	•	٠
Retained Accessory Power	٠	٠	٠	٠	٠	•	٠	٠
Keyless Entry	-	-	-	٠	٠	•	٠	٠
Illuminated Entry, Accessory Power Outlets (12 V)	٠	•	٠	•	٠	•	٠	•

	Long Bei	td. Bed	td. Bed	Long B	ted 3ed 5.7l	Short B	ted t Bed 5	num t Bed 5
NTERIOR (cont'd)	SR L 5.7L	SR Std. 4.6L	SR Std. 5.7L	SR5 I 5.7L	Limited Std Bed	SR5 (5.7L	Limited Short B	Platin
Regular	Cab	D	oub	le Ca	b	Cr	ewM	ax
SEATING & TRIM								
Full Fabric Seat Material	•	•	•	•	_	•	_	_
Leather Seat Surfaces, Woodgrain Dash Trim	_	-	_	_	•	-	•	_
Premium Leather Seat Surfaces, Leather Dash Trim	_	-	_	-	-	-	-	•
Leather-Wrapped Steering Wheel	_	-	-	-	•	-	•	•
40/20/40 Split Front Bench Seat	•	•	•	•	_	•	-	_
Driver & Front Passenger Bucket Seats	_	-	_	_	•	-	•	•
Heated Driver & Front Passenger Seats	_	-	-	-	•	-	•	_
Heated & Ventilated Driver & Front Passenger Seats	_	_	_	_	_	_	_	•
Power 8-Way Driver Seat & Manual 4-Way Front Passenger Seat	_	-	_	_	•	_	•	_
Power 10-Way Driver Seat w/Lumbar Support, Variable Cushion-Length, Driver Seat Memory System & Power 4-Way Front Passenger Seat	_	-	_	_	_	_	_	•
60/40 Split Rear Bench Seat w/Fold-Up Seat Cushions	-	•	٠	٠	٠	-	-	-
60/40 Split Rear Bench Seat w/Fold-Up Seat Cushions & Centre Armrest	-	-	-	_	-	•	•	•
EXTERIOR								
8.1-Foot Cargo Bed	٠	-	-	٠	-	-	_	-
6.5-Foot Cargo Bed	-	•	٠	-	٠	-	-	-
5.5-Foot Cargo Bed	-	-	-	-	-	•	٠	•
Rear Window Privacy Glass	-	-	-	•	٠	•	٠	•
Dual Heated, Power Adjustable Folding Mirrors	•	•	٠	٠	•	٠	٠	-
Dual Heated, Power Folding Side View Mirrors w/Puddle Lamps, Integrated Signal Lamps & Memory System	-	-	-	-	-	-	-	•
Front & Rear Splash Guards	٠	•	٠	٠	٠	٠	٠	٠
Towing Hitch Receiver, 4/7-Pin Connector, Trailer Brake Controller Prewire Harness	٠	-	•	•	٠	•	•	•
Black Door Handles	٠	•	٠	٠	-	•	-	-
Black Tailgate Handles	٠	•	٠	٠	٠	•	٠	٠
Chrome Mirrors & Chrome Finished Door Handles	-	-	-	-	٠	-	٠	٠
Matte Black Grille & Surround	•	•	٠	-	-	-	-	-
Chrome Grille & Surround	-	-	-	٠	-	٠	-	-
Silver Billet Grille & Chrome Surround	-	-	-	-	٠	-	٠	-
Silver Billet Grille & Colour-Keyed Surround	-	-	-	-	-	-	-	٠
Matte Black Front Bumper Centre & Endcaps	٠	•	٠	-	-	-	-	_
Matte Black Front Bumper Centre & Chrome Endcaps	-	-	-	٠	٠	٠	٠	-
Colour-Keyed Front Bumper Centre & Endcaps	-	-	-	-	-	-	-	٠
Matte Black Rear Bumper Centre & Endcaps	٠	•	•	-	-	-	-	-
Matte Black Rear Bumper Centre & Chrome Endcaps	-	-	-	٠	-	٠	-	-
Matte Black Rear Bumper Centre & Colour-Keyed Endcaps	-	-	-	-	٠	-	•	٠
Power Tilt/Slide Moonroof w/Sunshade	-	-	-	-	-	-	٠	•

Bed Bed Bed 15.7L 15.7L

EXTERIOR (cont'd)		SR Long Bed 5.7L	SR Std. Bed 4.6L	SR Std. Bed 5.7L	SR5 Long Bed 5.7L	Limited Std Bed 5.7L	SR5 Short Bed 5.7L	Limited Short Bed 5.7L	Platinum Short Bed 5.7L
	Regular	Cab	C	oub	le Ca	ıb	Cr	ewM	ax
2-Speed Wipers, Windshield Wiper De-Icer		٠	•	٠	-	_	-	-	-
Variable Intermittent Wipers, Windshield Wiper De-Icer		-	-	-	٠	٠	•	٠	٠
Electric Rear Window Defroster		-	-	-	-	-	•	٠	٠
Automatic Headlamp System		-	-	-	-	٠	-	٠	٠
Manual Headlamp Levelling System		-	-	-	-	٠	-	٠	٠
Fog Lamps		-	-	-	-	٠	-	٠	٠
Easy Lower & Lift Tailgate, Removable Locking Tailgate		٠	•	٠	٠	٠	•	٠	•
Bed Rail System, Tie-Down Cleats (Set of 4)		-	-	-	-	٠	-	٠	٠
Spray On Bedliner		_	-	-	_	-	-	-	•

SAFETY

STAR Star Safety System [™] – includes Vehicle Stability SAFETY SYSTEM Control (VSC), ⁶ Traction Control (TRAC), Anti-lock Brake System (ABS), Electronic Brake-force Distribution (EBD), Brake Assist (BA) ⁷ & Smart Stop Technology (SST) ⁸	•	•	•	•	•	•	•	•
Dual-Stage Driver & Front Outboard Passenger Airbags (SRS) ¹	٠	•	٠	٠	٠	•	٠	٠
Front Seat-Mounted Side Airbags (SRS) ¹	٠	•	٠	٠	٠	•	٠	٠
Driver and Front Outboard Passenger Knee Airbags (SRS) ¹	٠	•	٠	٠	٠	•	٠	٠
Roll-Sensing Front Head/Side Curtain Airbags (SRS) ¹	٠	-	-	-	-	-	-	-
Roll-Sensing Front & Rear Head/Side Curtain Airbags (SRS) ¹	-	•	٠	٠	٠	•	٠	٠
All-Position Vertically Adjustable Headrests	٠	•	٠	•	٠	•	٠	٠
Child Protector Rear Door Locks	-	•	٠	٠	٠	٠	٠	٠
Anchor Tethers for Child Restraint Seats	٠	•	٠	٠	٠	•	٠	٠
Front Seatbelt Anchor Height Adjusters	٠	•	٠	٠	٠	•	٠	٠
Front Tow Hook	٠	•	٠	٠	٠	٠	٠	٠
Vehicle Anti-Theft System w/Glass Breakage Sensor	_	-	-	-	٠	-	٠	٠
Engine Immobilizer	٠	•	٠	٠	٠	•	٠	٠
Front & Rear Parking Assist Sonars	-	-	-	-	-	-	-	٠
Automatic Transmission Oil Temperature, Low Fuel, Low Washer Fluid & Door Ajar Warning Indicators	•	•	٠	•	٠	•	٠	•
Direct Tire Pressure Monitoring System	•	•	•	٠	٠	•	٠	٠
Trailer-Sway Control (TSC)	٠	-	٠	٠	•	•	•	٠
Blind Spot Monitor (BSM) ⁹	-	-	-	-	٠	-	٠	٠
Rear Cross-Traffic Alert (RCTA) ⁹	-	-	-	-	٠	-	٠	٠

AVAILABLE PACKAGES

Regular Cal Double Ca

- 0 0 - -

- 0 0 0 -

- - 0 - -

- - 0 - - - - - -

- 0 0 0 - 0 - -

REGULAR CAB SR5 PACKAGE

7" Touch Panel Display Audio,⁴ SiriusXM[®] Satellite Radio, Gracenote[®] Album Cover Art, 7-Speakers, Power Windows w/Driver Side Auto-down, Keyless Entry, Chrome Front & Rear Bumper Endcaps/Grille Surround, Variable Intermittent Wipers, SR5 Badges, Carpeting, Carpet Floor Mats, Silver Accented Instrument Panel, Chrome Vent Trim, Cruise Control, Dual Illuminated Vanity Mirrors, Foot Well Lamps, Manual Sliding Rear Window w/Privacy Glass, Power Door Locks

DOUBLE CAB SR5 PACKAGE

7" Touch Panel Display Audio,⁴ SiriusXM[®] Satellite Radio, Gracenote[®] Album Cover Art, 7-Speakers, Keyless Entry, Chrome Front & Rear Bumper Endcaps/Grille Surround, Variable Intermittent Wipers, SR5 Badges, Carpeting, Carpet Floor Mats, Silver Accented Instrument Panel, Chrome Vent Trim, Dual Illuminated Vanity Mirrors, Foot Well Lamps, Power Windows, Manual Sliding Rear Window w/Privacy Glass, Rear Seat Storage Tray

DOUBLE CAB SR5 PLUS PACKAGE

(Includes Double Cab SR5 Package, except for SR5 Long Bed) P275/65R18 Tires, 18" Aluminum Alloy Wheels w/Wheel Locks, Bed Rail System, Tie-Down Cleats, Console Mounted Gate-Type Shifter Lever, Tilt & Telescopic Steering Wheel, Front Console Box, Fog Lamps, Power 8-Way Driver Seat w/Power Lumbar Support, Driver & Front Passenger Bucket Seats

DOUBLE CAB TRD OFF-ROAD PACKAGE

(Includes Double Cab SR5 Plus Package) All-Terrain Tires, Unique 18" Alloy Wheels, Front & Rear Bilstein Shock Absorbers, Power Sliding Rear Window, TRD Decals, Manual Headlamp Levelling System, Vehicle Anti-Theft System, Front & Rear Parking Assist Sonars, Fuel-Tank Protector Plate, Bongiovi Acoustics Digital Power Station, Auto-Dimming Rear View Mirror w/Digital Compass, Integrated Garage Door Opener, Heated Front Seats

DOUBLE CAB TRD PRO PACKAGE

(Includes Double Cab TRD Off-Road Package) 18" Black Alloy Wheels, TRD Wheel Centre Cap, Black Leather Trimmed Seats w/Red Stitching, TRD Skid Plate, TRD PRO Stamped Truck Bed, TRD Performance Dual Exhaust, "TOYOTA" Grille w/Colour-Keyed Grille Surround, TRD PRO Front & Rear Bilstein Shocks w/External Remote Reservoirs, Black Front Door Engine Badges, Black 4x4 Tailgate Badge, TRD PRO Shift Knob, 7" Touch Panel Display Audio⁴ w/Navigation,⁵ TRD PRO Carpet Floor Mats, Matte Black Front Bumper Centre & Colour-Keyed Endcaps, Matte Black Rear Bumper Centre & Colour-Keyed Endcaps, Colour-Keyed Heated Power Outside Mirrors, Black Front Door "TUNDRA" Badges, Black Headlight Sport Bazels (Delete Bongiovi Acoustics Digital Power Station)

CHROME APPEARANCE PACKAGE

Chrome Door Handles/Side Mirrors/Exhaust Tip/5" Side Step Bars

• = Standard \circ = Optional - = Not Available 19

Tundra 4x4 Features (cont'd)

Regula		SR S 4.6L	S.7 S.8 Suble	SB			ੇ ਤੋਂ ਨੂੰ ewM	
	SR Long Bed	Std. Bed	Std. Bed	R5 Long Bed	Limited	SR5 Short Bed	Limited	Platinum
	5.7L	L	L	.7L	Std Bed 5.7L	5.7L	Short Bed 5.7L	Short Bed 5.7L

- | - - - - | 0 - - -

- - - - - 0 - -

- - 0

CREWMAX SR5 PLUS PACKAGE

AVAILABLE PACKAGES (cont'd)

P275/65R18 Tires, 18" Aluminum Alloy Wheels w/Wheel Locks, Bed Rail System, Tie-Down Cleats, Console Mounted Gate-Type Shifter Lever, Tilt & Telescopic Steering Wheel, Front Console Box, Fog Lamps, Power 8-Way Driver Seat w/Power Lumbar Support, Driver & Front Passenger Bucket Seats

CREWMAX TRD OFF-ROAD PACKAGE

(Includes CrewMax SR5 Plus Package) Front & Rear Bilstein Shock Absorbers, P275/65R18 All-Terrain Tires, Unique Alloy Wheels, Front & Rear Parking Assist Sonars, Power Moonroof, Auto-Dimming Rear View Mirror w/Digital Compass, Vehicle Anti-Theft System, TRD Decals, Bongiovi Acoustics Digital Power Station, Fuel-Tank Protector Plate, Manual Headlamp Levelling System, Power Sliding Rear Window, Integrated Garage Door Opener, Heated Front Seats

CREWMAX TRD PRO PACKAGE

(Includes CrewMax TRD Off-Road Package) 18" Black Alloy Wheels, TRD Wheel Centre Cap, Black Leather Trimmed Seats w/Red Stitching, TRD Skid Plate, TRD PRO Stamped Truck Bed, TRD Performance Dual Exhaust, "TOYOTA" Grille w/Colour-Keyed Grille Surround, TRD PRO Front & Rear Bilstein Shocks w/External Remote Reservoirs, Black Front Door Engine Badges, Black 4x4 Tailgate Badge, TRD PRO Shift Knob, 7" Touch Panel Display Audio⁴ w/Navigation,⁵ TRD PRO Carpet Floor Mats, Matte Black Front Bumper Centre & Colour-Keyed Endcaps, Matte Black Rear Bumper Centre & Colour-Keyed Endcaps, Colour-Keyed Heated Power Outside Mirrors, Black Front Door "TUNDRA" Badges, Black Headlight Sport Bazels (Delete Bongiovi Acoustics Digital Power Station)

1794 EDITION

Woodgrain & Leather-Wrapped Steering Wheel & Shift Knob, 20" Chrome Clad Alloy Wheels, Premium Leather Seat Surfaces w/Suede Inserts, Chrome Front Bumper Endcaps/Grille/ Grille Surround, Dark Grey Front Bumper Centre, 1794 Edition Badges, 1794 All-Season Floor Mats

Tundra 4x4 Specifications



ENGINE

MECHANICAL

ENGINE								
Туре								
4.6 Litre, i-FORCE V8, DOHC, 32-Valve, Dual Variable Valve Timing w/intelligence (Dual VVT-i), Sequential Multiport Electronic Fuel Injection	_	•	_	_	-	-	-	-
5.7 Litre, i-FORCE V8, DOHC, 32-Valve, Dual Variable Valve Timing w/intelligence (Dual VVT-i), Sequential Multiport Electronic Fuel Injection, Engine Oil Cooler	•	-	٠	•	٠	•	•	•
Compression Ratio								
10.2:1	٠	•	٠	٠	٠	•	٠	٠
Horsepower								
310 hp @ 5600 rpm	-	•	-	-	-	-	-	-
381 hp @ 5600 rpm	٠	-	٠	٠	٠	•	٠	٠
Torque								
327 lb.ft. @ 3400 rpm	-	•	-	-	-	-	-	-
401 lb.ft. @ 3600 rpm	٠	-	٠	٠	٠	•	٠	•
DRIVETRAIN								
Drive Configuration								
One-Touch 4WD w/Electronically Controlled Transfer Case, Automatic Limited Slip Differential, Active Traction Control (A-TRAC)	•	•	٠	•	٠	•	•	•
Transmission								
6-Speed, Automatic, Electronically Controlled Transmission w/intelligence (ECT-i), Sequential Shift Mode & Uphill/Downhill Shift Logic	•	•	•	•	•	•	•	•
Transmission Cooler, Automatic Transmission Fluid Warmer	•	-	٠	٠	٠	•	٠	٠
Column Shifter	•	•	•	•	-	•	_	-
Console Mounted Gate-Type Shifter	-	0	0	0	٠	0	٠	٠
TOW/HAUL Mode	٠	-	٠	٠	٠	•	٠	•
CHASSIS Suspension Front: Independent Coil Spring High-Mounted, Double-Wishbone w/Stabilizer Bar & Gas-Filled Shock Absorbers	•	•	•	•	•	•	•	•
Rear: Live Axle w/Multi-Leaf Spring Suspension & Staggered Outboard-Mounted Gas-Filled Shock Absorbers	•	•	•	•	•	•	•	•
Bilstein Shock Absorbers	-	-	0	-	-	0	-	_
Front: Independent TRD Coil Spring High-Mounted, Double-Wishbone Front Suspension for a 2° Lift w/Stabilizer Bar & TRD Bilstein Shock Absorbers w/Remote Reservoirs	_	-	0	_	_	0	_	_
Rear: Live Axle w/Trapezoidal Multi-Leaf Rear Suspension w/Staggered Outboard-Mounted TRD Bilstein Shock Absorbers w/Remote Reservoirs	_	-	0	-	_	0	_	_
Brakes								
Power-Assisted, 4-Wheel Ventilated Discs	٠	•	•	٠	٠	•	٠	•
Steering Rack & Pinion w/Variable Power Assist	•		•	•	•		•	•
		1				1		

MECHANICAL (cont	'd)	SR Lo 5.7L	SR SI 4.6L	SR SI 5.7L	SR5 5.7L	Limit Std E	SR5 : 5.7L	Limit Shor Plati Shor	WEIGHT & CAPACIT	TIES	SR Lo	SR SI 4.6L	5.7L	5.7L	Std E SR5	5.7L Limit Shor	Plati
	Regular C	ab	q	oub	le Ca	ıb	Cr	ewMax			Regular Cab	Do	ouble	e Cab	9	CrewMa	ax
Wheels & Tires									Curb Weight	kg (lb)							
18" Styled Steel Whee	ls	•	•	٠	٠	-	٠			2360 (5203)	•	-	-		- -		-
18" Aluminum Alloy W	/heels, Wheel Locks	-	0	0	0	-	0			2450 (5401)	-	٠	-				-
18" Off-Road Aluminu	um Alloy Wheels, Wheel Locks	-	-	0	-	-	0			2480 (5467)	-	-	•	- •	, –		-
18" Black Alloy Wheel	S	-	-	0	-	-	0			2540 (5600)	_	_	-	• -			_
20" 5-Spoke Aluminu	m Alloy Wheels, Wheel Locks	-	-	-	-	٠	-	• •		2555 (5633)	-	-	-		. () –	-
20" 5-Spoke Chrome	Clad Alloy Wheels	-	-	-	-	-	-	- 0		2570 (5666)	-	-	-			. •	-
P255/70R18 All-Seasc	on Tires, P255/70R18 Spare Tire	•	•	٠	٠	-	٠			2575 (5677)	-	-	-				•
P275/65R18 All-Seaso	n Tires, P255/70R18 Spare Tire w/Steel Wheel	-	0	0	0	-	0		Seating Capacity	3	•	-	-				-
P275/65R18 All-Terrai	n Tires, P255/70R18 Spare Tire w/Steel Wheel	-	-	0	-	-	0			5	-	0	0	•) •	•
P275/55R20 All-Seasc	on Tires, P255/70R18 Spare Tire w/Steel Wheel	-	-	-	-	٠	-	• •		6	-	٠	•	• -) _	-
									Payload ¹⁰	kg (lb)							
DIMENSIONS	mm (in.)		1							775 (1710)	•	-	-				-
Length	5815 (228.9)	•	•	٠	_	•	٠	• •		595 (1315)	-	•	-				-
	6295 (247.8)	-	-	-	٠	-	-			585 (1300)	-	-	•				-
Width	2030 (79.9)	•	٠	٠	٠	•	٠	• •		580 (1280)	-	-	-	• -			-
Height (Unloaded)	1940 (76.4)	-	•	٠	-	-	-			585 (1295)	-	-	-	- •) –		-
	1935 (76.2)	•	-	-	٠	٠	-			560 (1240)	-	-	-		. () –	-
	1930 (76.0)	-	-	-	-	-	٠	• •		530 (1175)	_	-	-			. •	-
Cargo Bed Length	2000 (78.7)	-	•	٠	-	٠	-			535 (1180)	_	_	_				•
	2480 (97.6)	•	-	-	٠	-	-		Fuel Capacity	litres (imperial gallon)							
	1695 (66.7)	-	-	-	-	-	٠	• •		144 (31.7)	•	-	•	• •	, (•	•
Cargo Bed Width	1270 (50.0) Between Wheel Wells	•	•	٠	٠	٠	٠	• •		100 (22.0)	_	•	-				-
Cargo Bed Depth	564 (22.2)	•	•	٠	٠	•	٠	• •	Towing Capacity	kg (lb)							
Wheelbase	3700 (145.7)	•	•	٠	-	٠	٠	• •		4625 (10196)	•	-	-		- -		-
	4180 (164.6)	-	-	-	٠	-	-			2945 (6493)	_	•	-				-
Track	Front: 1725 (67.9)	•	٠	٠	٠	•	•	• •		4490 (9899)	_	-	•	- •	·		-
	Rear: 1725 (67.9)	•	•	٠	٠	٠	٠	• •		4445 (9800)		_	-	• -	- (• -	-
Headroom	Front: 1009 (39.7)	•	•	•	•	•	•	• -		4345 (9579)	_	_	-			•	-
	Front: 972 (38.2)	-	-	-	-	-	-	- •		4305 (9490)	_	_	-		·		•

DIMENSIONS	mm (in.)										775 (1710)		٠	-	-	-	-	-	-	-
Length	5815 (228.9)	•	•	٠	_	٠	•	•	•		595 (1315)		_	•	-	-	-	-	_	-
	6295 (247.8)	_	-	-	•	-	-	_	_		585 (1300)		-	-	٠	-	-	-	-	-
Width	2030 (79.9)	٠	•	٠	٠	٠	•	•	•		580 (1280)		-	-	-	٠	-	-	-	-
Height (Unloaded)	1940 (76.4)	-	•	٠	_	_	-	-	-		585 (1295)		-	-	-	-	•	-	-	-
	1935 (76.2)	٠	-	_	٠	٠	-	-	_		560 (1240)		_	-	-	_	-	٠	_	-
	1930 (76.0)	-	-	_	_	_	•	•	•		530 (1175)		_	-	-	_	-	-	٠	-
Cargo Bed Length	2000 (78.7)	-	•	٠	-	٠	-	-	-		535 (1180)		_	-	-	_	-	-	_	•
	2480 (97.6)	٠	-	-	٠	-	-	-	-	Fuel Capacity	litres (imperi	al gallon)								
	1695 (66.7)	_	-	-	-	-	•	•	•		144 (31.7)		٠	-	٠	٠	•	٠	٠	•
Cargo Bed Width	1270 (50.0) Between Wheel Wells	٠	•	٠	٠	٠	•	•	•		100 (22.0)		-	•	-	-	-	-	-	-
Cargo Bed Depth	564 (22.2)	٠	•	٠	٠	٠	•	•	•	Towing Capacity	kg (lb)									
Wheelbase	3700 (145.7)	٠	•	٠	-	٠	•	٠	•		4625 (10196))	٠	-	-	_	-	-	-	-
	4180 (164.6)	_	-	-	٠	-	-	_	_		2945 (6493)		-	•	-	-	-	-	-	-
Track	Front: 1725 (67.9)	٠	•	٠	٠	٠	•	•	•		4490 (9899)		-	-	٠	-	•	-	-	-
	Rear: 1725 (67.9)	٠	•	٠	٠	٠	•	٠	•		4445 (9800)		-	-	-	٠	-	٠	-	-
Headroom	Front: 1009 (39.7)	٠	•	•	٠	٠	•	•	-		4345 (9579)		-	-	-	-	-	-	٠	-
	Front: 972 (38.2)	-	-	-	-	-	-	-	•		4305 (9490)		-	-	-	_	-	-	-	•
	Rear: 989 (38.9)	-	•	٠	٠	٠	•	٠	•											
Legroom	Front: 1079 (42.5)	٠	•	٠	٠	٠	•	٠	•	FUEL CONSUMPTION										
	Rear: 882 (34.7)	-	•	٠	٠	٠	-	-	-	City/Highway/Combined	L/100 km	mpg (imperial gallon)								
	Rear: 1075 (42.3)	-	-	-	-	-	•	٠	•		16.9/12.9/15.	1 17/22/19	-	•	-	-	-	-	-	-
Shoulder Room	Front: 1694 (66.7)	٠	-	-	-	-	-	-			18.2/14.1/16.	3 16/20/17	٠	-	٠	٠	•	٠	٠	•
	Front: 1670 (65.7)	-	•	٠	٠	٠	•	٠	•											
	Rear: 1664 (65.5)	-	•	٠	٠	٠	•	•	•											
Turning Circle	m (ft.)																			
	13.4 (44.0)	٠	•	٠	-	٠	•	•	•											
	14.9 (49.0)	-	-	-	٠	-	-	-												
Ground Clearance	270 (10.6)	٠	•	•	•	-	•	-	_											
	265 (10.4)	-	-	-	-	•	-	•	•											
Approach Angle (degrees)	27	•	-	-	-	-	-	-												
	26	-	•	•	٠	•	•	•	•											
Departure Angle (degrees)	17	٠	-	٠	•	-	•	-	_											
	22	-	•	-	-	-	-	-	_											
	16	_	1				_		-											

Tundra 4x2 Features

INTERIOR

ENTERTAINMENT & CONNECTIVITY

6.1" Touch Panel Display Audio, ⁴ AM/FM/CD Player, MP3 Playback	٠
7" Touch Panel Display Audio,4 AM/FM/CD Player, MP3 Playback	-
SiriusXM® Satellite Radio, Gracenote® Album Cover Art	-
USB Input Port, Auxiliary Input Jack, Bluetooth ^{®3} Hands-Free Phone Connectivity/Wireless Audio Streaming/Phone Book Access	•
Voice Recognition	٠
4-Speakers	٠
7-Speakers	-
Steering Wheel Bluetooth®3 & Audio Controls	٠
Multi-Information Display	•
Backup Camera	٠

COMFORT & CONVENIENCE

Air Conditioning, Cabin Air Filter	•	٠
Rear Seat Heater Ducts	-	•
Power Door Locks	-	٠
Power Windows w/Driver Side Auto-Down	-	٠
Sliding Sun Visors	•	٠
Voltmeter, Water Temperature Gauge, Tachometer, Outside Temperature Gauge, Oil Pressure Gauge	•	•
Trip Computer	•	٠
Dual Illuminated Vanity Mirrors	-	٠
4-Spoke Tilt Steering Wheel	•	٠
Vinyl Floor, All-Season Floor Mats	•	-
Carpeting, Carpet Floor Mats, All-Season Floor Mats	-	٠
Digital Clock	•	٠
Cruise Control	-	٠
Front Cupholders	•	-
Front & Rear Cupholders	-	٠
Retained Accessory Power	•	•
Accessory Power Outlet (12 V)	•	•
Illuminated Entry	•	•
Keyless Entry	-	٠

Full Fabric Seat Material	•	•
40/20/40 Split Front Bench Seat	•	•
Front Passenger Seat Back Pocket	-	•
60/40 Split Rear Bench Seat w/Fold-Up Seat Cushions	-	•

EXTERIOR SR5 4.61 Double Cal

R.

ular Cab

٠

٠

•

٠

•

٠

• •

6.5-Foot Cargo Bed	-	•
8-Foot Cargo Bed	•	-
Rear Window Privacy Glass	-	٠
Fixed Rear Window	•	-
Sliding Rear Window	-	٠
High Solar Energy Absorbing Window Glass	•	٠
Black, Dual Heated, Power Adjustable Foldable Mirrors	•	٠
Front & Rear Splash Guards	•	•
Towing Hitch Receiver, 4/7-Pin Connector, Trailer Brake Controller Prewire Harness	•	-
Black Door & Tailgate Handles	•	•
Matte Black Grille & Surround	•	-
Chrome Grille & Surround	-	•
Matte Black Front Bumper Centre & Endcaps	•	-
Matte Black Front Bumper Centre & Chrome Endcaps	-	•
Matte Black Rear Bumper Centre & Endcaps	•	-
Matte Black Rear Bumper Centre & Chrome Endcaps	-	•
2-Speed Wipers, Windshield Wiper De-Icer	٠	-
Variable Intermittent Wipers, Windshield Wiper De-Icer	-	٠
Easy Lower & Lift Tailgate	•	•
Removable Locking Tailgate	٠	٠

SAFETY

ouble Cab

Star Safety System™ – includes Vehicle Stability Control (VSC),6SAFETY SYSTEMTraction Control (TRAC), Anti-lock Brake System (ABS), ElectronicBrake-force Distribution (EBD), Brake Assist (BA)? & Smart Stop Technology (SST)8	•
Dual-Stage Driver & Front Passenger Airbags (SRS) ¹	•
Front Seat-Mounted Side Airbags (SRS) ¹	•
Front Knee Airbags (SRS) ¹	•
Roll-Sensing Front Head/Side Curtain Airbags (SRS) ¹	-
Roll-Sensing Front & Rear Head/Side Curtain Airbags (SRS) ¹ –	•
All-Position Vertically Adjustable Headrests	•
Child Protector Rear Door Locks –	•
Anchor Tethers for Child Restraint Seats	•
All-Position 3-Point Lap & Shoulder Belts	•
Front Seatbelt Anchor Height Adjusters	•
Engine Immobilizer	•
Automatic Transmission Oil Temperature, Low Fuel, Low Washer Fluid & Door Ajar Warning Indicators	•
Direct Tire Pressure Monitoring System	•
Trailer-Sway Control (TSC)	-

AVAILABLE PACKAGES

REGULAR CAB SR5 PACKAGE

Wipers, Carpeting, Carpet Floor Mats, SR5 Badges, Dual Illuminated Vanity Mirrors, Foot Well Lamps, Chrome Vent Trim

DOUBLE CAB SR5 PLUS PACKAGE - 0 P275/65R18 Tires, 18" Aluminum Alloy Wheels w/Wheel Locks, Front Bucket Seats, Power 8-Way Driver Seat w/Power Lumbar Support, Console Mounted Gate-Type Shifter Lever, Tilt & Telescopic Steering Wheel, Front Console Box, Storage Under Rear Seat, Fog Lamps, Bed Rail System, Tie-Down Cleats

CHROME APPEARANCE PACKAGE

Chrome Door Handles/Side Mirrors/Exhaust Tip/5" Side Step Bars



SR 1 5.71 5.85 4.61

0 –

- 0

MECHANICAL

ular Cab Double Cab ENGINE

Туре

7" Touch Panel Display Audio,⁴ AM/FM/CD Player, MP3 Playback, SiriusXM[®] Satellite Radio, Gracenote® Album Cover Art, 7-Speakers, Cruise Control, Power Door Locks & Windows, Silver Accented Instrument Panel Centre Cluster, Keyless Entry, Sliding Rear Window, Chrome Front & Rear Bumper Endcaps, Chrome Grille Surround, Variable Intermittent

SR Long Bed 5.7L	SR5 Std. Bed 4.6L	
ular Cab	Doub	le Cab

Туре		
4.6 Litre, i-FORCE V8, DOHC, 32-Valve, Dual Variable Valve Timing w/Intelligence (Dual VVT-i), Sequential Multiport Electronic Fuel Injection	-	•
5.7 Litre, i-FORCE V8, DOHC, 32-Valve, Dual Variable Valve Timing w/Intelligence (Dual VVT-i), Sequential Multiport Electronic Fuel Injection, Engine Oil Cooler	•	-
Compression Ratio		
10.2:1	٠	•
Horsepower		
310 hp @ 5600 rpm	-	•
381 hp @ 5600 rpm	٠	-
Torque		
327 lb.ft. @ 3400 rpm	-	•
401 lb.ft. @ 3600 rpm	•	-

DRIVETRAIN

Drive Configuration

Transmission		
6-Speed, Automatic, Electronically Controlled Transmission w/intelligence (ECT-i), Sequential Shift Mode & Uphill/Downhill Shift Logic	•	•
Automatic Transmission Fluid Cooler, Automatic Transmission Fluid Warmer	•	-
Column Shifter	•	•
Console Mounted Gate-Type Shifter	-	0
TOW/HAUL Mode	•	-

CHASSIS

Suspension

Front: Independent Coil Springs, High-Mounted, Double-Wishbone w/Stabilizer Bar & Gas-Filled Shock Absorbers	•
Rear: Live Axle w/Multi-Leaf Spring Suspension & Staggered Outboard-Mounted Gas-Filled Shock Absorbers	•
Brakes	
Power-Assisted, 4-Wheel Ventilated Discs	• •
Steering	
Rack & Pinion w/Variable Power Assist	•
Wheels & Tires	
18" Styled Steel Wheels	•
18" Aluminum Alloy Wheels, Wheel Locks	- 0
P255/70R18 All-Season Tires	• •
P275/65R18 All-Season Tires, P255/70R18 Spare w/Steel Wheel	- (

Tundra 4x2 Specifications (cont'd)

	cifications (cont'd)	SR Long Bed	Std. Bed
DIMENSIONS	mm (in.)	SR Lor 5.7L	SR5 St 4.6L
		Regular Cab	Double
Length	5815 (228.9)	•	•
Width	2030 (79.9)	•	•
Height (Unloaded)	1930 (76.0)	-	•
	1925 (75.8)	•	-
Cargo Bed Length	2000 (78.7)	-	•
	2480 (97.6)	•	-
Cargo Bed Width	1270 (50.0) Between Wheel Wells	•	•
Cargo Bed Depth	564 (22.2)	•	•
Wheelbase	3700 (145.7)	•	•
Track	Front: 1725 (67.9)	•	•
	Rear: 1725 (67.9)	•	•
Headroom	Front: 1009 (39.7)	•	•
	Rear: 982 (38.7)	-	•
Legroom	Front: 1079 (42.5)	•	•
	Rear: 882 (34.7)	-	•
Shoulder Room	Front: 1694 (66.7)	•	-
	Front: 1670 (65.7)	-	•
	Rear: 1664 (65.5)	-	•
Turning Circle	m (ft.)		
	13.4 (44.0)	•	•
Ground Clearance	265 (10.4)	•	•
Approach Angle (degrees)	26	•	•
Departure Angle (degrees)	16	•	-
	21	_	•

WEIGHT & CAPACI	TIES	SR Long Bed	SR5 Std. Bed 4.6L
		Regular Cab	
Curb Weight	kg (lb)		
	2230 (4916)	•	_
	2310 (5093)	-	•
Seating Capacity	3	•	_
	5	-	0
	6	-	٠
Payload ¹⁰	kg (lb)		
	800 (1770)	•	-
	635 (1405)	-	•
Fuel Capacity	litres (imperial gallon)		
	144 (31.6)	•	-
	100 (22.0)	-	•
Towing Capacity	kg (lb)		
	4760 (10500)	•	-
	3080 (6800)	-	•

FUEL CONSUMPTION RATING²

City/Highway/Combined *L/100 km mpg (imperial gallon)*

15.9/12.3/14.3 18/23/20	-	٠
17.3/13.0/15.4 16/22/18	•	-

Genuine Accessories

Personalize your Tundra to enhance both its appearance and performance. Many of Toyota's Genuine Accessories can be residualized or advanced through Toyota Financial Services when purchased at the same time as your new vehicle, and yes, they are all backed by a Toyota Warranty. For a complete list of vehicle-specific accessories, visit accessories.toyota.ca or your local Dealer.

INTERIOR

Bongiovi Acoustics DPS Door Sill Protectors



Exhaust Tip



TRD 17" Forged Off-Road Wheel



Running Boards

EXTERIOR

Exhaust Tip Hood Deflector Paint Protection Film Plug-In Block Heater Running Boards Security System Side Step Bars 4" Oval Side Step Bars 5" Chrome Spare Tire Lock Towing Accessories Towing Mirrors

BED ACCESSORIES

Bed Cleat Bed Divider Bed Extender Bed Liner Bed Mat Bed Rail w/Cleats Hard Tri-Fold Tonneau Cover Rear Bumper Step Tailgate Protector

TRD ACCESSORIES

TRD 17" Forged Off-Road Wheel TRD Dual Exhaust TRD Forged Aluminum Oil Cap TRD Oil Filter TRD Rear Sway Bar



Towing Mirrors



Hard Tri-Fold Tonneau Cover



Hood Deflector



Bed Extender




Door Sill Protectors




Side Step Bars 4" Oval



Bed Divider



Side Step Bars 5" Chrome



Bed Liner



Please see your Toyota Dealer for details.

Interior Colour Options

	4X2 REGULAR CAB SR 5.7L	4X2 DOUBLE CAB SR5 4.6L	4X4 REGULAR CAB SR 5.7L	4X4 DOUBLE CAB SR 4.6L	4X4 DOUBLE CAB SR 5.7L	4X4 DOUBLE CAB SR5 Long Bed 5.7L	4X4 DOUBLE CAB Limited 5.7L	4X4 CREWMAX SR5 5.7L	4X4 CREWMAX Limited 5.7L	4X4 CREWMAX Platinum 5.7L
ALPINE WHITE	GREY or BLACK Fabric	BLACK Fabric	GREY or BLACK Fabric	GREY or BLACK Fabric	GREY Fabric or BLACK Fabric or BLACK Leather [#]	BLACK Fabric	GREY or BLACK Leather	BLACK Fabric or BLACK Leather [#]	GREY or BLACK Leather	BLACK or BROWN [†] Leather
SILVER SKY METALLIC	GREY or BLACK Fabric	BLACK Fabric	GREY or BLACK Fabric	GREY or BLACK Fabric	GREY or BLACK Fabric	BLACK Fabric	BLACK Leather	BLACK Fabric	BLACK Leather	BLACK or BROWN [†] Leather
MAGNETIC GREY METALLIC	GREY or BLACK Fabric	BLACK Fabric	GREY or BLACK Fabric	GREY or BLACK Fabric	GREY Fabric or BLACK Fabric or BLACK Leather [#]	BLACK Fabric	GREY or BLACK Leather	BLACK Fabric or BLACK Leather ^{tt}	GREY or BLACK Leather	BLACK or BROWN [†] Leather
BLACK	GREY or BLACK Fabric	BLACK Fabric	GREY or BLACK Fabric	GREY or BLACK Fabric	GREY or BLACK Fabric	BLACK Fabric	-	BLACK Fabric	_	-
MIDNIGHT BLACK METALLIC	-	-	-	_	_	-	GREY or BLACK Leather	-	GREY or BLACK Leather	BLACK or BROWN [†] Leather
RADIANT RED	GREY or BLACK Fabric	BLACK Fabric	GREY or BLACK Fabric	GREY or BLACK Fabric	GREY or BLACK Fabric	BLACK Fabric	-	BLACK Fabric	_	-
BARCELONA RED METALLIC	-	-	-	_	_	-	BLACK Leather	-	BLACK Leather	BLACK or BROWN [†] Leather
SUNSET BRONZE MICA	-	-	-	_	_	_	_	-	-	BROWN [†] Leather
QUICKSAND	-	-	-	_	BLACK Leather ^{tt}	-	_	BLACK Leather ^{tt}	_	-
INFERNO	-	-	-	_	BLACK Fabric	-	_	BLACK Fabric	-	-
BLAZING BLUE METALLIC	GREY or BLACK Fabric	BLACK Fabric	GREY or BLACK Fabric	GREY or BLACK Fabric	GREY or BLACK Fabric	BLACK Fabric	BLACK Leather	BLACK Fabric	BLACK Leather	BLACK Leather

Availability of interior colour and material dependent upon choice of optional package. Please see your Dealer for details. 'Brown Leather is exclusive to the 1794 Edition only. "Black leather w/red stitching is exclusive to TRD Pro Packages only.

COMPREHENSIVE COVERAGE 3 years or 60,000 km.

This warranty includes 24 hour Roadside Assistance and other benefits, as well as coverage of repairs on any part of the vehicle that is defective in material or workmanship under normal use and maintenance. Different warranties apply to original tires.

POWERTRAIN COMPONENTS 5 years or 100,000 km.

This warranty covers repairs to powertrain components that are defective in material or workmanship under normal use and maintenance.

MAJOR EMISSION CONTROL COMPONENTS 8 years or 130,000 km.

This warranty covers repairs to maintenance.

CORROSION PERFORATION 5 years/unlimited distance.

This warranty covers any shee or workmanship.

Disclaimers

(1) All Toyota vehicles shown in this brochure have Supplemental Restraint Systems (SRS). For important safety information about the Supplemental Restraint System in a particular vehicle, please see the Owner's Manual or contact your local Toyota Dealer. (2) Fuel efficiency estimates were determined using approved Government of Canada Test Methods. Actual fuel consumption will vary based on driving habits and other factors. (3) Do not use of vehicle control. Always drive safely, obey traffic laws and focus on the road and traffic conditions while driving. (5) Availability and accuracy of the information provided by the navigation system is dependent upon many factors. Use common sense when relying on information provided. Services and programming subject to change. Services not available in every city or roadway; updates may be available at an additional cost from your Dealer. Please see your Navigation System Owner's Manual and your Toyota Dealer for further details. (6) Vehicle Stability Control (VSC) is an electronic system designed to help the driver maintain vehicle control. Under adverse conditions. It is not a substitute for safe driving practices. Factors including speed, road conditions. (8) Smart Stop Technology operates only in the event of certain simultaneous brake and gas pedal applications. When engaged, the system will reduce engine power to help the brakes bring the vehicle to a stop. Factors including speed, road conditions, and driver input can all impact stopping distance. Smart Stop Technology is not a substitute for safe and attentive driving and does not guarantee instant stopping. (9) Do not rely exclusively on the Blind Spot Monitor System and Rear Cross-Traffic Alert System. They are not collision-avoidance systems or substitute for safe and attentive driving and does not guarantee instant stopping. (1) Payload = Pasengers, Equipment, Luggage and Cargo. (11) Based on global cumulative production and /or sales figures as of CY2014. (12) *Aeroplan and the Aeroplan logo are registered tra


Details on the above features can be found in the Owner's Manual or contact your local Toyota Dealer

Toyota Canada Inc. Every effort has been made to ensure the specifications and equipment shown are accurate based on information available at time of printing. In some cases, certain changes in production capacity, standard equipment, options or product delays may occur which would not be reflected in this brochure. Toyota Canada Inc. reserves the right to make these changes without notice or obligation. The Toyota website **toyota.ca** – or your Toyota Dealer is your best source for up-to-date information.

This warranty covers repairs to specified major emission components that are defective in material or workmanship under normal use and

This warranty covers any sheet metal found, under normal use, to have developed a perforation from corrosion due to defects in material





You can rely on every Toyota to get you wherever you need to go today. And with our commitment to safety, reliability, and value, we'll be on the road with you for many years to come.





You can earn Aeroplan^{®12} Miles when you purchase, test drive, or service your vehicle at a Toyota Dealership.

